

# FDZ-DATENREPORT

Documentation of labour market data

03 2022 EN Establishment History Panel 1975-2020

Andreas Ganzer, Alexandra Schmucker, Jens Stegmaier, Heiko Stüber



# Establishment History Panel 1975–2020

Andreas Ganzer, Alexandra Schmucker, Jens Stegmaier, Heiko Stüber
(Institute for Employment Research (IAB))

Die FDZ-Datenreporte beschreiben die Daten des FDZ im Detail. Diese Reihe hat somit eine doppelte Funktion: zum einen stellen Nutzerinnen und Nutzer fest, ob die angebotenen Daten für das Forschungsvorhaben geeignet sind, zum anderen dienen sie zur Vorbereitung der Auswertungen.

FDZ-Datenreporte (FDZ data reports) describe FDZ data in detail. As a result, this series of reports has a dual function: on the one hand, those using the reports can ascertain whether the data offered is suitable for their research task; on the other, the data can be used to prepare evaluations.

# Contents

1	Introduction and outline					
	1.1	Introduction	6			
	1.2	Data access and use	6			
		1.2.1 Data access	6			
		1.2.2 Data use	7			
	1.3	Differences compared with the predecessor version	8			
		1.3.1 Data basis				
		1.3.2 Data Report	9			
	1.4	Outline	10			
	1.5	Volume structure	11			
2	Data	sources	12			
	2.1	Employee History (BeH)	12			
	2.2	Establishment and establishment number	12			
3	Data	preparation	14			
	3.1	Corrections and validation procedures performed on data on individuals	14			
		3.1.1 Selection of the notifications in the BeH				
		3.1.2 Strike corrections	14			
		3.1.3 Validation of the information on earnings	15			
		3.1.4 Validation of the data on education and vocational training				
		3.1.5 Validation of the occupation data				
		3.1.6 Validation of the information on full-time and part-time employment				
		3.1.7 Correction of misclassifications in the municipality of Lahn				
	3.2	Generating the core dataset	18			
	3.3	Generating the time-consistent classifications of economic activities	18			
	3.4	Generating the extension file – worker flows	19			
	3.5	Generating the extension file – entry and exit	20			
		3.5.1 Generation and content	20			
		3.5.2 Differences to the characteristics "grd_dat" and "lzt_dat"	23			
	3.6	Generating the extension file – bankruptcies	23			
		3.6.1 Data sources	24			
		3.6.2 Merge with BHP	25			
	3.7	Sampling procedure	26			
	3.8	Labelling missing values	26			
	3.9	Use of German and English labels	26			
	3.10	Calculation of missing variables	26			

4	Data	Data quality					
	4.1	Eastern Germany	28				
	4.2	Marginal part-time workers	28				
	4.3	Under-recording of notifications in the latest available data	28				
	4.4	Data on earnings	28				
	4.5	Part-time employees					
	4.6	Change of the occupation code in 2011					
		4.6.1 Effects of the changeover.					
		4.6.2 Missing values in 2011	31				
5	Desc	ription of the variables and characteristics	36				
	5.1	Core dataset	36				
		5.1.1 Establishment characteristics	36				
		5.1.2 General employment structure	42				
		5.1.3 Structure of employees by educational and vocational qualifications	45				
		5.1.4 Employee age structure	48				
		5.1.5 Research and development activities	56				
		5.1.6 No. atypical workers					
		5.1.7 Structure of employees by nationality	57				
		5.1.8 Structure of employees by Blossfeld occupational group	58				
		5.1.9 Structure of employees by level of requirement					
		5.1.10 Wage structure of full-time employees	64				
	5.2	Extension file – Worker flows	71				
		5.2.1 Establishment variables	71				
		5.2.2 Inflows general	72				
		5.2.3 Inflows of employees by Blossfeld occupational group	77				
		5.2.4 Inflows by age class	82				
		5.2.5 Outflows, general					
		5.2.6 Outflows of employees by Blossfeld occupational group	91				
		5.2.7 Outflows by age class					
		5.2.8 Job tenure	100				
	5.3	Extension file – entry and exit	101				
		5.3.1 Establishment variables	101				
		5.3.2 Entry	102				
		5.3.3 Exit	104				
	5.4	Time-consistent industry codes	106				
		5.4.1 Establishment variables					
		5.4.2 Generated variables	107				
	5.5	Extension file – bankruptcies	109				
		5.5.1 Establishment variables	109				
		5.5.2 Bankruptcies	109				

6	References							
7	Table of acronyms							
8	Appendix1							
	8.1	Imputation of information on earnings above the upper earnings limit116						
	8.2	Person groups in the BeH						
	8.3	Frequency tables and labels						
Li	st c	of figures						
_		Share of missing values in the occupation code in 2011 by district (all affected variables)38 Share of missing values in the occupation code in 2011 by district (only new variables)34						
List of tables								
Tab	le 1: C	Outline 10						
Tab	le 2: V	olume structure11						
	Table 3: Classifying entering and exiting establishments							
Table 4: Missing values								
	Table 5: Contents of the new and the old occupation codes							
		hare of missing values in the occupation code in 2011 by sector						
		hare of missing values in the occupation code in 2011 by establishment size35						
Tab	Table 8: Person group codes in the BeH117							

# Zusammenfassung

Das Betriebs-Historik-Panel (BHP) setzt sich aus Querschnittsdatensätzen ab dem Jahr 1975 für Westdeutschland und ab 1992 für Ostdeutschland zusammen. Jeder Querschnitt umfasst alle Betriebe des gesamtdeutschen Raumes, die zur Jahresmitte (Stichtag: 30.6.) in der Beschäftigten-Historik (BeH) erfasst sind. Von 1975 bis 1998 sind das alle Betriebe mit mindestens einem sozialversicherungspflichtig Beschäftigten. Ab 1999 zählen zu diesen Betrieben auch solche, die zwar keine sozialversicherungspflichtigen aber zumindest einen geringfügigen Beschäftigten aufweisen. Die einzelnen Querschnittsdatensätze können zu einem Panel verbunden werden. Dieser Datenreport beschreibt das Betriebs-Historik-Panel (BHP) 1975–2020.

### **Abstract**

The Establishment History Panel (BHP) is composed of cross sectional datasets since 1975 for West Germany and 1992 for East Germany. Every cross section contains all the establishments in Germany which are covered by the IAB Employment History (BeH) on June 30th. These are all establishments with at least one employee liable to social security on the reference date. Establishments with no employee liable to social security but with at least one marginal part-time employee are included since 1999. The cross sections can be combined to form a panel. This data report describes the Establishment History Panel (BHP) 1975–2020.

# Keywords

German administrative micro data, labour market data, establishment data, manual

# Acknowledgements

We would like to thank our colleagues in the Research Data Centre (FDZ) as well as those in the Data and IT-Management division (DIM) of the Institute for Employment Research, in particular Markus Köhler and Andreas Moczall, for their cooperation and support. This data report draws as far as possible on the FDZ-Datenreport 16/2020 (Ganzer et al. 2021) on the previous version of the BHP. Additionally, individual passages were adopted from IAB-internal data documentations by the DIM division of the IAB.

# 1 Introduction and outline

#### 1.1 Introduction

The Establishment History Panel 1975–2020 (BHP 7520) is a 50% sample of all establishments throughout Germany with at least one employee subject to social security as of 30 June of a given year. Since 1999, establishments employing only marginal part-time workers have also been included in the data. For establishments in western Germany the observation period is 1975 to 2020 and for establishments in eastern Germany 1992 to 2020. However, conclusive analyses for eastern German establishments are only possible from 1993 onwards. The data source for the BHP is the Employee History (*Beschäftigten-Historik BeH*) of the Institute for Employment Research (IAB). The data on individuals contained in the BeH are aggregated to the establishment level using the establishment numbers. The sample of the BHP consists of between 640,000 and 1.5 million establishments per year.

The individual annual waves can be linked to form a panel dataset via the identifier "artificial establishment number", which can be found in the dataset.

This data report describes the variables of the weakly anonymous version of the BHP dataset BHP 7520, which is available to researchers via on-site use at the Research Data Centre (FDZ) or via remote data access. To a large extent the available data are the original data. In addition to the sampling procedure, only the original establishment numbers as direct identifiers of the establishments were replaced by artificial establishment IDs. In order to protect the anonymity of the establishments still further, some variables are classified as particularly sensitive and are only disclosed upon submission of a special application (see Section 1.2.1).

The data report on the BHP 7520 is structured as follows. Besides the introduction, Chapter 1 contains an outline of the data as well as information about the so-called volume structure, data use and data access. Chapter 1 also includes a short overview of the differences compared with the predecessor version BHP 7519 in order to enable users of that version to switch to the new version rapidly. A description of the data sources can be found in Chapter 2. Data preparation and data quality are discussed in Chapters 3 and 4, whilst the individual variables are described in detail in Chapter 5. The appendix (Chapter 8) provides detailed descriptions of data preparation procedures and information on further working tools.

#### 1.2 Data access and use

#### 1.2.1 Data access

The BHP data in the weakly anonymous version may be analysed in the context of a research visit at the Research Data Centre of the BA at the IAB (FDZ) and subsequent remote data access. It is also possible to analyse the data solely via remote data access.

In order to be able to use the data, in either case it is first necessary to submit an application to the FDZ. Details on how to apply for data access can be found on the FDZ website (<a href="https://fdz.iab.de">https://fdz.iab.de</a>).

In addition to the core dataset, which contains the stock information for the years from 1975 to 2020, there are also the extension files "worker flows", "entry and exit" and "bankruptcies". All of the extension files require additional applications for data access.

Certain variables which make it possible to identify establishments are only disclosed in their original form if this is necessary for the analysis objective and is justified explicitly in the application for data access. The variables in the core dataset which are particularly sensitive from the viewpoint of data protection legislation are

- place of work: district (ao\_kreis)
- economic activity 93 sub-class of economic activity (w93\_5)
- economic activity 03 sub-class of economic activity (w03\_5)
- economic activity 08 sub-class of economic activity (w08\_5)

Details regarding the place of work and the economic activity are available in aggregated form (federal state and economic activity as 3-digit codes) in the core dataset without special application, however.

#### 1.2.2 Data use

The BHP is available as a 50% simple random sample. The BHP data are divided into five modules. The core dataset comprises simple establishment variables such as the artificial establishment ID, the federal state or the economic sector in which the establishment is active as well as details about the employee structure and the wage structure of full-time employees. The core dataset is available as yearly data for the years 1975 to 2020. The yearly data can be merged to form a panel dataset via the artificial establishment ID. The files of the core dataset can also be supplemented by the variables for the time-consistent classifications of economic activities, which are stored in a separate file. In addition to the core dataset there are three extension files, which can be merged with the core dataset via the artificial establishment ID. The extension file "worker flows" contains details on the annual inflows and outflows of workers. The second extension module "entry and exit" contains detailed information about the entry of the establishment and its exit if applicable. The third extension module "bankruptcies" contains information that allows identifying establishments that vanish from the data due to bankruptcies. The following programming example shows how a panel dataset can be created from the waves of the core dataset and supplemented by additional information from the time-consistent classifications of economic activities and the extension files.

```
* Programming example for creating a panel dataset:
* Merging the waves of 2003-2020
* Generating the variable jahr in order to distinguish between waves and to merge extension files
* Selecting the required variables bhp_betnr, az_ges and az_f clear
foreach y of numlist 2003/2020 {
            append using $orig/bhp_7520_m06_p50_v1_`y'.dta, keep(bhp_betnr az_ges az_f) cap gen jahr=.
            replace jahr=`y' if jahr==.
}
* Generate year of last occurrence in BHP (only to merge bankruptcies)
bysort bhp_betnr (jahr): gen lzt_jahr=jahr[_N]
```

```
* Merging the time-consistent classification of economic activities WZ93
merge 1:1 bhp_betnr jahr using $orig/bhp_7520_m06_p50_wgen_v1.dta, keepusing(w93_3_gen)
drop if _merge == 2
drop _merge
* Merging the inflows and outflows
merge 1:1 bhp betnr jahr using $orig/bhp 7520 m06 p50 inflow v1.dta, keepusing(ein ges
ein f)
replace ein ges = 0 if missing(ein ges)
replace ein f = 0 if missing(ein f)
drop if merge == 2
drop merge
merge 1:1 bhp betnr jahr using $orig/bhp 7520 m06 p50 outflow v1.dta, keepusing(aus ges
replace aus ges = 0 if missing(aus ges)
replace aus f = 0 if missing(aus f)
drop if _merge == 2
drop _merge
* Merging the entries and exits
merge 1:1 bhp_betnr jahr using $orig/bhp_7520_m06_p50_entry_v1.dta, keepusing(eintritt)
drop if \_merge == 2
drop _merge
merge 1:1 bhp betnr jahr using $orig/bhp 7520 m06 p50 exit v1.dta, keepusing(austritt)
drop if merge == 2
drop merge
* Merging the bankruptcies
merge m:1 bhp betnr using $orig/bhp 7519 m06 p50 iv v2.dta
* keep bankruptcy information for last year only
foreach v of varlist iv monitoring-iv geld endjahr {
      replace `v'=. if lzt jahr!=jahr
drop if merge == 2
drop _merge lzt_jahr
save $data/bhp panel 7520.dta, replace
```

The BHP data contain both German and English labels. Using the Stata command "label language en" or "label language de" the labels can be switched to English or German.

In order to minimise the memory requirements of the BHP, some variables are not explicitly included in the data if they can be calculated by the users themselves using the available information (see Section 3.10).

## 1.3 Differences compared with the predecessor version

#### 1.3.1 Data basis

#### **Update**

For the update of the BHP 7520, the data for all of the years recorded were newly generated, i.e. also the existing waves of the old BHP from 1975 to 2019 were compiled again. The source of the data for the BHP, the BeH, is regularly updated in its entirety, which is why discrepancies may occur between the different BHP versions in the waves of 1975–2019. The 2020 wave is a special case in this respect as information is incorporated into the BHP after a waiting period of only 6 months

here and experience has shown that the notifications cannot be assumed to be complete (see Section 4.3).

#### **Territorial allocation**

The regional information is now given with the territorial allocation as of 31.12.2020.

#### Deletion of multiple jobs of a person in the same establishment

The procedure has been slightly modified (see section 3.2).

#### New person group

Since 2017, there has been a new person group in the reporting procedure "Retired persons with compulsory social security payments (mar. shipping)" (150). Employments reported with this group of persons are taken into account in the BHP from version 7520 onwards.

#### **Deleted and new variables**

The variables te\_med (Median wage all full-time employees), te\_p25 (P25 wage all full-time employees), te\_p75 (P75 wage all full-time employees) are no longer generated. Instead, the variable te\_imp\_sum (Sum imp. wages all employees) is newly provided (see Section 5.1.10.19).

#### Renaming of variables

For internal organisational reasons, the variables for the establishment ID have been renamed: The variables "betnr", "betnr\_vor" and "betnr\_nach" are now called "bhp\_betnr", "bhp\_betnr\_vor" and "bhp\_betnr\_nach" respectively

#### Changed Generation of the Variables "az\_zens" "grd\_dat" and "lzt\_dat"

Whereas for the variable "az\_zens" (Number of employees with censored wages) in the previous versions of the BHP the allocation of the different upper earnings limit for social security contributions for West and East Germany was based on the place of work of the establishment (municipality), from version 7520 onwards the allocation is based on the legal district (East or West). This makes it possible in particular to differentiate between West and East Berlin, which the information in the place of work does not allow.

For the generation of the variables "grd\_dat" (Date of first appearance) and "lzt\_dat" (Date of last appearance), observations from East German establishments before 1992 in particular were excluded in the previous versions. For version 7520 no more observations are excluded, so that in comparison to the previous versions a shift of the first appearance from 1992 to 1991 can be observed.

#### 1.3.2 Data Report

As part of the revision of the data report, references to file names were updated to version BHP 7520. The sections for the removed variables were deleted and a new section was created for the new variable.

# 1.4 Outline

Table 1: Outline

Categories	Descriptions				
Topics	Core dataset:				
	establishment characteristics (e.g. artificial establishment number,				
	economic activity, federal state)				
	structure of employees (e.g. by gender, form of employment)				
	employee age structure				
	structure of employees by educational and vocational qualifications				
	structure of employees by occupational group (Blossfeld				
	classification of occupations)				
	average wage of full-time employees				
	sum of wages of all employees				
	Extension file – worker flows:				
	total number of inflows				
	structure of inflows by gender, form of employment, Blossfeld				
	classification of occupations, number of re-hires, age				
	total number of outflows				
	structure of outflows by gender, form of employment, Blossfeld				
	classification of occupations, job tenure, age				
	Extension file – entry and exit				
	entry year				
	type of entry				
	auxiliary variables for defining entry type				
	exit year				
	type of exit				
	auxiliary variables for defining exit type				
	Extension file – bankruptcies (from 2007 onwards)				
	sources of bankruptcies information				
	begin and end date of the bankruptcies information				
Research unit	Establishments in Germany with at least one employee subject to social				
	security or (since 1999) with at least one marginal part-time employee on				
	30 June				
Number of cases	Annual number of observations: 640,000 – 1.5 million establishments				
Period covered	Western Germany: 1975 – 2020				
	Eastern Germany: 1992 – 2020				
Time reference	30 June of each year				
Regional structure	Federal states (Bundeslaender), districts (Kreise)				
Type of territorial	Corrected territorial allocation as of 31/12/2020				
allocation					
Data collection	50% random sample				
method					
Institutions involved	Social security agencies, Federal Employment Agency				
Frequency of data	Continuous				
collection					
File format and size	Stata				
	Core dataset: each annual wave 190-460 MB				
	Time-consistent Classification of Economic Activities: 720 MB				
	Extension file – worker flows: 2 x 2.4 GB				
	Extension file – entry and exit: 2 x 70 MB				
	Extension file – bankruptcies:2.5 MB				

Categories	Descriptions		
File architecture	Core dataset: annual waves		
	Time-consistent Classification of Economic Activities: 1 file		
	Extension file – worker flows: 2 files (inflows, outflows)		
	Extension file – entry and exit: 2 files (entries, exits)		
	Extension file – bankruptcies: 1 file		
Data access	On-site use or remote data access		
Anonymisation	Weakly anonymous		
degree			
Sensitive variables	District (Kreis), classification of industries WZ93, 5-digit; classification of		
	industries WZ03, 5-digit; classification of industries WZ08, 5-digit		
Standards for the	Data:		
citation of data and	Ganzer, Andreas; Schmucker, Alexandra; Stegmaier, Jens; Stüber, Heiko		
data documentation	(2022): "Establishment History Panel 1975–2020 (BHP 7520 v1)". Research		
	Data Centre of the Federal Employment Agency (BA) at the Institute for		
	Employment Research (IAB). DOI: 10.5164/IAB.BHP7520.de.en.v1		
	The data access was provided via on-site use at the Research Data Centre		
	(FDZ) of the German Federal Employment Agency (BA) at the Institute for		
	Employment Research (IAB) and subsequently remote data access.		
	Data documentation:		
	- Andreas Ganzer, Alexandra Schmucker, Jens Stegmaier, Heiko Stüber		
	(2022): Betriebs-Historik-Panel 1975–2020. FDZ-Datenreport, 03/2022		
	(de), Nürnberg. DOI: 10.5164/IAB.FDZD.2203.de.v1		
	- Andreas Ganzer, Alexandra Schmucker, Jens Stegmaier, Heiko Stüber		
	(2022): Establishment History Panel 1975-2020. FDZ-Datenreport, 03/2022		
	(en), Nürnberg. DOI: 10.5164/IAB.FDZD.2203.en.v1		
Current data version	The Establishment History Panel 1975–2020 (BHP 1975-2020);		
The determinant describes	DOI: 10.5164/IAB.BHP7520.de.en.v1		

The dataset described in this document is available for use by professional researchers. Further information can be found on the website <a href="https://fdz.iab.de/">https://fdz.iab.de/</a>.

# 1.5 Volume structure

Table 2: Volume structure

 $50\% \ simple \ random \ sample$ 

File name	File size	Number of observations	Number of establishments
Core dataset	3126	Observations	establishinents
bhp_7520_m06_p50_v1_1975	189 MB	644,023	644,023
	•••		
bhp_7520_m06_p50_v1_2019	430 MB	1,474,979	1,474,979
Time-consistent Class. of Economic Activities			
bhp _7520_m06_p50_wgen _v1	171 MB	50,129,821	5,407,847
Extension file - worker flows			
bhp_7520_m06_p50_inflow_v1	2.4 GB	29,487,258	5,407,847
bhp_7520_m06_p50_outflow_v1	2.3 GB	27,761,112	5,082,725
Extension file - entry and exit			
bhp_7520_m06_p50_entry_v1	67 MB	3,496,159	3,496,159
bhp_7520_m06_p50_exit_v1	62 MB	3,236,252	3,236,252
Extension file - bankruptcies			
bhp_7520_m06_p50_iv_v1	2.5 MB	159,502	159,502

# 2 Data sources

### 2.1 Employee History (BeH)

The source of data regarding employment is the Employee History (*Beschäftigten-Historik* – BeH) of the IAB. The data basis is the integrated notification procedure for health, pension and unemployment insurance, which came into effect as of 1 January 1973 (and was extended to cover eastern Germany as of 1 January 1991) and is known by the abbreviation DEÜV (previously DEVO/DÜVO) (for further details see: Bender et al. 1996, p. 4 ff.; Wermter and Cramer 1988). Under this procedure employers are required to submit notifications to the responsible social security agencies concerning all of their employees covered by social security. The BeH covers all white-and blue-collar workers as well as apprentices as long as they are not exempt from social security contributions. This means that civil servants, the self-employed and regular students (see Cramer 1985) are in principle not recorded in the BeH. Since the notification procedure was changed on 1 January 1999, employees in marginal part-time employment and unpaid family workers have also been recorded (not contained in the data until 1 April 1999).

Every year in which an individual is in an employment relationship is depicted by at least one notification. The data are recorded by the health insurance companies, collected in a continuous file by the Federal Employment Agency (BA) and subsequently integrated into the History File of the IAB. The current observation period of the BeH extends from 1 January 1975 to 31 December 2020.

#### 2.2 Establishment and establishment number

The information about establishments contained in the administrative data of the Federal Employment Agency is based on a specific definition of 'establishment'. According to this definition, an establishment is a regionally and economically delimited unit in which employees work. An establishment may consist of one or more branch offices or workplaces belonging to one company. The term 'company' combines all establishment premises and workplaces belonging to the same employer. An 'employer' is any natural person or legal entity that is the party liable for the overall social security contribution and employs at least one employee subject to social security contributions or in marginal part-time employment (see Bundesagentur für Arbeit 2007).

In order to identify establishments, they are each allocated a unique establishment number by the Federal Employment Agency. The establishment number is generated automatically by computer and consists of eight digits. The first seven digits of the establishment number constitute a serial number; the eighth digit is a check digit. This original establishment number is not used in the microdata of the Research Data Centre. Instead, an artificial establishment ID is used which does not permit any re-identification of the original number.

Only establishments that are obliged to submit social security notifications are given an establishment number. The following principle applies for the allocation of establishment numbers: branch offices of one company which belong to the same economic class and are located

FDZ-Datenreport 03|2022

<sup>&</sup>lt;sup>1</sup> Since 1.10.2007 the establishment numbers have been allocated by the central establishment number service of the BA, prior to that date the local employment agencies were responsible.

in the same municipality are given one joint establishment number. It is not possible to distinguish between branch offices with a joint establishment number in the data. Furthermore, no information is available as to whether establishments belong to the same company.

When the establishment number is assigned, the establishment is also classified according to the Classification of economic activities of the German Federal Statistical Office. The classification depends on the purpose of the establishment and the main economic activity of the establishment, i.e. there is always only one unambiguous assignment per establishment to an industry. The allocation is based on the information provided by the employer. Changes in the classification of economic activity are possible and are usually reported to the BA by the establishment themselves.

Once an establishment has been allocated an establishment number it remains unchanged in principle. This also applies if the establishment relocates to another municipality. Occasionally an existing establishment is given a new establishment number if ...

- there is a change of owner (not, however, if the establishment is transferred to another member of the family),
- the company is split up or
- the company merges with another company.

A new establishment number is not allocated, however, if a company is taken over by another company.

In addition, a new establishment number can be allocated on application if ...

- there has been a change in the legal form,
- the establishment is transferred to another member of the family,
- insolvency proceedings have been initiated or
- a "dormant" establishment is being reactivated<sup>2</sup>.

If the economic class of a branch office changes, the case is examined to check whether a new establishment number is to be allocated. This is not necessarily so.

In practice, however, it is possible to diverge from the principles of allocating and changing establishment numbers, provided that the employer and/or the health insurance company agree.

Using the establishment number, the particular establishment can be matched with its location, its economic activity and its reported employees subject to social security and in marginal employment.

The first and last appearance of an establishment number offer a first indication for the times when the establishment was founded and closed down. However, the establishment number carries no information on changes in the structure of the branch offices, establishments and companies (splits, fusions, restructuring, etc.). By using worker flows between establishment numbers it is possible to distinguish between genuine start-ups and closures and changes in establishment numbers, takeovers or spin-offs (see Hethey and Schmieder 2010, 2013). The corresponding

FDZ-Datenreport 03|2022

-

<sup>&</sup>lt;sup>2</sup> A 'dormant' establishment means either that there are no employees working there for whom social security notifications have to be submitted or that the establishment has closed down. The establishment can be reactivated either by hiring new employees or by being founded again by the previous owner.

variables for this classification can be found in the "entry and exit" extension file (see Section 3.5 and Section 5.3).

# 3 Data preparation

# 3.1 Corrections and validation procedures performed on data on individuals

For compiling the BHP, the employment notifications of the BeH (see Section 2.1) are aggregated at establishment level using the establishment ID (see Section 2.2). Before this aggregation, the data on individuals are subjected to numerous validation procedures. These are described in detail below.

#### 3.1.1 Selection of the notifications in the BeH

The data on individuals from the BeH are used as the basis for the BHP, but not all the notifications are included:

- Only notifications with details about the following person groups are taken into account: 101,102, 103, 105, 106, 109, 112, 113, 114, 118, 119, 120, 121, 122, 140, 141, 142, 143, 144, 149, 150, 201, 203, 205, 209, 999, YYY (see Section 8.2).
- Notifications with a wage of 0 are deleted. As these notifications concern deregistrations of
  individuals who were previously sick or on parental leave and received corresponding
  earnings replacement benefits, these individuals are not counted as employees.
- Notifications before 1992 reporting a place of work in an eastern German federal state (excluding Berlin) are deleted, as the social security notifications for eastern Germany can only be assumed to be complete from 1993 onwards (see Section 4.1). Data for 1992 are included but not complete.

#### 3.1.2 Strike corrections

In the spring of 1984 there were strike-related lockouts in establishments in the "manufacture of motor vehicles, motor vehicle engines" (WZ73: 280) and "manufacture of parts and accessories for motor vehicles" (WZ73: 281) industries in Hesse and Baden-Wuerttemberg, which is reflected in the data on individuals in the form of gaps in employment. As these gaps frequently also include the reference date of 30.06.1984, which is relevant for the BHP, this would have resulted in considerable distortions in the BHP for the industries in the federal states affected in 1984. These gaps were therefore filled in accordance with the following heuristics:

First, the gaps resulting from lockouts had to be identified. The following definition was used for this.

An account was regarded as locked out if ...

• there was a notification in Baden-Wuerttemberg or Hesse on 30.04.1984 that was classified as belonging to the economic activity 280 or 281 (notification 1),

- there was in addition a further notification from the same establishment in July 1984 (notification 2) and
- in May or June 1984 there was a gap in employment lasting more than 5 days.

These gaps were filled by transferring the start date in notification 1 to notification 2 and adding together the earnings details from the two notifications. Then notification 1 was deleted. If there were further notifications between the first and the second notifications, they were also deleted and the earnings details were added accordingly.

#### 3.1.3 Validation of the information on earnings

#### 3.1.3.1 Addition of special payments

As a rule, the employers already include any special payments (such as holiday pay, 13th monthly salary etc.) in their regular annual notifications or deregistrations. In some cases, however, the special payment is reported separately (notification reason 54). These payments, too, have to be taken into account when calculating the earnings data of an establishment; for this, the earnings of the extra notification are added to the earnings of the regular notification in the same calendar year. If there are no such regular notifications, the special payment is disregarded when compiling the BHP.

#### 3.1.3.2 Completing missing information on earnings

In the period 1992–1998 notifications without earnings details can be found in the mining sector. As the other variables in these notifications contain valid information, it can be assumed that the jobs did actually exist. Perhaps problems occurred when the earnings were reported. In order to fill in the missing earnings information, the following procedure is implemented:

- Continuation: if the episode concerned is preceded by a period of employment in the same establishment with an annual notification (reason for notification = 50) and with the same person group, and there is no gap between these two episodes (i.e. a gap of 0 days), then the earnings from the preceding episode are carried forward. If there are several consecutive episodes without information on earnings and if the conditions described above are also met, the last available earnings are carried forward in each case. In this way 95% of the missing values can be filled in.
- Writing back: for the episodes that still have missing information on earnings after the continuation procedure, the earnings from the following observation are carried back. The condition for this is that the episode concerned is followed by a period of employment in the same establishment with an annual notification (reason for notification = 50) and with the same person group, and that there is no gap between these two episodes (i.e. a gap of 0 days). In this way the remaining 5% of the missing values can be filled in.

#### 3.1.3.3 Imputation of data on earnings above the upper earnings limit

In the social security notifications, earnings are only reported up to the upper earnings limit for statutory pension insurance contributions. This means that approx. 10% of the information on full-time employees' earnings is censored. This leads to biased results due to aggregation: means of earnings are biased if the censored observations are not included in the calculation or if censored values are replaced by the censoring limit. No bias occurs for wage quantiles below the censoring

limit. As the shares of censored wages can sometimes be very large (well over 50%) depending on the wage level in the establishment, in many analyses it would only be possible to use quantiles below the median. In order to remedy these two problems, the information on earnings (average daily wages) were imputed before the statistics (means and medians) were calculated. The procedure is implemented following Card et al. (2015) and is explained in more detail in Section 8.1 in the Appendix.

#### 3.1.4 Validation of the data on education and vocational training

The number of employment notifications with missing information on education and vocational training qualifications has grown substantially over time; this concerns people in marginal part-time employment to a disproportionately large extent. The switch to the Occupation Code 2010 (see Section 4.6) in the notification procedure caused the rate of missing values to rise as high as 50% in 2011. Furthermore, from 2011 onwards the employers no longer report qualifications in a combined variable, but split into school education (none, lower secondary, intermediate secondary, upper secondary) and vocational education and training (none, recognised vocational training, master craftsman, bachelor, diploma, doctorate). This actually permits a more precise recording of education and training qualifications, but no time-consistent information is available for the entire period. In order to achieve that, the methods of recording the data have to be made compatible. This is done by assigning to every combination of values from the new occupation code the most suitable details on education and training according to the old occupation code (see Thomsen et al., 2018). This has no effect on missing values, however.

In addition, the evaluability of the education and training data is improved by means of an imputation procedure using a deterministic replacement rule that was suggested by Fitzenberger et al. (2005, 2006) and enhanced by Thomsen et al. (2018). The result of this procedure is that there are now hardly any missing values, especially for employees who are not in marginally part-time employment. A precise description of the initial situation, the various imputation procedures that were tested, and the final outcome can be found in Thomsen et al. (2018).

#### 3.1.5 Validation of the occupation data

In order to obtain time-consistent information on occupations for periods of time with an end date after 30.11.2011, the 5-digit occupational class according to the Classification of Occupations 2010 (KldB 2010) was coded back to the structure of values found in the Classification of Occupations 1988 (KldB 1988). As this is only possible on the basis of modes, inaccuracies occur when assigning occupations to classes. The quality problems detected can basically be put down to two causes. First, updating effects emerge, as the introduction of the new occupation code prompts employers to check and, if necessary, to update the information they have so far reported about their employees. Second, the transcoding from the new system to the old one produces inaccuracies. For instance, several different occupational groups (3-digit according to KldB 1988) can be assigned to one occupational class (5-digit according to KldB 2010) (see Paulus and Matthes 2013a, 2013b).

On the basis of these recoded occupation variables it was possible to form the 12 categories of the Blossfeld classification of occupations (see Blossfeld 1987) for the years from 2011 onwards, too.

The variable "az\_ingnat" (number of engineers and natural scientists) is generated on the same basis.

Furthermore, in the reporting year of 2011 some 8 million notifications (approx. 15%) contain no valid information on the occupation. In the reporting year of 2012 about 1.6 million notifications, i.e. approx. 3%, are affected by the problem described above. Unlike with the information on working hours and on education and vocational training qualifications, no method has yet been developed for imputing the missing values for occupations, so especially in 2011 the information in the variables concerning occupations according to the Blossfeld classification are incomplete (see Section 4.6).

As the new classification of occupations (KldB 2010) also records information about the level of requirement in the last position, which was not depicted in the previous classification of occupations (KldB 1988), this information is to be used for the BHP. The variables "az\_niv1", "az\_niv2", "az\_niv3" and "az\_niv4" show the number of employees with different levels of requirement. Due to the known missing values, the information for 2011 is incomplete (see Section 4.6).

#### 3.1.6 Validation of the information on full-time and part-time employment

As a result of the introduction of the new occupation code on 01.12.2011 the data no longer distinguish between "midi" and "mini" part-time employment. In order to obtain time-consistent information, now only the total number of part-time employees is shown, also for years before 2011. Unlike the old versions of the BHP, the versions from BHP 7514 onwards do not use employees in marginal part-time employment, apprentices, or people participating in partial retirement schemes to generate the full-time and part-time variables (see Sections 5.1.2.7 and 5.1.2.8).

Moreover, for a transitional period after the introduction of the new occupation code it was permitted to leave out the information on the occupation code in the social security notifications (see Section 4.6). In a good 10% of the notifications submitted by the establishments between 01.12.2011 and 31.05.2012 the information regarding working hours is therefore missing. For this reason, a method I was developed at the IAB which can be used to impute the missing information. The imputation model for the part-time variable was estimated by using a recursive binary splitting algorithm which created a binary classification tree (see Ludsteck and Thomsen 2016). The information on working hours that is generated using this procedure is contained in this variable.

#### 3.1.7 Correction of misclassifications in the municipality of Lahn

There were far too many employees with a place of work in the Lower Saxony municipality of Lahn (district of Emsland) in the years 1975-1977. Instead of the expected two-digit figure, there were up to 90,000 employee notifications per year with this place of work. The reason for this is a historical misclassification of employment notifications from the city of Lahn. This was an incorporation of the Hessian municipalities Wetzlar, Gießen, Heuchelheim, Wettenberg and Lahnau (districts of Gießen and Lahn-Dill-Kreis) which was dissolved after a short time.

Based on these findings and assuming that there were no real establishment relocations between these regions, the following adjustment rule was implemented on the level of the establishment

number. As soon as the establishment location changes from the municipality of Lahn to one of the listed Hessian municipalities in the years 1975 to 1978, the former information on the municipality of Lahn is replaced with the more recent, corrected information. This rule significantly reduces the surplus of employment notifications and the municipality of Lahn in Lower Saxony then has at least less than 2,000 employees in the concerning years. The misclassification was corrected for BHP 7519 for the first time. A detailed documentation on how numbers in the affected districts changes is available in Schmucker et al. (2018).

### 3.2 Generating the core dataset

The core dataset contains information on the establishment's employee structure and details about the wage structure of the full-time employees in the establishment. All of the data are stock data as of the reference date of 30.06 of any given year. After the data on individuals have been preprocessed (see Section 3.1) the core dataset is generated as follows:

- Selection of all BeH observations that include the reference date of 30.06 of the respective year.
- Conversion of all earnings into euros.
- Deletion of multiple jobs held by one person in one and the same establishment: Here non-marginal jobs are given priority over marginal part-time jobs. If more than one non-marginal or marginal job is recorded for one person in the same establishment, the job with the higher wage is selected or, if the jobs have the same wage, a random selection is made.
- Aggregation of all employment notifications as of the reference date of 30.06 of any year to
  form selected statistics at establishment level on the basis of the establishment ID. Due to this
  procedure based on reference dates it may happen, for example, that establishments which
  closed down before the reference date do not appear in the corresponding block of yearly data
  in the BHP although valid employment notifications are still available in the BeH before 30.06.
   The same applies for establishments that were not founded until the reference date. These
  might not appear in the BHP until a year later.
- Storage of the data in separate files for each year. All of the variables are contained in all the annual files, even if they only show missing values (e.g. number of employees in marginal part-time employment before 1999).

After the aggregation process variables and values are given German and English labels and less detailed variables are generated from existing variables (federal state, 3-digit code for the economic activity).

# 3.3 Generating the time-consistent classifications of economic activities

The Classification of Economic Activities has been modified several times during the observation period of the BHP, which renders longitudinal analyses difficult. The FDZ developed a method to generate time-consistent industry codes. A detailed description of generating time-consistent codes for the classification of economic activities WZ73 and WZ93 can be found in Eberle et al. 2011. Since version BHP 7510, time-consistent industry codes for the classifications WZ73 and

WZ93 have also been compiled for periods in which industry information is given only for the classification Classification of Economic Activities WZ08.

For the present version of the BHP, the established variables have been updated. In addition, a time-consistent variable has been computed for the Classification of Economic Activities WZ08 by extrapolation and imputation. The method used to generate the time-consistent codes corresponds to the procedures described by Eberle et al. 2011 for the generation of time-consistent information for WZ73 and WZ93. The generated industry codes are available in an additional dataset and can be merged via the artificial establishment ID and the year (see Section 1.5).

In order to enter industry codes according to WZ08 for observations prior to 2008, values are first extrapolated within an establishment over time wherever possible and subsequently imputed based on the computed correspondence tables. This procedure is not exact and there may be misclassifications. The propensity of misclassifications is especially high for earlier years, since fewer values can be extrapolated and values have to be transcoded across multiple classification schemes.

### 3.4 Generating the extension file – worker flows

In addition to details about the number of employees in the establishments as of the reference date of 30.06 of any given year, the BHP also contains details of worker flows. The data distinguish between employee inflows and outflows. The inflows of a year are defined as the number of employees who were working in the establishment on the reference date of that year but were not working there on the reference date of the previous year. Analogously, the outflows of a year are defined as the number of employees who were not working in the establishment on the reference date of the particular year but were working there on the reference date of the previous year. Thus, the current number of employees in a particular year, as it is found in the core dataset, can be calculated as the number of employees in the previous year plus all inflows minus all outflows of the current year.

Example: an establishment has 30 employees as of 30.06.1995. 5 employees leave the establishment between 30.06.1995 and 30.06.1996. These 5 employees are therefore the outflows for 1996. At the same time the establishment hires 7 new employees. These are the inflows for 1996. The total number of employees for 1996 is therefore 30 - 5 + 7 = 32.

Employees who join the establishment and leave it again between two reference dates are not recorded by this flow concept based on reference dates. Changes in a person's status within an establishment are not shown either, e.g. when a person is reported as employed in the same establishment on two consecutive reference dates but with different occupations.

Similar to the stock values in the core dataset, the inflows and outflows are broken down according to various characteristics such as age groups. Further information on the individual variables can be found in Chapter 5.2.

Unlike in the core dataset, the worker flows are not filed as blocks of yearly data but in two files (one for entries, one for exits), which can be merged with the individual sets of yearly data of the core dataset via the establishment number and the year. When merging this data, the following restrictions have to be taken into account:

- Establishments with no inflows or outflows in a year only appear in the core dataset.
- In an establishment's year of entry, the inflows are equivalent to the employee stocks in the core dataset.
- Establishments that have closed down appear only in the worker outflow dataset in the following year. The outflows listed here are equivalent to the employee stocks of the preceding year (year of exit).

The variables of worker flows contain hardly any missing values. Missing values appear only if details are systematically not available. For example, marginal part-time jobs were not recorded before 1999. Thus, worker flows cannot be calculated before 1999. Analogously, inflows or temporary outflows cannot be calculated with the last available data due to missing values of the next year.

Besides, it must be taken into account that the value 0 could have two different meanings. On the one hand the value 0 is assigned if there are no inflows or outflows between the two reference dates for the respective person group. On the other hand, the value 0 can also be attributed to an employee group not represented in the establishment. To distinguish between the two meanings, the worker flows could be merged with the core dataset<sup>3</sup>.

The extension file 'worker flows' is only made available to users on application.

### 3.5 Generating the extension file – entry and exit

This dataset includes information about the classification of establishment start-ups and establishment closures. This information should help to identify the start-up of a completely new establishment or the closure of an establishment in contrast to parts of an establishment being split off or outsourced, or an existing establishment simply being given a new ID.

#### 3.5.1 Generation and content

Using the variables in the core dataset of the BHP it is very difficult to identify or classify establishment start-ups and establishment closures. The first and last appearance of an establishment number as they are shown in the core dataset were used as proxies for the start-up and closure dates. As these two points in time only indicate the period during which the establishment reported employees covered by social security or marginal part-time employees they are not necessarily the dates when the establishment was set up or closed. Apart from the start-up of a completely new establishment, the appearance of a new establishment number in the dataset can also mean that parts of an establishment have been split off or outsourced, or simply that an existing establishment has been given a new establishment number (see Section

```
use bhp_betnr az_gf using bhp_7520_m06_p50_v1_2009.dta, clear
save temp.dta, replace
use bhp_betnr jahr aus_gf using bhp_7520_m06_p50_outflow_v1.dta, clear
sort bhp_betnr
merge 1:1 bhp_betnr using temp.dta
replace aus gf = . if az gf == 0
```

<sup>&</sup>lt;sup>3</sup> E.g.: To distinguish whether an establishment had no outflow of marginal part-time employees from 2009 to 2010 or there were no marginal part-time jobs in the establishment in 2009, one could recode aus\_gf in Stata with the following programming:

2.2). (Regarding the allocation and changes of establishment numbers see Bundesagentur für Arbeit (2007: 9–11).)

Within a cooperation project with the University of Boston an attempt has been made to classify establishment entries and exits more precisely on the basis of worker flows, thereby distinguishing between genuine start-ups and closures and cases in which jobs are simply shifted. The decisive factor for the classification of establishment entries is the proportion of workers who were employed in one and the same establishment in the previous year (maximum clustered inflow). If this proportion is very large and the predecessor establishment no longer exists, it can be assumed that the new establishment is merely an existing establishment that has been allocated a new establishment number. If, on the other hand, the workers are recruited from a multitude of different establishments, there is a greater likelihood that the case is a genuine new establishment. Analogously, it applies for establishment exits that if the proportion of workers that jointly switched to a new establishment in the following year increases (maximum clustered outflow), then the likelihood of this also simply being a case of a new establishment number and not a closure also increases.

The data basis used for this classification is an additional dataset containing all the worker flows occurring between two consecutive reference dates for the years from 1975 to 2019. Unlike the data basis of the BHP, only employees covered by social security and no marginal part-time employees are taken into account for this in order to obtain a time-consistent basis. Furthermore, only one job per reference date, the so-called main employment, is included for each person.

To classify newly founded establishments, a distinction is first made with regard to how many employees the new establishment has in the year of its first appearance. As it makes little sense to examine the worker flows of establishments with fewer than 4 employees, these are generally classified as newly founded establishments. In the case of larger establishments, it is then examined whether the establishment from which the largest cluster of workers switched to the new establishment continues to exist or not. Finally, a further classification is made using the maximum clustered inflow as a share of the total workforce of the new establishment (see Table 2). The classification of establishment closures is done along the same lines. Here, too, the disappearance of an establishment with fewer than 4 employees is always defined as a "genuine" closure. Larger establishments are classified separately depending on whether the successor establishment already existed previously or not (see Table 3).

Using this information, it is possible to classify establishment entries in western Germany for the period 1976-2019 and establishment entries in eastern Germany for 1993-2019. Establishment exits in western Germany can be classified for the period 1975-2018 and those in eastern Germany for 1992-2018.

A detailed description of the classification can be found in Hethey and Schmieder (2010), which can be downloaded free-of-charge from the FDZ homepage. All users who wish to work with the extension file 'entry and exit' are strongly recommended to read this Methodenreport.

The extension file contains all of the variables necessary for the classification, so the user can either adopt the developed classification in its original form or can modify it in certain places and adapt it to his own interests. It is possible, for example, to calculate the share of the maximum clustered inflow as a percentage of the workforce of the new establishment using the variables

"besch" and "inflow". Using this information, it is then possible, for instance, to implement other definitions of changes in establishment numbers and spin-offs, and to change the "eintritt" variable. The information on the establishment history is stored in two files, which can be merged with the yearly data in the core dataset via the establishment ID and the year in which the establishment ID appeared for the first and/or the last time.

Table 3: Classifying entering and exiting establishments

Entries			Predecessor exits		Predecessor continues		No predecessor	
	MCI / Inflows  MCI / Predecessor Employment		MCI / Predecessor Employment			MCI=0		
		< 30 %	30-80%	> 80 %	< 30 %	30-80%	> 80 %	
≤3 empl.	-	New (small)	New (small)	New (small)	New (small)	New (small)	New (small)	New (small)
> 3 empl.	< 30 %	New (mid / big)	New (mid / big)	New (mid / big)	New (mid / big)	New (mid / big)	New (mid / big)	New (mid / big)
	30-80%	New (chunky)	New (chunky)	Unclear	New (chunky)	New (chunky)	Unclear	
	> 80 %	Spin-off pushed	Spin-off pushed	ID Change	Spin-off pulled	Spin-off pulled	Unclear	

MCI = Maximum Clustered Inflow

Exits			Successor is entrant		is	Successor existing esta	ıb.	No successor
MCI / Outflows		MCO / Successor Employment		MCO / Successor Employment			MCO=0	
		< 30 %	30-80%	> 80 %	< 30 %	30-80%	> 80 %	
≤3 empl.	-	Death	Death	Death	Death	Death	Death	Death
		(small)	(small)	(small)	(small)	(small)	(small)	(small)
> 3 empl.	< 30 %	Death	Death	Spin-off	Death	Death	Death	Death
•		(Atomized)	(Atomized)	pushed	(Atomized)	(Atomized)	(Atomized)	(Atomized)
	30-80%	Chunky	Chunky	Spin-off	Chunky	Chunky	Chunky	
	30-80%	Death	Death	pushed	Death	Death	Death	
	> 80 %	Unclear	Unclear	ID Change	Take-Over / Restruct.	Take-Over / Restruct.	Unclear	

MCO = Maximum Clustered Outflow

See Hethey and Schmieder (2010), p. 24

#### 3.5.2 Differences to the characteristics "grd\_dat" and "lzt\_dat"

Between the variable for the first and the last appearance of the respective establishment ID ('grd\_dat' and 'lzt\_dat') in the core dataset and the information on the foundation and closure of establishments in the extension file 'entry and exit' there are conceptual differences and differences concerning data source.

In order to create the extension file 'entry and exit' a social security notification is first required and then additional information on worker flows into the newly founded establishment or from the closed establishment, respectively. The following limitations result:

- Classification of establishment start-ups in western Germany since 1976, in eastern Germany since 1993
- Classification of establishment closures one year before the last available data

Though the 'worker flows' dataset has the same data source (BeH) and the same reference dates, only one notification is considered for each social security number. For this, the main occupation is used. Possible additional occupations are not used. In order to obtain a time-consistent definition, marginal part-time jobs are not considered. This has the following consequences:

- For establishments that initially report only employees in marginal part-time employment, the year of foundation shifts to the year in which the first non-marginal job was reported.
- For establishments that report only employees in marginal part-time employment in the final years, the year of closure shifts to the year in which a non-marginal job was last reported.
- For establishments that initially consist solely of employees whose job in that establishment
  is not their main occupation, the year of foundation shifts to the year in which the first main
  occupation was reported.
- For establishments that consist in the final years solely of employees whose job in that
  establishment is not their main occupation, the year of closure shifts to the year in which a
  main occupation was last reported.
- The establishment size in the extension file is equivalent to the number of employees whose main occupation is in the respective establishment, without marginal part-time employees in the year of foundation or the year of closure; this figure may differ from the total number of employees (az\_ges) and from the difference between the total number of employees and the number of people in marginal part-time employment.

The information on entries and exits is an extension file of the BHP which is only made available on application.

# 3.6 Generating the extension file – bankruptcies

Many empirical studies about firm exits point out that it is important to distinguish between different types of closures, e.g., voluntary and involuntary liquidations. This extension file offers a way to identify exits due to bankruptcies in the BHP from 2007 onwards. In contrast to other closures, bankruptcies can be unambiguously regarded as indication for economic failure and can therefore be interpreted as involuntary exits.

It should however be noted that the data do not allow to construct a complete bankruptcy statistic (which is available at the German Federal Statistical Office) for mainly two reasons. First, the BHP contains only establishments with employees subject to social security. Bankruptcies of firms without employees are therefore not visible. Second, the information in the BHP refers to establishments, i.e., local units, rather than firms (legal units), whereas bankruptcy occurs at the firm level. Hence, if a multi-plant firm goes bankrupt our data still captures all establishments belonging to this firm, but we cannot count the number of bankrupt firms and we do not know which establishments belong to the same firm.

A detailed description of an earlier version of the data set can be found in Fackler et al. (2017), which can be downloaded free-of-charge from the FDZ homepage. All users who wish to work with the extension file 'bankruptcies' are recommended to read this Methodenreport.

The information on bankruptcies is an extension file of the BHP, which is only made available on application.

#### 3.6.1 Data sources

The bankruptcy data set is obtained from three data sources. The largest part is collected routinely by the BA's local branches in the course of the administration of Insolvenzgeld, a compensation scheme for workers who do not receive their wages due to their employer's bankruptcy. In general, every employee is eligible, even employees who are not subject to social security. Insolvenzgeld is provided by the BA and each case is administered by one of the approximately 600 local branches of the BA. Two of our data sources originate from the administration of Insolvenzgeld. This information is complemented with data from another source, namely social security notifications. In what follows we describe each source in more detail.

First, the directives of the BA on the implementation of Insolvenzgeld require close local monitoring. Therefore, the employees of the local branches of the BA are required to not only handle applications for Insolvenzgeld but also to actively monitor local bankruptcy processes. In particular, they are obligated to be up to date regarding the local situation and to communicate regularly with the courts that decide on the bankruptcy filings. If (upcoming) bankruptcies become known to the BA, the staff that is responsible for Insolvenzgeld stores information on the status of each case (e.g., formal opening of the bankruptcy process, rejection due to lack of assets, or the final closure of the firm; see §165 Social Code III). Importantly, this information is collected even if no employee applies for Insolvenzgeld. Overall, the implementation directives require highly proactive behaviour of the respective BA staff. Moreover, the administration is legally obligated to check the prerequisites for an Insolvenzgeld application, e.g., by requesting court decisions. We refer to these data as "source: monitoring" data.

While the first data source is built mainly for internal usage and to support administrative processes within the BA, the second data source stems from the administration of Insolvenzgeld itself. This information is stored at the level of individual Insolvenzgeld applications and may involve one or more employees per establishment. In order to identify establishments that are affected by bankruptcies from these applications, we marked the establishment identifier in each worker's employment biography (using the BeH) that is closest to the date of the respective Insolvenzgeld application. We refer to these data as "source: application for Insolvenzgeld" data.

Third, we consider data from administrative social security notifications. In Germany, every employer is obliged to notify each employee subject to social security at least once a year to the social insurance. Moreover, there are further mandatory notifications during the year, for example if an employment relationship begins or ends. According to current legislation (§8a DEÜV), employers must inform the social insurance if employees are exempted due to employer bankruptcy. Therefore, this data source is more restrictive than the before mentioned sources as a firm has to actually exempt at least one of its employees from work. We refer to these data as "source: employment notification" data.

#### 3.6.2 Merge with BHP

Since we want to distinguish between establishments that exit the market due to bankruptcies and other closures, we combine the information from the data sources with a list of establishment exits. In the following, we consider all establishments as exits if they vanish from the BHP, i.e., they are counted as exits in year t if they appear in the data that year but not in any of the following years. Since the current version of the BHP ends in 2019, it is possible to identify exits up to the year 2018. Combining this list of exiting establishments from the BHP with the bankruptcy data yields 298.702 establishments in the population that exited the market due to bankruptcies between 2007 and 2018. See Fackler et al. (2017) for a comparison with the official statistics on bankruptcies of the German Federal Statistical Office.

To be sure, if an establishment identifier vanishes from the data this does not necessarily reflect a "true" closure because establishment identifiers may also alter due to changes of ownership, of legal form or other administrative reasons (see also section 3.5). For example, the disappearance of the establishment ID may also be triggered by the bankruptcy administrator requesting a new establishment ID when beginning his work which might be close to the date reported in our data sources. But a firm may also survive bankruptcy and then close later due to other reasons. Therefore, it is tempting to concentrate on ID's vanishing within a particular time-span around the date available in the bankruptcy data sources. However, a bankruptcy is a legal procedure that may take up to several years and clearly, an establishment may disappear from the BHP at various points in time during this process. Given the length of the process and the various points in time where an establishment might close, the difference between the date of the bankruptcy information and the date of the establishment exit may cover a long time span and it is hardly possible to decide which time span should reasonably be chosen to ensure that the closure was due to bankruptcy.

We therefore provide the year of an establishment's first and last<sup>4</sup> appearance in our bankruptcy data for each of the three sources. This enables the user to vary this time span. To give an impression, Fackler et al. (2017) found that the majority of all observations have a first appearance in the source data that is within one year before or after the last day an establishment appears in the BA data. However, we advise users to check their results for robustness in this regard.

FDZ-Datenreport 03|2022

-

<sup>&</sup>lt;sup>4</sup> The variable monitoring\_yr\_2 is no longer available since version BHP 7519, because, as a result of a change in the BA's IT systems, mass observations received a new maximum of the date for the records of the data source "monitoring" in 2020, which has no content-related meaning. On a similar problem, see Fackler et al. (2017, p. 5).

### 3.7 Sampling procedure

Following the validation procedures described in the previous sections and after the data have been aggregated to establishment level, a 50% simple random sample is drawn from all the establishment IDs in the period 1975–2020.

### 3.8 Labelling missing values

In the BHP missing values are coded as follows:

Table 4: Missing values

Term	Value	Description
.z No entry	.Z	Values of a variable which are not systematically missing
		<b>Example:</b> missing information on the establishment's district code
.n N/A	.n A variable is not available for a certain period or a certain greestablishments.	
		<b>Examples</b> : Information on the establishment's economic activity using the WZ03 code is only available for the period 2003–2008. In all other years the establishments show the value .n for this variable.  Establishments with no full-time employees with unknown qualifications show the value .n for the gross daily wage variable for this group of employees.

Especially in 2011 there are considerable shares of missing values in the data on individuals on which the BHP is based. Due to the aggregation of the data to establishment level, the labelling of these missing values is lost. E.g. for the variable "number of engineers and natural scientists" only individuals with an appropriate occupational category are counted. Individuals without the appropriate occupational category or with no information are not taken into consideration (see Section 4.6).

# 3.9 Use of German and English labels

The BHP data contain both German and English labels. Using the Stata command "label language en" or "label language de" it is possible to switch between English and German labels.

## 3.10 Calculation of missing variables

In order to minimise the memory requirement of the BHP, some variables that the users can calculate themselves from the available information are not included in the data. The following Stata codes serve as tools for this:

```
*** Number in workforce stock
* Number of men:
generate az_m = az_ges - az_f
* Number of men working full-time:
generate az_m_vz = az_vz - az_f_vz
* Number of men working part-time:
generate az_m_tz = az_tz - az_f_tz
* Number of employees with unknown qualifications:
generate az_uq = az_ges - (az_gq + az_mq + az_hq)
```

```
* Number of employees with unknown qualifications, full-time:
generate az_uq_vz az_vz - (az_gq_vz + az_mq_vz + az_hq_vz)
* Number of non-EU foreigners:
generate az_n_eu = az_ges - (az_d_+ az_eu)
* Number of foreigners working full-time:
generate az a vz = az vz - az d vz
* Number of other workers:
generate az sonst = az ges -(az reg + az gf + az azubi + az atz)
*** Means of imputed gross average daily wages
* Mean imputed gross average daily wage for men (working full-time):
generate \ te\_imp\_mw\_m = ((az\_vz*te\_imp\_mw) - (az\_f\_vz*te\_imp\_mw\_f)) \ / \ (az\_vz-az\_f\_vz) \ if
az vz != az f vz & az f vz > 0
* Exception: establishments with entire workforce composed of men working full-time:
replace te_imp_mw_m = te_imp_mw if az_f_vz == 0
* Recode missings
recode te imp mw m (.=.n)
* Mean imputed gross average daily wage for employees with unknown qualifications, full-
generate help1 = az_gq_vz*te_imp_mw_gq if te_imp_mw_gq != .n
replace help1 = 0 if te_imp_mw_gq == .n
generate help2 = az_mq_vz*te_imp_mw_mq if te_imp_mw_mq != .n
replace help2 = 0 if te_imp_mw_mq == .n
generate help3 = az hq vz*te imp mw hq if te imp mw hq != .n
replace help3 = 0 if te_imp_mw_hq == .n
generate te imp mw uq = ((az vz*te imp mw)-(help1 + help2 + help3)) / (az vz-(az gq vz +
az mq vz + az hq vz))
* Recode missings
recode te imp mw uq (.=.n)
* Mean imputed gross average daily wage for foreigners working full-time:
generate te_imp_mw_a = ((az_vz^*te_imp_mw) - (az_d_vz^*te_imp_mw_d)) / (az_vz^*az_d_vz) if
az vz != az d vz & az d vz > 0
* Exception: establishments with entire workforce composed of foreigners working full-
replace te imp mw a = te imp mw if az d vz == 0
* Recode missings
recode te imp mw a (.=.n)
*** Inflows and outflows
* Inflows, men:
generate ein_m = ein_ges - ein_f
* Inflows, full-time, male:
generate ein m vz = ein vz - ein f vz
* Inflows, part-time, male:
generate ein m tz = ein tz - ein f tz
* Outflows, male:
generate aus m = aus ges - aus f
* Outflows, full-time, male:
generate aus_m_vz = aus_vz - aus_f_vz
* Outflows, part-time, male:
generate aus_m_tz = aus_tz - aus_f_tz
```

The sum of  $az\_vz$  and  $az\_tz$  is **not** equivalent to the total number of employees  $az\_ges$ , but to the sum of  $az\_reg$  and  $az\_sonst$ , whereby  $az\_sonst$  has to be calculated. The figure for  $az\_sonst$  is the result of  $az\_ges - (az\_reg + az\_gf + az\_azubi + az\_atz)$ .

Due to the rounding of the wage information (see descriptions of the variables in Section 5), implausible values may occur in few cases when calculating the means of the imputed gross average daily wage.

# 4 Data quality

As the BHP is generated by aggregating employment notifications from the BeH, the data quality of the BHP is linked with that of the BeH. The BeH has the following notes.

### 4.1 Eastern Germany

Due to the introduction of the employment notification procedure in the federal states of eastern Germany, the BeH data for eastern Germany can only be assumed to be sufficiently complete from 1993 onwards. Analyses of eastern German establishments should therefore not begin before 1993 even if data for Eastern Germany are already included from 1992 onwards.

### 4.2 Marginal part-time workers

The considerable increase in the number of BeH observations and thus also in the number of establishments from 1999 onwards is due to the introduction of the obligation to submit employment notifications for people in marginal part-time employment from 1 April 1999 onwards.

### 4.3 Under-recording of notifications in the latest available data

Within the employment notification procedure, a certain time lag is unavoidable. Although changes in employment relationships have to be reported immediately and existing employment relationships have to be confirmed annually by 15 April (or by 15 February since the end of 2013) of the following year, some notifications actually arrive years later. The History File of the IAB is not updated continuously, however, but at certain intervals. In general, this is done using files of employment notifications for one particular year, which were submitted 36, 18 or 6 months after the end of the reporting year (e.g. the 18-month file for 2013 can be created in July 2015 at the earliest). Notifications submitted more than three years late are not taken into account at the IAB, which means that a 36-month file shows a 100 % degree of completeness by definition. For generating the set of yearly BHP data for 1975-2017 it was possible to use 36-month files, for 2018 and 2019 18-month files and for 2020 (only) a 6-month file. It can be assumed that the number of establishments is slightly under-recorded for the years 2018 and 2019. A comparison of the 18- and 36-month files for the year 2017 shows that that in the last 18 months of the waiting period an additional 0.3% of establishments and 0.1% of employees were added. It can also be assumed that there are larger gaps for 2020, which makes it advisable to compare the 6- and 18-month files for 2019: for instance, the 18-month file contains 0.4% more employees than the 6-month file. At establishment level the notifications that were submitted late had a slightly stronger effect: after 18 months an additional 2.1% of the establishments are recorded.

## 4.4 Data on earnings

In 1984, a change was made in the employment notification procedure. From that time onwards, one-off payments of gross earned income were reported as part of the annual earnings subject to social security contributions, which leads to an increase in the average daily wage. In particular

the proportion of wages and salaries above the upper earnings limit increases considerably from that year onwards (cf. Bender et al. 1996).

### 4.5 Part-time employees

Especially in 1999, a significant increase in notifications of part-time employment can be observed. This is caused both by the actually observed increase in part-time work as well as by the fact that since 1999 employment notifications have generally been completed more correctly.

### 4.6 Change of the occupation code in 2011

Information on vocational training, the occupation/activity performed and the occupational status is transmitted by means of notifications made by the employer in accordance with the Data Collection and Transmission Regulation (DEÜV) using a so-called occupation code. Notifications for periods with an end date later than 30.11.2011 use the new Occupation Code 2010 (for further details see Bertat et al. 2013). The decision to switch to the new occupation code was made by the central organisations of the social security agencies as a number of facts could no longer be recorded in a way that was up-to-date and realistic using the Occupation Code 2003.

The following variables are affected by this change: working time, occupation, occupational status and educational and vocational qualification level. In addition, after the switch to the new occupation code, details are also available about whether an employment relationship is fixed-term and whether a person is employed by a temporary work agency to be hired out to other firms. The most important consequence is the switchover to a new occupational classification. Instead of the previous Classification of Occupations 1988 (Klassifikation der Berufe 1988 (KldB 1988), see Bundesanstalt für Arbeit 1988), the more highly differentiated Classification of Occupations 2010 (KldB 2010) (see Bundesagentur für Arbeit 2011a, 2011) is reported with the new occupation code.

In addition to the changes in the categories for education and occupation, it is to be noted that the new occupation code no longer records any information about the occupational status. Table 5 compares the contents of the new and the old occupation codes.

Moreover, there was a transitional period from December 2011 until May 2012 during which the verification programs of the notification procedure permitted the omission of information on the occupation codes. About 20% of the notifications for this period therefore have no valid information in the occupation code.

For the BHP, which contains reference-date-specific information for the reference date of 30.06, this switchover to the new occupation code means that the 2011 wave is based on notifications using both the old and the new occupation codes. Moreover, for many employees no information was available from the occupation code for 2011.

When compiling the BHP, one aim was to smooth out as far as possible the inconsistencies in the time series that were caused by the switch to the new occupation code and to replace missing values in the year 2011 using imputation procedures.

Table 5: Contents of the new and the old occupation codes

Contents	Values of old occupation code	Values of new occupation code
Occupation performed	Classification of Occupations 1988	Classification of Occupations 2010
0	(KldB 1988)	(KldB 2010)
Occupational status	Trainees/apprentices Unskilled employees Skilled workers Master craftsmen, foremen Home workers and freelance home workers	Not recorded
Part-time	Part-time employees working less	Full-time
	than 18 hours Part-time employees working 18	Part-time
	hours or more	
Education and vocational training	Lower/intermediate secondary school leaving certificate without completed vocational training Lower/intermediate secondary school leaving certificate with completed vocational training Upper secondary school leaving certificate without vocational training Upper secondary school leaving certificate with vocational training Upper secondary school leaving certificate with vocational training Degree from a university of applied sciences (Fachhochschule) University degree Education and training unknown, no statement possible	Not recorded
School education	Not recorded	None
(highest school		Lower secondary
qualification)		Intermediate school leaving
		certificate or equivalent school education
		Upper secondary school leaving
		certificate (general or subject-
		specific aptitude for higher
		education)
Vocational education and training (highest vocational qualification)	Not recorded	No vocational qualification Qualification from a recognised vocational training programme Master craftsman / technician – or equivalent qualification from a technical college Bachelor degree Diploma/Magister/Master's degree/ state examination Doctorate
Employment	Not recorded	Yes
relationship via		No
employment agency		

Contents	Values of old occupation code	Values of new occupation code
Fixed-term contract	Not recorded	Permanent Fixed-term

#### 4.6.1 Effects of the changeover

Both the old and the new occupation codes contain not only information about education and vocational training and on the occupation performed but also details on full-time and part-time employment. Whereas the values of the variables on education, vocational training and occupation have changed in the new code, working hours are still recorded according to the old definition. This means that a person is reported as working part-time when their working hours are less than the regular working hours laid down in the collective agreement or by the company. Only the distinction between "mini" and "midi" part-time (i.e., less or more than 18 hours) is dropped in the new occupation code.

After the introduction of the new occupation code, however, a considerable increase in part-time employment is observed. This can be put down to an updating effect: when the new occupation code was introduced employers obviously checked and, if necessary, updated the information they had reported so far (see Bertat et al. 2013). This suggests that part-time employment was under-recorded in the years prior to 2012.

The introduction of the new occupation code can also be seen to have had an effect on the BHP: whereas only 15% of employees were reported as working part-time in 2010, the percentage rose to 19% in 2012. The part-time rate among women rose from 26% in 2010 to 32% in 2012. These changes also affect the average daily wages for full-time employees reported in the BHP: whereas the average daily wage stood at 69 Euros in 2010, it was already 76 Euros in 2012. It is also noticeable that the share of establishments with no full-time employees increased from 40% in 2010 to 45% in 2012.

#### 4.6.2 Missing values in 2011

As mentioned above, from December 2011 until May 2012 there was a transitional period during which the occupation code could be left unfilled, which resulted in a substantial increase in the number of missing values. In the 2011 wave of the BHP the details in the following variables are therefore affected by this:

- Employees according to the Blossfeld classification of occupations: az\_bf\_agr, az\_bf\_emb, az\_bf\_edi, az\_bf\_evb, az\_bf\_qmb, az\_bf\_qdi, az\_bf\_qvb, az\_bf\_tec, az\_bf\_semi, az\_bf\_ing, az\_bf\_prof and az\_bf\_man
- Engineers and natural scientists: az\_ingnat
- Employees according to level of requirement: az\_niv1, az\_niv2, az\_niv3 and az\_niv4
- Agency workers: az\_leih
- Temporary employees: az\_bfr

It is possible to distinguish here between variables that could be generated only from information in the new occupation code ( $az_niv1$ ,  $az_niv2$ ,  $az_niv3$ ,  $az_niv4$ ,  $az_leih$ ,  $az_bfr$ ) and variables that were formed from both occupation codes by means of recoding (Blossfeld variables,  $az_nignat$ ).

In the case of the variables in the latter category, the missing values are restricted to the changeover phase. The new variables on level of task requirement, agency work and fixed-term contracts, on the other hand, have no valid values for the entire period before 2011.

The missing values are examined more closely below. The basis for this is all notifications in the BeH that include the reference date of 30.06.2011. We distinguish here between notifications that have no valid values for all of the variables listed above, and notifications that only have missing values for the new variables.

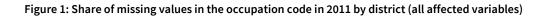
It can be seen that the missing values are not distributed randomly, but occur very differently from region to region. While there are hardly any unfilled occupation codes for Lower Saxony, missing values are more frequent in districts in southern Germany (see Figure 1 and Figure 2). Differences can also be seen in the individual sectors of the economy: whereas in real estate activities only 8% of the notifications have missing information in all variables, in the water supply sector the figure is 26% (see Table 6). The shares are correspondingly larger when the new variables are examined. Fluctuations in the values are also found if the missing values are analysed according to establishment size (see Table 7), but they are significantly smaller than the differences between the districts and sectors.

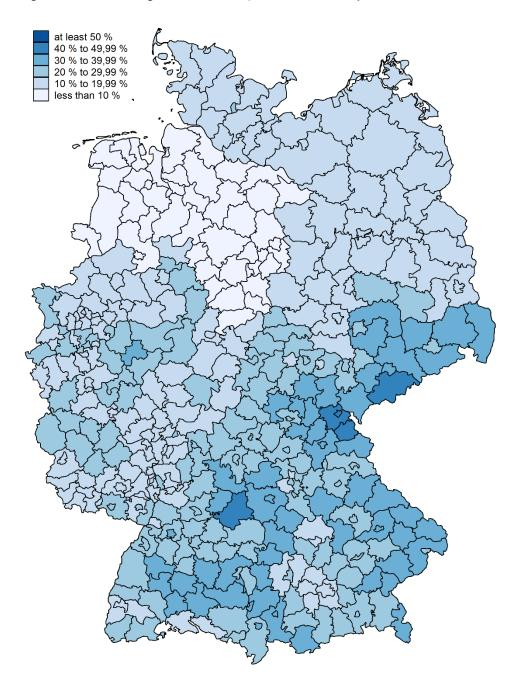
As the BHP only shows the total number of employees in individual groups, the missing values cannot be identified directly in the data. With regard to the variables of vocational education and vocational training and level of task requirement, it is recommendable to compare the total number of employees in the Blossfeld variables or the level of task requirement variables with the total number of employees ( $az_ges$ ). If discrepancies emerge here, it can be assumed that details on the occupation code were missing for some of the employees in the establishment<sup>5</sup>. A comparison of this kind is not possible for engineers and natural scientists, agency workers or employees on fixed-term contracts. It is therefore not recommended to use the variables  $az_ingnat$ ,  $az_ileih$  and  $az_ileih$  for analysing the 2011 wave.

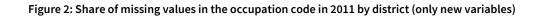
In principle, the variables on full-time and part-time employment and on education and vocational training are also affected by missing values. However, it was possible to eliminate these missing values to a large degree by means of imputation procedures (see Sections 3.1.6 and 3.1.4).

FDZ-Datenreport 03|2022

<sup>&</sup>lt;sup>5</sup> Whereas in the 2010 wave a difference between the total number of employees in the Blossfeld variables and the total number of employees could only be detected in 5% of all the establishments, the figure for 2011 is 42%.







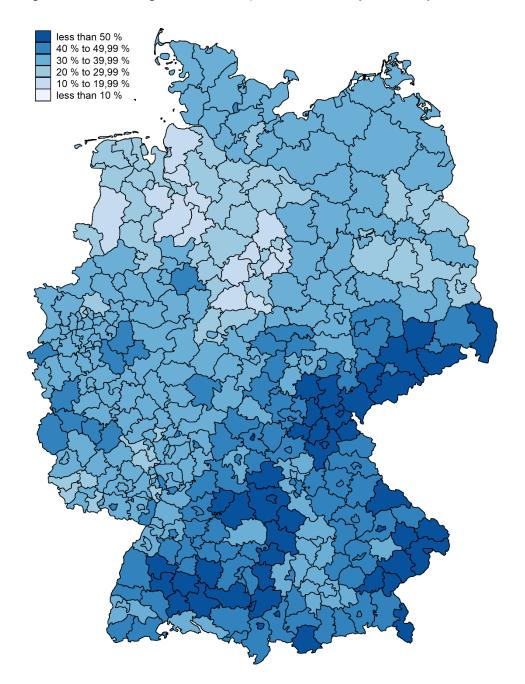


Table 6: Share of missing values in the occupation code in 2011 by sector

Sector	Share of missing values in all variables	Share of missing values in the new variables
Agriculture, hunting and forestry; fishing	21.02%	48.35%
Mining and quarrying	14.22%	26.88%
Manufacturing	24.03%	36.47%
Electricity and gas supply	15.96%	25.98%
Water supply etc.	26.26%	39.09%
Construction	21.39%	40.93%
Wholesale and retail trade; repair of motor vehicles	16.89%	35.06%
Transport and storage	19.44%	37.84%
Hotels and restaurants	15.15%	49.44%
Information and communication	11.70%	28.34%
Financial and insurance services	12.56%	22.50%
Real estate	8.08%	22.17%
Freelance, scientific and technical services	11.10%	27.70%
Other economic services	17.71%	47.04%
Public administration, defence, social security	19.82%	31.14%
Education	13.43%	36.28%
Health and social work	15.77%	31.87%
Art, entertainment, recreational activities	11.12%	39.58%
Other service activities	13.31%	31.42%
Private households	77.38%	90.55%
Extra-territorial organisations and bodies	32.98%	43.02%
Total	18.88%	36.82%

Source: BeH V10.00.00; reference date: 30.06.2011; own calculations

Table 7: Share of missing values in the occupation code in 2011 by establishment size

Number of employees in the establishment	Share of missing values in all variables	Share of missing values in the new variables
1-4	18.04%	38.17%
5-9	14.51%	35.16%
10-19	16.37%	36.74%
20-49	19.22%	38.66%
50-99	20.75%	39.27%
100-199	21.62%	39.11%
200-499	20.86%	36.49%
500 or more	16.76%	31.00%
Total	18.88%	36.82%

Source: BeH V10.00.00; reference date: 30.06.2011; own calculations

# 5 Description of the variables and characteristics

Frequency tables and overviews of the individual values and labels of the variables can be found in separate files on the FDZ website (see 8.3 in the Appendix).

## 5.1 Core dataset

#### 5.1.1 Establishment characteristics

#### 5.1.1.1 Establishment ID (bhp\_betnr)

Category	Description
Variable label	Establishment id
Variable name	bhp_betnr
Data type	numerical
Origin	generated variable
Detailed description	To make the data anonymous, the original establishment numbers
	allocated by the Federal Employment Agency are replaced by randomly
	generated, yet unambiguous establishment IDs. Further information on
	the allocation of establishment numbers and on the definition of an
	establishment can be found in Section 2.2.
	The artificial establishment ID may be used to merge the yearly data of the
	core dataset to create a panel dataset and to add the extension files and
	the file with the time-consistent classifications of economic activities to
	the sets of yearly data of the core dataset.
Sensitive variable	no

#### 5.1.1.2 Year of first appearance (grd\_dat)

Category	Description
Variable label	Date of first appearance
Variable name	grd_dat
Data type	date
Origin	ВеН
Detailed description	The variable states the precise date on which the respective
	establishment ID first appears in the BeH data. If an establishment
	number is first indicated after 1975 for western Germany, or after 1990 for
	eastern Germany, it can be presumed that the variable represents the year
	in which the establishment in question was founded. However, it could
	also be an older establishment that has been allocated a new
	establishment number after a change of ownership or legal form. The
	employment agencies also allocate new establishment numbers in some
	cases when parts of companies are outsourced (for more detailed
	information see Bundesagentur für Arbeit (2007: 9–11)). It is also possible
	that the establishment existed previously but had no employees covered
	by social security or from 1999 onwards also no marginal part-time
	employees.
	An establishment is not necessarily contained in the BHP in the year of its

Category	Description
	first appearance, as only the reference date of 30.06 is relevant for the
	BHP. If the establishment has no employees on this reference date in the
	year it was founded, it does not appear in the BHP.
	The first appearance of an establishment can be identified more precisely
	using the variable 'eintritt' in the Extension File 'entry and exit'.
	Further information on the allocation of establishment numbers and on
	the definition of an establishment can be found in Section 2.2.
Sensitive variable	no

#### 5.1.1.3 Year of last appearance (lzt\_dat)

Category	Description
Variable label	Date of last appearance
Variable name	lzt_dat
Data type	date
Origin	ВеН
Detailed description	The variable states the precise date on which the respective
	establishment ID appears in the BeH data for the last time. (cf. Bender et al. 1996).
	If the existence of an establishment number in the BHP ends before 2019,
	this could be a case of closure of the establishment. However, other
	possible causes are also a "random change of establishment number on
	change of ownership or legal form", an "outsourcing of parts of the
	company under a new number" or other administrative changes. For
	more detailed information, see Bender et al. 1996: 15f. and pp. 27–30 or
	Bundesagentur für Arbeit 2007: 9–11).
	An establishment is not necessarily contained in the BHP in the year of its last appearance, as only the reference date of 30.06 is relevant for the
	BHP. If the establishment has no employees on this reference date in the
	year of its closure, it does not appear in the BHP.
	The last appearance of an establishment can be identified more precisely
	using the variable 'austritt' in the Extension File 'entry and exit'.
	Further information on the allocation of establishment numbers and on
	the definition of an establishment can be found in Section 2.2.
Sensitive variable	no

## 5.1.1.4 District code (ao\_kreis)

Category	Description
Variable label	Place of work - district (Kreis)
Variable name	ao_kreis
Data type	Numerical
Hierarchy	Federal state   district
Origin	ВеН
Detailed description	The district code for the workplace originates from the BeH. Here, the district (urban district or rural district) in which the establishment is located is specified. The 5-digit district code contains the following: the first two digits refer to the code for the German federal state ( <i>Bundesland</i> , NUTS-1), the first to third digits refer to the administrative district ( <i>Regierungsbezirk</i> , NUTS-2) and the first to fifth digits the district ( <i>Kreis</i> , NUTS-3). In states with no administrative district, the third digit is 0.

Category	Description
	To ensure consistent regional allocations across the entire observation
	period, the district data were recoded to the territorial allocations as of
	31.12.2020, i.e., the allocation of an establishment location to a district in
	all calendar years is based on the boundaries existing as of 31.12.2020.
	As the district borders changed over time, without territorial allocation
	updates cases would arise in which the district code of the establishment
	location changes without the establishment having relocated.
Sensitive variable	yes
Notes	As a standard, only the German state (ao_bula) is made available as
	regional information.

#### 5.1.1.5 German state (ao\_bula)

у	Description
Variable label	Place of work - federal state (Bundesland)
Variable name	ao_bula
Data type	Numerical
Origin	ВеН
Detailed description	The variable indicates the German state in which the establishment is
	located. It is generated from the district code (ao_kreis). The first two
	digits of the district code indicate the federal state ( <i>Bundesland</i> , NUTS-1).
Sensitive variable	no

## 5.1.1.6 Classification of economic activities 73 (w73\_3)

Category	Description
Variable label	Classification of economic activities 73
Variable name	w73_3
Data type	Numerical
Hierarchy	Economic sector (1-digit code)   economic group (2-digit code)   economic
	class ( 3-digit code)
Origin	ВеН
Detailed description	This variable identifies the economic activity as a 3-digit code in
	accordance with the WS73 classification. The information is available
	from 1975 up to and including 2002.
	WS73 stands for the "Industrial Classification of Economic Activities for
	the Statistical Office of the Federal Employment Agency, 1973 Edition"
	(see Bundesanstalt für Arbeit 1973). 269 classes of activity are
	differentiated by means of a 3-digit code, whereby the first digit defines
	the economic sector, of a total of 10, and the first two digits together
	determine the respective group, of a total of 95. Only one code may be
	allocated to each establishment. Establishments are assigned to the
	relevant economic class on the basis of their institutional orientation. The
	assignment of an establishment to an economic class may change over
	time, however.
Sensitive variable	no

#### 5.1.1.7 Classification of economic activities 93, groups (w93\_3)

Category	Description
Variable label	Classification of economic activities 93, groups
Variable name	w93_3
Data type	Numerical

Category	Description
Hierarchy	Economic section (1-digit code)   Economic division (2-digit code)
	Economic group (3-digit code)   Economic class (4-digit code)   Economic
	sub-class (5-digit code)
Origin	ВеН
Detailed description	This variable identifies the economic activity as a 3-digit code in
	accordance with the WZ93 classification. The information is available
	from 1999 up to and including 2003. WZ93 stands for the "Industrial
	Classification of Economic Activities for the Statistical Office of the
	Federal Employment Agency, 1993 Edition" (see Bundesanstalt für Arbeit
	1996). The WZ93 is based on the statistical system of economic activities
	in the European Community, NACE Rev.1 ("Nomenclature génerale des
	activités économiques dans les communautés européennes"),which has
	four structural levels, the first two of which are based in turn on the
	international standard ISIC Rev.3 ("International Standard Industrial
	Classification of All Economic Activities").
	Only one code may be allocated to each establishment; the classification
	can be used in its full depth structure, or in a shortened form as
	necessary. If an establishment operates in various different economic
	areas, the main economic activity, i.e. the economic focus, has to be
	established.
	The assignment of an establishment to an economic class may change
	over time, however.
Sensitive variable	no

#### 5.1.1.8 Classification of economic activities 93, sub-classes (w93\_5)

Category	Description
Variable label	Classification of economic activities 93, sub-classes
Variable name	w93_5
Data type	Numerical
Hierarchy	Economic section (1-digit code)   Economic division (2-digit code)
	Economic group (3-digit code)   Economic class (4-digit code)   Economic
	sub-class (5-digit code)
Origin	ВеН
Detailed description	This variable identifies the economic activity as a 5-digit code in
	accordance with the WS93 classification. The information is available
	from 1999 up to and including 2003. WZ93 stands for the "Industrial
	Classification of Economic Activities for the Statistical Office of the
	Federal Employment Agency, 1993 Edition" (see Bundesanstalt für Arbeit
	1996). The WZ93 is based on the statistical system of economic activities
	in the European Community, NACE Rev.1 ("Nomenclature génerale des
	activités économiques dans les communautés européennes"),which has
	four structural levels, the first two of which are based in turn on the
	international standard ISIC Rev.3 ("International Standard Industrial
	Classification of All Economic Activities").
	Only one code may be allocated to each establishment; the classification
	can be used in its full depth structure, or in a shortened form as
	necessary. If an establishment operates in various different economic
	areas, the main economic activity, i.e. the economic focus, has to be
	established.

Category	Description
	The assignment of an establishment to an economic class may change
	over time, however.
Sensitive variable	no
Notes	The 3-digit classification of economic activities (w93_3) is made available
	as a standard.

# 5.1.1.9 Classification of economic activities 03, groups (w03\_3)

Category	Description
Variable label	Classification of economic activities 03, groups
Variable name	w03_3
Data type	Numerical
Hierarchy	Economic section (1-digit code)   Economic division (2-digit code)
	Economic group (3-digit code)   Economic class (4-digit code)   Economic
	sub-class (5-digit code)
Origin	ВеН
Detailed description	This variable identifies the economic activity as a 3-digit code in
	accordance with the WZ03 classification. The information is available
	from 2003 up to and including 2008. WZ03 stands for the "Industrial
	Classification of Economic Activities, 2003 Edition" of the Federal
	Statistical Office (see Statistisches Bundesamt 2003). Like the WZ93, the
	WZ03 is based on the statistical system of economic activities in the
	European Community, NACE Rev.1 (for more information on NACE Rev. 1
	see variable description w93_3, w93_5). The Classifications of Economic
	Activities have been updated, whereby the structure of WZ93 has largely
	been retained.
	Only one code may be allocated to each establishment; the classification
	can be used in its full depth structure, or in a shortened form as
	necessary. If an establishment operates in various different economic
	areas, the main economic activity, i.e. the economic focus, has to be
	established.
	The assignment of an establishment to an economic class may change
	over time, however.
Sensitive variable	no

## 5.1.1.10 Classification of economic activities 03, sub-classes (w03\_5)

Category	Description
Variable label	Classification of economic activities 03, sub-classes
Variable name	w03_5
Data type	Numerical
Hierarchy	Economic section (1-digit code)   Economic division (2-digit code)
	Economic group (3-digit code)   Economic class (4-digit code)   Economic
	sub-class (5-digit code)
Origin	ВеН
Detailed description	This variable identifies the economic activity as a 5-digit code in
	accordance with the WZ03 classification. The information is available
	from 2003 up to and including 2008. WZ03 stands for the "Industrial
	Classification of Economic Activities, 2003 Edition" of the Federal
	Statistical Office (see Statistisches Bundesamt 2003). Like the WZ93, the
	WZ03 is based the statistical system of economic activities in the

Category	Description
	European Community, NACE Rev.1 (for more information on NACE Rev. 1 see variable description w93_3, w93_5). The Classifications of Economic Activities have been updated, whereby the structure of WZ93 has largely been retained.  Only one code may be allocated to each establishment; the classification can be used in its full depth structure, or in a shortened form as necessary. If an establishment operates in various different economic areas, the main economic activity, i.e. the economic focus, has to be established.  The assignment of an establishment to an economic class may change over time, however.
Sensitive variable	Yes
Notes	The 3-digit classification of economic activities (w03_3) is made available as a standard.

## 5.1.1.11 Classification of economic activities 08, groups (w08\_3)

Category	Description
Variable label	Classification of economic activities 08, groups
Variable name	w08_3
Data type	Numerical
Hierarchy	Economic section (1-digit code)   Economic division (2-digit code)
	Economic group (3-digit code)   Economic class (4-digit code)   Economic
	sub-class (5-digit code)
Origin	ВеН
Detailed description	This variable identifies the economic activity as a 3-digit code in
	accordance with the WZ08 classification. The information is available
	from 2008 onwards. WZ08 stands for the "Industrial Classification of
	Economic Activities, 2008 Edition" of the Federal Statistical Office (see
	Statistisches Bundesamt 2009). The WZ08 is based on the statistical
	system of economic activities in the European Community, NACE Rev.2.
	Only one code may be allocated to each establishment; the classification
	can be used in its full depth structure, or in a shortened form as
	necessary. If an establishment operates in various different economic
	areas, the main economic activity, i.e. the economic focus, has to be
	established.
	The assignment of an establishment to an economic class may change
	over time, however.
Sensitive variable	No

## 5.1.1.12 Classification of economic activities 08, sub-classes (w08\_5)

Category	Description
Variable label	Classification of economic activities 08, sub-classes
Variable name	w08_5
Data type	Numerical
Hierarchy	Economic section (1-digit code)   Economic division (2-digit code)
	Economic group (3-digit code)   Economic class (4-digit code)   Economic
	sub-class (5-digit code)
Origin	ВеН

Category	Description
Detailed description	This variable identifies the economic activity as a 5-digit code in
	accordance with the WZ08 classification. The information is available
	from 2008 onwards. WZ08 stands for the "Industrial Classification of
	Economic Activities, 2008 Edition" of the Federal Statistical Office (see
	Statistisches Bundesamt 2009). The WZ08 is based on the statistical
	system of economic activities in the European Community, NACE Rev.2.
	Only one code may be allocated to each establishment; the classification
	can thus be used in its full depth structure, or in a shortened form as
	necessary. If an establishment operates in various different economic
	areas, the main economic activity, i.e. the economic focus, has to be
	established.
	The assignment of an establishment to an economic class may change
	over time, however.
Sensitive variable	Yes
Notes	The 3-digit classification of economic activities (w08_3) is made available
	as a standard.

## 5.1.2 General employment structure

## 5.1.2.1 No. employees (az\_ges)

Category	Description
Variable label	No. employees total
Variable name	az_ges
Data type	Numerical
Origin	ВеН
Detailed description	This variable contains the number of employees of an establishment for whom a social security notification exists on 30 June of a year. Since the introduction of the new employment notification regulations in 1999, marginal part-time employees have also been included. The variable dormant employment relationships is not included (average daily wage = 0).
Sensitive variable	No

## 5.1.2.2 No. female employees (az\_f)

Category	Description
Variable label	No. female employees
Variable name	az_f
Data type	Numerical
Origin	ВеН
Detailed description	This variable contains the number of female employees in an
	establishment.
Sensitive variable	No
Notes	The gender is determined at individual level by comparing information
	from different sources (e.g. social security notifications, jobseeker
	registration at the BA). The aim is to determine a person's gender
	consistently across all sources. In a few exceptional cases this is incorrect
	due to errors in data preparation.
	The number of males is not included in the BHP but can be calculated by
	the user (see Section 3.10).

#### 5.1.2.3 No. regular workers (az\_reg)

Category	Description
Variable label	No. regular workers
Variable name	az_reg
Data type	Numerical
Origin	ВеН
Detailed description	The variable contains the number of workers in the establishment who are reported with the person group codes 101, 113, 114, 140 and 143. Further information on the person group code can be found in the Appendix (Section 8.2).
Sensitive variable	No
Notes	The number of "other workers" is not included in the BHP but can be calculated by the user (see Section 3.10).

#### 5.1.2.4 No. marginal part-time workers (az\_gf)

Category	Description
Variable label	No. marginal part-time workers
Variable name	az_gf
Data type	Numerical
Origin	ВеН
Detailed description	The number of marginal part-time employees is generated from the person group code – values 109 and 209. Further information on the person group code can be found in the Appendix (Section 8.2). This variable only contains valid values in the dataset since 1999 as people in marginal part-time employment were only integrated into the social
Consitivo variable	security notification procedure from that year onwards.
Sensitive variable	No
Notes	The number of "other workers" is not included in the BHP but can be
	calculated by the user (see Section 3.10).

## 5.1.2.5 No. trainees/apprentices (az\_azubi)

Category	Description
Variable label	No. trainees/apprentices
Variable name	az_azubi
Data type	Numerical
Origin	ВеН
Detailed description	The variable contains all employees who are identified as trainees/
	apprentices in the person group code (102, 121, 122, 141, 144). Further
	information on the person group code can be found in the Appendix
	(Section 8.2).
Sensitive variable	No
Notes	As this person group has only been reported since 1999, the variable was
	generated artificially for the time before 1999. Inconsistencies may occur
	in the time series here.
	The number of "other workers" is not included in the BHP but can be
	calculated by the user (see Section 3.10).

#### 5.1.2.6 No. employees in partial retirement (az\_atz)

Category	Description
Variable label	No. employees in partial retirement

Category	Description
Variable name	az_atz
Data type	Numerical
Origin	ВеН
Detailed description	The variable contains the number of employees in the establishment who are reported with the person group codes 103 and 142. Further information on the person group code can be found in the Appendix (Section 8.2). Partial retirement was introduced in Germany in 1989 and the statutory provisions were amended again as of 01.08.1996. A considerable increase in the number of individuals in partial retirement can therefore be seen in the data from 1997 onwards.
Sensitive variable	No
Notes	The number of "other workers" is not included in the BHP but can be calculated by the user (see Section 3.10).

## 5.1.2.7 No. full-time (regular workers + others) (az\_vz)

Category	Description
Variable label	No. full-time (regular workers + others)
Variable name	az_vz
Data type	Numerical
Origin	ВеН
Detailed description	The variable contains the number of individuals in the establishment who are reported with the person group codes 101, 140, 143, 105, 106, 112, 113, 114, 118, 119, 120, 149, 201, 203, 205, 999 and YYY and as full-time employees. Further information on the person group code can be found in the Appendix (Section 8.2) and information on the definition of full-time and part-time employment in Section 3.1.6. This means that trainees/apprentices and people in marginal part-time employment or in partial retirement are not taken into account.
Sensitive variable	No

## 5.1.2.8 No. part-time (regular workers + others) (az\_tz)

Category	Description
Variable label	No. part-time (regular workers + others)
Variable name	az_tz
Data type	Numerical
Origin	ВеН
Detailed description	The variable contains the number of individuals in the establishment who are reported with the person group codes 101, 140, 143, 105, 106, 112, 113, 114, 118, 119, 120, 149, 201, 203, 205, 999 and YYY and as part-time employees. Further information on the person group code can be found in the Appendix (Section 8.2) and information on the definition of full-time and part-time employment in Section 3.1.6. This means that trainees/apprentices and people in marginal part-time employment or in partial retirement are not taken into account.
Sensitive variable	No

#### 5.1.2.9 No. full-time female employees (az\_f\_vz)

Category	Description
Variable label	No. full-time female employees
Variable name	az_f_vz

Category	Description
Data type	Numerical
Origin	ВеН
Detailed description	The variable contains the number of females in the establishment who are reported with the person group codes 101, 140, 143, 105, 106, 112, 113, 114, 118, 119, 120, 149, 201, 203, 205, 999 and YYY and as full-time employees. Further information on the person group code can be found in the Appendix (Section 8.2) and information on the definition of full-time and part-time employment in Section 3.1.6. This means that trainees/apprentices and people in marginal part-time employment or in partial retirement are not taken into account.
Sensitive variable	No
Notes	The number of full-time male employees is not included in the BHP but
	can be calculated by the user (see Section 3.10).

#### 5.1.2.10 No. part-time female employees (az\_f\_tz)

Category	Description
Variable label	No. part-time female employees
Variable name	az_f_tz
Data type	Numerical
Origin	ВеН
Detailed description	The variable contains the number of females in the establishment who are reported with the person group codes 101, 140, 143, 105, 106, 112, 113, 114, 118, 119, 120, 149, 201, 203, 205, 999 and YYY and as part-time employees. Further information on the person group code can be found in the Appendix (Section 8.2) and information on the definition of full-time and part-time employment in Section 3.1.6. This means that trainees/apprentices and people in marginal part-time employment or in partial retirement are not taken into account.
Sensitive variable	no
Notes	The number of part-time male employees is not included in the BHP but can be calculated by the user (see Section 3.10).

#### 5.1.2.11 No. full-time regular workers (az reg vz)

Category	Description
Variable label	No. full-time regular workers
Variable name	az_reg_vz
Data type	Numerical
Origin	ВеН
Detailed description	The variable contains the number of individuals in the establishment who are reported with the person group codes 101, 113, 114, 140 and 143 and as full-time employees. Further information on the person group code can be found in the Appendix (Section 8.2) and information on the definition of full-time and part-time employment in Section 3.1.6.
Sensitive variable	no

# 5.1.3 Structure of employees by educational and vocational qualifications

#### 5.1.3.1 No. unskilled employees (az\_gq)

Category	Description
Variable label	No. unskilled employees

Category	Description
Variable name	az_gq
Data type	Numerical
Origin	ВеН
Detailed description	This variable encompasses all employees of an establishment who have a
	low skill level, i.e. individuals with a lower secondary, intermediate
	secondary or upper secondary school leaving certificate but no vocational
	qualifications.
	In order to replace missing values and to obtain a time-consistent
	classification, the details on educational and vocational qualifications in
	the underlying data on individuals were recoded and corrected (see
	Section 3.1.4).
Sensitive variable	no
Notes	The number of employees with unknown qualifications is not included in
	the BHP but can be calculated by the user (see Section 3.10).

### 5.1.3.2 No. qualified employees (az\_mq)

Category	Description
Variable label	No. qualified employees
Variable name	az_mq
Data type	Numerical
Origin	ВеН
Detailed description	This variable encompasses all employees of an establishment who have a medium skill level, i.e. individuals with a lower secondary, intermediate secondary or upper secondary school leaving certificate and a vocational qualification.  In order to replace missing values and to obtain a time-consistent classification, the details on educational and vocational qualifications in the underlying data on individuals were recoded and corrected (see Section 3.1.4).
Sensitive variable	no
Notes	The number of employees with unknown qualifications is not included in the BHP but can be calculated by the user (see Section 3.10).

## 5.1.3.3 No. highly qualified employees (az\_hq)

Category	Description
Variable label	No. highly qualified employees
Variable name	az_hq
Data type	Numerical
Origin	ВеН
Detailed description	This variable encompasses all employees of an establishment who have a
	degree from a university of applied sciences (Fachhochschule) or a
	university.
	In order to replace missing values and to obtain a time-consistent
	classification, the details on educational and vocational qualifications in
	the underlying data on individuals were recoded and corrected (see
	Section 3.1.4).
Sensitive variable	No
Notes	The number of employees with unknown qualifications is not included in
	the BHP but can be calculated by the user (see Section 3.10).

## 5.1.3.4 No. full-time and unskilled employees (az\_gq\_vz)

Category	Description
Variable label	No. full-time and unskilled employees
Variable name	az_gq_vz
Data type	Numerical
Origin	ВеН
Detailed description	This variable encompasses all full-time employees of an establishment
	who have a low skill level, i.e. individuals with a lower secondary,
	intermediate secondary or upper secondary school leaving certificate but no vocational qualifications.
	In order to replace missing values and to obtain a time-consistent
	classification, the details on educational and vocational qualifications in
	the underlying data on individuals were recoded and corrected (see
	Section 3.1.4).
	Individuals who are reported with the person group codes 101, 140, 143,
	105, 106, 112, 113, 114, 118, 119, 120, 149, 201, 203, 205, 999 and YYY and
	as full-time employees are counted as full-time employees. Further
	information on the person group code can be found in the Appendix
	(Section 8.2) and information on the definition of full-time and part-time
	employment in Section 3.1.6. This means that trainees/apprentices and
	people in marginal part-time employment or in partial retirement are not
	taken into account.
Sensitive variable	No
Notes	The number of full-time employees with unknown qualifications is not
	included in the BHP but can be calculated by the user (see Section 3.10).

## 5.1.3.5 No. full-time and qualified employees (az\_mq\_vz)

Category	Description
Variable label	No. full-time and qualified employees
Variable name	az_mq_vz
Data type	Numerical
Origin	ВеН
Detailed description	This variable encompasses all full-time employees of an establishment who have a medium skill level, i.e. individuals with a lower secondary, intermediate secondary or upper secondary school leaving certificate and a vocational qualification.  In order to replace missing values and to obtain a time-consistent classification, the details on educational and vocational qualifications in the underlying data on individuals were recoded and corrected (see Sections 3.1.4)  Individuals who are reported with the person group codes 101, 140, 143, 105, 106, 112, 113, 114, 118, 119, 120, 149, 201, 203, 205, 999 and YYY and as full-time employees are counted as full-time employees. Further information on the person group code can be found in the Appendix (Section 8.2) and information on the definition of full-time and part-time employment in Section 3.1.6. This means that trainees/apprentices and people in marginal part-time employment or in partial retirement are not taken into account.
Sensitive variable	No

Category	Description
Notes	The number of full-time employees with unknown qualifications is not
	included in the BHP but can be calculated by the user (see Section 3.10).

## 5.1.3.6 No. full-time and highly qualified employees (az\_hq\_vz)

Category	Description
Variable label	No. full-time and highly qualified employees
Variable name	az_hq_vz
Data type	Numerical
Origin	ВеН
Detailed description	This variable encompasses all full-time employees of an establishment who have a degree from a university of applied sciences (Fachhochschule) or a university.  In order to replace missing values and to obtain a time-consistent classification, the details on educational and vocational qualifications in the underlying data on individuals were recoded and corrected (see Section 3.1.4).  Individuals who are reported with the person group codes 101, 140, 143, 105, 106, 112, 113, 114, 118, 119, 120, 149, 201, 203, 205, 999 and YYY and as full-time employees are counted as full-time employees. Further information on the person group code can be found in the Appendix (Section 8.2) and information on the definition of full-time and part-time employment in Section 3.1.6. This means that trainees/apprentices and people in marginal part-time employment or in partial retirement are not taken into account.
Sensitive variable	No
Notes	The number of full-time employees with unknown qualifications is not included in the BHP but can be calculated by the user (see Section 3.10).

## 5.1.4 Employee age structure

#### 5.1.4.1 No. employees aged 15–19 (az\_15\_19)

Category	Description
Variable label	No. employees aged 15-19
Variable name	az_15_19
Data type	Numerical
Origin	ВеН
Detailed description	This variable contains the number of employees in the establishment who are aged between 15 and 19.  The age is calculated from the date of birth. It is recalculated for every cross-section as of the reference date of 30.06 of the respective year.
Sensitive variable	No

## 5.1.4.2 No. employees aged 20-24 (az\_20\_24)

Description
No. employees aged 20-24
az_20_24
Numerical
ВеН
This variable contains the number of employees in the establishment who are aged between 20 and 24.

Category	Description
	The age is calculated from the date of birth. It is recalculated for every
	cross-section as of the reference date of 30.06 of the respective year.
Sensitive variable	No

#### 5.1.4.3 No. employees aged 25–29 (az\_25\_29)

Category	Description
Variable label	No. employees aged 25-29
Variable name	az_25_29
Data type	Numerical
Origin	ВеН
Detailed description	This variable contains the number of employees in the establishment who are aged between 25 and 29.  The age is calculated from the date of birth. It is recalculated for every cross-section as of the reference date of 30.06 of the respective year.
Sensitive variable	No

## 5.1.4.4 No. employees aged 30–34 (az\_30\_34)

Category	Description
Variable label	No. employees aged 30-34
Variable name	az_30_34
Data type	Numerical
Origin	ВеН
Detailed description	This variable contains the number of employees in the establishment who are aged between 30 and 34.  The age is calculated from the date of birth. It is recalculated for every cross-section as of the reference date of 30.06 of the respective year.
Sensitive variable	No

#### 5.1.4.5 No. employees aged 35–39 (az\_35\_39)

Category	Description
Variable label	No. employees aged 35-39
Variable name	az_35_39
Data type	Numerical
Origin	ВеН
Detailed description	This variable contains the number of employees in the establishment who are aged between 35 and 39.  The age is calculated from the date of birth. It is recalculated for every cross-section as of the reference date of 30.06 of the respective year.
Sensitive variable	No

## 5.1.4.6 No. employees aged 40-44 (az\_40\_44)

Category	Description
Variable label	No. employees aged 40-44
Variable name	az_40_44
Data type	Numerical
Origin	ВеН
Detailed description	This variable contains the number of employees in the establishment who are aged between 40 and 44.  The age is calculated from the date of birth. It is recalculated for every cross-section as of the reference date of 30.06 of the respective year.

Category	Description
Sensitive variable	No

## 5.1.4.7 No. employees aged 45-49 (az\_45\_49)

Category	Description
Variable label	No. employees aged 45-49
Variable name	az_45_49
Data type	Numerical
Origin	ВеН
Detailed description	This variable contains the number of employees in the establishment who are aged between 45 and 49.  The age is calculated from the date of birth. It is recalculated for every cross-section as of the reference date of 30.06 of the respective year.
Sensitive variable	No

## 5.1.4.8 No. employees aged 50-54 (az\_50\_54)

Category	Description
Variable label	No. employees aged 50-54
Variable name	az_50_54
Data type	Numerical
Origin	ВеН
Detailed description	This variable contains the number of employees in the establishment who are aged between 50 and 54.  The age is calculated from the date of birth. It is recalculated for every cross-section as of the reference date of 30.06 of the respective year.
Sensitive variable	No

### 5.1.4.9 No. employees aged 55-59 (az\_55\_59)

Category	Description
Variable label	No. employees aged 55-59
Variable name	az_55_59
Data type	Numerical
Origin	ВеН
Detailed description	This variable contains the number of employees in the establishment who are aged between 55 and 59.  The age is calculated from the date of birth. It is recalculated for every cross-section as of the reference date of 30.06 of the respective year.
Sensitive variable	No

#### 5.1.4.10 No. employees aged 60-64 (az\_60\_64)

Category	Description
Variable label	No. employees aged 60-64
Variable name	az_60_64
Data type	Numerical
Origin	ВеН
Detailed description	This variable contains the number of employees in the establishment who are aged between 60 and 64.  The age is calculated from the date of birth. It is recalculated for every cross-section as of the reference date of 30.06 of the respective year.
Sensitive variable	No

#### 5.1.4.11 No. employees aged 65 and older (az\_ab65)

Category	Description
Variable label	No. employees aged 65 and older
Variable name	az_ab65
Data type	Numerical
Origin	ВеН
Detailed description	This variable contains the number of employees in the establishment who are aged 65 or above.  The age is calculated from the date of birth. It is recalculated for every cross-section as of the reference date of 30.06 of the respective year.
Sensitive variable	No

## 5.1.4.12 No. full-time employees aged 15–19 (az\_15\_19\_vz)

Category	Description
Variable label	No. full-time employees aged 15-19
Variable name	az_15_19_vz
Data type	Numerical
Origin	ВеН
Detailed description	This variable contains the number of full-time employees in the
	establishment who are aged between 15 and 19.
	The age is calculated from the date of birth. It is recalculated for every
	cross-section as of the reference date of 30.06 of the respective year.
	Individuals who are reported with the person group codes 101, 140, 143,
	105, 106, 112, 113, 114, 118, 119, 120, 149, 201, 203, 205, 999 and YYY and
	as full-time employees are counted as full-time employees. Further
	information on the person group code can be found in the Appendix
	(Section 8.2) and information on the definition of full-time and part-time
	employment in Section 3.1.6. This means that trainees/apprentices and
	people in marginal part-time employment or in partial retirement are not
	taken into account.
Sensitive variable	No

## 5.1.4.13 No. full-time employees aged 20–24 (az\_20\_24\_vz)

Category	Description
Variable label	No. full-time employees aged 20-24
Variable name	az_20_24_vz
Data type	Numerical
Origin	ВеН
Detailed description	This variable contains the number of full-time employees in the
	establishment who are aged between 20 and 24.
	The age is calculated from the date of birth. It is recalculated for every
	cross-section as of the reference date of 30.06 of the respective year.
	Individuals who are reported with the person group codes 101, 140, 143,
	105, 106, 112, 113, 114, 118, 119, 120, 149, 201, 203, 205, 999 and YYY and
	as full-time employees are counted as full-time employees. Further
	information on the person group code can be found in the Appendix
	(Section 8.2) and information on the definition of full-time and part-time
	employment in Section 3.1.6. This means that trainees/apprentices and
	people in marginal part-time employment or in partial retirement are not
	taken into account.

#### 5.1.4.14 No. full-time employees aged 25–29 (az\_25\_29\_vz)

Category	Description
Variable label	No. full-time employees aged 25-29
Variable name	az_25_29_vz
Data type	Numerical
Origin	ВеН
Detailed description	This variable contains the number of full-time employees in the
	establishment who are aged between 25 and 29.
	The age is calculated from the date of birth. It is recalculated for every
	cross-section as of the reference date of 30.06 of the respective year.
	Individuals who are reported with the person group codes 101, 140, 143,
	105, 106, 112, 113, 114, 118, 119, 120, 149, 201, 203, 205, 999 and YYY and
	as full-time employees are counted as full-time employees. Further
	information on the person group code can be found in the Appendix
	(Section 8.2) and information on the definition of full-time and part-time
	employment in Section 3.1.6. This means that trainees/apprentices and
	people in marginal part-time employment or in partial retirement are not
	taken into account.
Sensitive variable	No

#### 5.1.4.15 No. full-time employees aged 30–34 (az\_30\_34\_vz)

Category	Description
Variable label	No. full-time employees aged 30-34
Variable name	az_30_34_vz
Data type	Numerical
Origin	ВеН
Detailed description	This variable contains the number of full-time employees in the establishment who are aged between 30 and 34.  The age is calculated from the date of birth. It is recalculated for every cross-section as of the reference date of 30.06 of the respective year. Individuals who are reported with the person group codes 101, 140, 143, 105, 106, 112, 113, 114, 118, 119, 120, 149, 201, 203, 205, 999 and YYY and as full-time employees are counted as full-time employees. Further information on the person group code can be found in the Appendix (Section 8.2) and information on the definition of full-time and part-time employment in Section 3.1.6. This means that trainees/apprentices and
Consitius variable	people in marginal part-time employment or in partial retirement are not taken into account.
Sensitive variable	No

#### 5.1.4.16 No. full-time employees aged 35–39 (az\_35\_39\_vz)

Category	Description
Variable label	No. full-time employees aged 35-39
Variable name	az_35_39_vz
Data type	Numerical
Origin	ВеН
Detailed description	This variable contains the number of full-time employees in the
	establishment who are aged between 35 and 39.

Category	Description
	The age is calculated from the date of birth. It is recalculated for every
	cross-section as of the reference date of 30.06 of the respective year.
	Individuals who are reported with the person group codes 101, 140, 143,
	105, 106, 112, 113, 114, 118, 119, 120, 149, 201, 203, 205, 999 and YYY and
	as full-time employees are counted as full-time employees. Further
	information on the person group code can be found in the Appendix
	(Section 8.2) and information on the definition of full-time and part-time
	employment in Section 3.1.6. This means that trainees/apprentices and
	people in marginal part-time employment or in partial retirement are not
	taken into account.
Sensitive variable	No

## 5.1.4.17 No. full-time employees aged 40–44 (az\_40\_44\_vz)

Category	Description
Variable label	No. full-time employees aged 40-44
Variable name	az_40_44_vz
Data type	Numerical
Origin	ВеН
Detailed description	This variable contains the number of full-time employees in the
	establishment who are aged between 40 and 44.
	The age is calculated from the date of birth. It is recalculated for every
	cross-section as of the reference date of 30.06 of the respective year.
	Individuals who are reported with the person group codes 101, 140, 143,
	105, 106, 112, 113, 114, 118, 119, 120, 149, 201, 203, 205, 999 and YYY and
	as full-time employees are counted as full-time employees. Further
	information on the person group code can be found in the Appendix
	(Section 8.2) and information on the definition of full-time and part-time
	employment in Section 3.1.6. This means that trainees/apprentices and
	people in marginal part-time employment or in partial retirement are not
	taken into account.
Sensitive variable	No

## 5.1.4.18 No. full-time employees aged 45–49 (az\_45\_49\_vz)

Category	Description
Variable label	No. full-time employees aged 45-49
Variable name	az_45_49_vz
Data type	Numerical
Origin	ВеН
Detailed description	This variable contains the number of full-time employees in the
	establishment who are aged between 45 and 49.
	The age is calculated from the date of birth. It is recalculated for every
	cross-section as of the reference date of 30.06 of the respective year.
	Individuals who are reported with the person group codes 101, 140, 143,
	105, 106, 112, 113, 114, 118, 119, 120, 149, 201, 203, 205, 999 and YYY and
	as full-time employees are counted as full-time employees. Further
	information on the person group code can be found in the Appendix
	(Section 8.2) and information on the definition of full-time and part-time
	employment in Section 3.1.6. This means that trainees/apprentices and
	people in marginal part-time employment or in partial retirement are not
	taken into account.

Category	Description
Sensitive variable	No

## 5.1.4.19 No. full-time employees aged 50-54 (az\_50\_54\_vz)

Category	Description
Variable label	No. full-time employees aged 50-54
Variable name	az_50_54_vz
Data type	Numerical
Origin	ВеН
Detailed description	This variable contains the number of full-time employees in the
	establishment who are aged between 50 and 54.
	The age is calculated from the date of birth. It is recalculated for every
	cross-section as of the reference date of 30.06 of the respective year.
	Individuals who are reported with the person group codes 101, 140, 143,
	105, 106, 112, 113, 114, 118, 119, 120, 149, 201, 203, 205, 999 and YYY and
	as full-time employees are counted as full-time employees. Further
	information on the person group code can be found in the Appendix
	(Section 8.2) and information on the definition of full-time and part-time
	employment in Section 3.1.6. This means that trainees/apprentices and
	people in marginal part-time employment or in partial retirement are not
	taken into account.
Sensitive variable	No

## 5.1.4.20 No. full-time employees aged 55–59 (az\_55\_59\_vz)

Category	Description
Variable label	No. full-time employees aged 55-59
Variable name	az_55_59_vz
Data type	Numerical
Origin	ВеН
Detailed description	This variable contains the number of full-time employees in the
	establishment who are aged between 55 and 59.
	The age is calculated from the date of birth. It is recalculated for every
	cross-section as of the reference date of 30.06 of the respective year.
	Individuals who are reported with the person group codes 101, 140, 143,
	105, 106, 112, 113, 114, 118, 119, 120, 149, 201, 203, 205, 999 and YYY and
	as full-time employees are counted as full-time employees. Further
	information on the person group code can be found in the Appendix
	(Section 8.2) and information on the definition of full-time and part-time
	employment in Section 3.1.6. This means that trainees/apprentices and
	people in marginal part-time employment or in partial retirement are not
	taken into account.
Sensitive variable	No

## 5.1.4.21 No. full-time employees aged 60-64 (az\_60\_64\_vz)

Category	Description
Variable label	No. full-time employees aged 60-64
Variable name	az_60_64_vz
Data type	Numerical
Origin	ВеН
Detailed description	This variable contains the number of full-time employees in the
	establishment who are aged between 60 and 64.

Category	Description
	The age is calculated from the date of birth. It is recalculated for every
	cross-section as of the reference date of 30.06 of the respective year.
	Individuals who are reported with the person group codes 101, 140, 143,
	105, 106, 112, 113, 114, 118, 119, 120, 149, 201, 203, 205, 999 and YYY and
	as full-time employees are counted as full-time employees. Further
	information on the person group code can be found in the Appendix
	(Section 8.2) and information on the definition of full-time and part-time
	employment in Section 3.1.6. This means that trainees/apprentices and
	people in marginal part-time employment or in partial retirement are not
	taken into account.
Sensitive variable	No

## 5.1.4.22 No. full-time employees aged 65 and older (az\_ab65\_vz)

Category	Description
Variable label	No. full-time employees aged 65 and older
Variable name	az_ab65_vz
Data type	Numerical
Origin	ВеН
Detailed description	This variable contains the number of full-time employees in the
	establishment who are aged 65 or above.
	The age is calculated from the date of birth. It is recalculated for every
	cross-section as of the reference date of 30.06 of the respective year.
	Individuals who are reported with the person group codes 101, 140, 143,
	105, 106, 112, 113, 114, 118, 119, 120, 149, 201, 203, 205, 999 and YYY and
	as full-time employees are counted as full-time employees. Further
	information on the person group code can be found in the Appendix
	(Section 8.2) and information on the definition of full-time and part-time
	employment in Section 3.1.6. This means that trainees/apprentices and
	people in marginal part-time employment or in partial retirement are not
	taken into account.
Sensitive variable	No

## 5.1.4.23 Mean age of the total employees (alter\_mw)

Category	Description
Variable label	Mean age of the total of employees
Variable name	alter_mw
Data type	Numerical
Origin	ВеН
Detailed description	This variable contains the mean age of all the employees in the establishment. The age is calculated from the date of birth. It is recalculated for every cross-section as of the reference date of 30.06 of the respective year.  The values are rounded to the second decimal digits. However, due to the 'storage type' in Stata, additional decimal digits are displayed that are not correct.
Sensitive variable	No

## 5.1.4.24 Mean age of all full-time employees (alter\_mw\_vz)

Category	Description
Variable label	Mean age of all full-time employees

Category	Description
Variable name	alter_mw_vz
Data type	Numerical
Origin	ВеН
Detailed description	This variable contains the mean age of all the full-time employees in the establishment. The age is calculated from the date of birth. It is recalculated for every cross-section as of the reference date of 30.06 of the respective year. Individuals who are reported with the person group codes 101, 140, 143, 105, 106, 112, 113, 114, 118, 119, 120, 149, 201, 203, 205, 999 and YYY and as full-time employees are counted as full-time employees. Further information on the person group code can be found in the Appendix (Section 8.2) and information on the definition of full-time and part-time employment in Section 3.1.6. This means that trainees/apprentices and people in marginal part-time employment or in partial retirement are not taken into account.  The values are rounded to the second decimal digits. However, due to the 'storage type' in Stata, additional decimal digits are displayed that are not correct.
Sensitive variable	No

# 5.1.5 Research and development activities

## 5.1.5.1 No. engineers and natural scientists (az\_ingnat)

Category	Description
Variable label	No. engineers and natural scientists
Variable name	az_ingnat
Data type	Numerical
Origin	ВеН
Detailed description	This variable contains the number of employees with a degree from a university or a university of applied sciences (Fachhochschule) (after correcting the education/training details by means of imputation, see Appendix, Section 3.1.4) who are employed as engineers or scientists in the establishment. This is the total number of employees with the value 5 or 6 in the B2 code (education/training) and the occupational classification KldB 1988 601–612 or 883. This information can be used as a proxy to measure the establishment's research and development activities.  Both education/training and the occupational classification are reported by the employer in the employment details supplied in the employment notification.
Sensitive variable	No
Notes	Due to the changeover from the Classification of Occupations 1988 (KldB 1988) to the Classification of Occupations 2010 (KldB 2010) the variable has significant gaps for 2011. From 2012 onwards, the values of the KldB 2010 were recoded to the categories of the KldB 1988 (see Section 4.6).

### 5.1.6 No. atypical workers

#### 5.1.6.1 No. agency workers (az\_leih)

Category	Description
Variable label	No. agency workers
Variable name	az_leih
Data type	Numerical
Origin	ВеН
Detailed description	The variable contains the number of individuals who are hired out to the
	establishment by an employment agency. The reporting establishment in
	this case is always the business that sends workers to hiring companies.
Sensitive variable	No
Notes	The underlying information has only been reported since 2011. The
	variable therefore contains only missing values until 2010 and incomplete
	details in 2011.

#### 5.1.6.2 No. temporary employees (az\_bfr)

Category	Description
Variable label	No. temporary employees
Variable name	az_bfr
Data type	Numerical
Origin	ВеН
Detailed description	The variable contains the number of employees with a fixed-term
	employment contract.
Sensitive variable	No
Notes	The underlying information has only been reported since 2011. The
	variable therefore contains only missing values until 2010 and incomplete
	details in 2011.

## 5.1.7 Structure of employees by nationality

#### 5.1.7.1 No. Germans (az\_d)

Category	Description
Variable label	No. Germans
Variable name	az_d
Data type	Numerical
Origin	ВеН
Detailed description	The variable states the number of employees with German nationality in
	an establishment.
Sensitive variable	No
Notes	The number of non-EU foreigners is not included in the BHP but can be
	calculated by the user (see Section 3.10).

#### 5.1.7.2 No. full-time German employees (az\_d\_vz)

Category	Description
Variable label	No. full-time German employees
Variable name	az_d_vz
Data type	Numerical
Origin	ВеН

Category	Description
Detailed description	The variable states the number of full-time employees with German
	nationality in an establishment.
	Individuals who are reported with the person group codes 101, 140, 143,
	105, 106, 112, 113, 114, 118, 119, 120, 149, 201, 203, 205, 999 and YYY and
	as full-time employees are counted as full-time employees. Further
	information on the person group code can be found in the Appendix
	(Section 8.2) and information on the definition of full-time and part-time
	employment in Section 3.1.6. This means that trainees/apprentices and
	people in marginal part-time employment or in partial retirement are not
	taken into account.
Sensitive variable	No
Notes	The number of foreign full-time employees is not included in the BHP but
	can be calculated by the user (see Section 3.10).

# 5.1.7.3 No. EU-Europeans (without Germany) (az\_eu)

Category	Description
Variable label	No. EU-Europeans (without Germany)
Variable name	az_eu
Data type	Numerical
Origin	ВеН
Detailed description	The variable states the number of employees in an establishment with
	the nationality of a member state of the European Union on the reference
	date (without Germany).
	EU member states over time:
	Since wave 1975: Belgium, Germany, France, Italy, Luxembourg,
	Netherlands, Denmark, Ireland, United Kingdom
	Since Wave 1981: additionally Greece
	Since Wave 1986: additionally Portugal, Spain
	Since Wave 1995: additionally Finland, Austria, Sweden
	Since Wave 2004: additionally Estonia, Latvia, Lithuania, Malta,
	Poland, Slovakia, Slovenia, Czech Republic, Hungary, Cyprus
	Since Wave 2007: additionally Bulgaria and Romania
	Since Wave 2014: additionally Croatia
Sensitive variable	No
Notes	The number of non-EU foreigners is not included in the BHP but can be
	calculated by the user (see Section 3.10).

# 5.1.8 Structure of employees by Blossfeld occupational group

## 5.1.8.1 No. agricultural occupations (az\_bf\_agr)

Category	Description
Variable label	No. agricultural occupations
Variable name	az_bf_agr
Data type	Numerical
Origin	ВеН
Detailed description	This variable contains the number of employees in agricultural occupations according to the Blossfeld classification of occupations.
	In the context of the employment notification the employer indicates the occupation held by the employee in the form of the 3-digit code from the Classification of Occupations (KldB 1988, see Bundesanstalt für Arbeit,

Category	Description
	1988). This information is used to recode the data to the Blossfeld
	classification of occupations. This classifies the occupations into a total of
	12 groups on the basis of the level of task requirement for the job held.
	Detailed information on the Blossfeld classification of occupations and its
	recoding to the KldB can be found in Blossfeld 1987.
Sensitive variable	No
Notes	Due to the changeover from the Classification of Occupations 1988 (KldB
	1988) to the Classification of Occupations 2010 (KldB 2010) the variable
	has significant gaps for 2011. From 2012 onwards the values of the KldB
	2010 were recoded to the categories of the KldB 1988 (see Sections 4.6
	and 3.1.5).

## 5.1.8.2 No. unskilled manual occupations (az\_bf\_emb)

Category	Description
Variable label	No. unskilled manual occupations
Variable name	az_bf_emb
Data type	Numerical
Origin	ВеН
Detailed description	This variable contains the number of employees in unskilled manual occupations according to the Blossfeld classification of occupations.  Detailed information on the Blossfeld classification of occupations can be found in the variable description az_bf_agr.
Sensitive variable	No
Notes	Due to the changeover from the Classification of Occupations 1988 (KldB 1988) to the Classification of Occupations 2010 (KldB 2010) the variable has significant gaps for 2011. From 2012 onwards the values of the KldB 2010 were recoded to the categories of the KldB 1988 (see Sections 4.6 and 3.1.5).

## 5.1.8.3 No. unskilled services (az\_bf\_edi)

Category	Description
Variable label	No. unskilled services
Variable name	az_bf_edi
Data type	Numerical
Origin	ВеН
Detailed description	This variable contains the number of employees in unskilled services occupations according to the Blossfeld classification of occupations.  Detailed information on the Blossfeld classification of occupations can be found in the variable description az_bf_agr.
Sensitive variable	No
Notes	Due to the changeover from the Classification of Occupations 1988 (KldB 1988) to the Classification of Occupations 2010 (KldB 2010) the variable has significant gaps for 2011. From 2012 onwards the values of the KldB 2010 were recoded to the categories of the KldB 1988 (see Sections 4.6 and 3.1.5).

#### 5.1.8.4 No. unskilled commercial and admin. occupations (az\_bf\_evb)

Category	Description
Variable label	No. unskilled commercial and admin. occupations
Variable name	az_bf_evb

Category	Description
Data type	Numerical
Origin	ВеН
Detailed description	This variable contains the number of employees in unskilled commercial and administrative occupations according to the Blossfeld classification of occupations.  Detailed information on the Blossfeld classification of occupations can be found in the variable description az_bf_agr.
Sensitive variable	No
Notes	Due to the changeover from the Classification of Occupations 1988 (KldB 1988) to the Classification of Occupations 2010 (KldB 2010) the variable has significant gaps for 2011. From 2012 onwards the values of the KldB 2010 were recoded to the categories of the KldB 1988 (see Sections 4.6 and 3.1.5).

# 5.1.8.5 No. skilled manual occupations (az\_bf\_qmb)

Category	Description
Variable label	No. skilled manual occupations
Variable name	az_bf_qmb
Data type	Numerical
Origin	ВеН
Detailed description	This variable contains the number of employees in skilled manual
	occupations according to the Blossfeld classification of occupations.
	Detailed information on the Blossfeld classification of occupations can be
	found in the variable description az_bf_agr.
Sensitive variable	No
Notes	Due to the changeover from the Classification of Occupations 1988 (KldB
	1988) to the Classification of Occupations 2010 (KldB 2010) the variable
	has significant gaps for 2011. From 2012 onwards the values of the KldB
	2010 were recoded to the categories of the KldB 1988 (see Sections 4.6
	and 3.1.5).

#### 5.1.8.6 No. skilled services (az\_bf\_qdi)

Category	Description
Variable label	No. skilled services
Variable name	az_bf_qdi
Data type	Numerical
Origin	ВеН
Detailed description	This variable contains the number of employees in skilled services
	occupations according to the Blossfeld classification of occupations.
	Detailed information on the Blossfeld classification of occupations can be
	found in the variable description az_bf_agr.
Sensitive variable	No
Notes	Due to the changeover from the Classification of Occupations 1988 (KldB
	1988) to the Classification of Occupations 2010 (KldB 2010) the variable
	has significant gaps for 2011. From 2012 onwards the values of the KldB
	2010 were recoded to the categories of the KldB 1988 (see Sections 4.6
	and 3.1.5).

### 5.1.8.7 No. skilled commercial and admin. occupations (az\_bf\_qvb)

Category	Description
Variable label	No. skilled commercial and admin. occupations
Variable name	az_bf_qvb
Data type	Numerical
Origin	ВеН
Detailed description	This variable contains the number of employees in skilled commercial and
	administrative occupations according to the Blossfeld classification of
	occupations.
	Detailed information on the Blossfeld classification of occupations can be
	found in the variable description az_bf_agr.
Sensitive variable	No
Notes	Due to the changeover from the Classification of Occupations 1988 (KldB
	1988) to the Classification of Occupations 2010 (KldB 2010) the variable
	has significant gaps for 2011. From 2012 onwards the values of the KldB
	2010 were recoded to the categories of the KldB 1988 (see Sections 4.6
	and 3.1.5).

### 5.1.8.8 No. technicians (az\_bf\_tec)

Category	Description
Variable label	No. technicians
Variable name	az_bf_tec
Data type	Numerical
Origin	ВеН
Detailed description	This variable contains the number of employed technicians according to
	the Blossfeld classification of occupations.
	Detailed information on the Blossfeld classification of occupations can be
	found in the variable description az_bf_agr.
Sensitive variable	No
Notes	Due to the changeover from the Classification of Occupations 1988 (KldB
	1988) to the Classification of Occupations 2010 (KldB 2010) the variable
	has significant gaps for 2011. From 2012 onwards the values of the KldB
	2010 were recoded to the categories of the KldB 1988 (see Sections 4.6
	and 3.1.5).

#### 5.1.8.9 No. semiprofessions (az\_bf\_semi)

Category	Description
Variable label	No. semiprofessions
Variable name	az_bf_semi
Data type	Numerical
Origin	ВеН
Detailed description	This variable contains the number of employees in semiprofessions
	according to the Blossfeld classification of occupations.
	Detailed information on the Blossfeld classification of occupations can be
	found in the variable description az_bf_agr.
Sensitive variable	No
Notes	Due to the changeover from the Classification of Occupations 1988 (KldB
	1988) to the Classification of Occupations 2010 (KldB 2010) the variable
	has significant gaps for 2011. From 2012 onwards the values of the KldB

Category	Description
	2010 were recoded to the categories of the KldB 1988 (see Sections 4.6
	and 3.1.5).

## 5.1.8.10 No. engineers (az\_bf\_ing)

Category	Description
Variable label	No. engineers
Variable name	az_bf_ing
Data type	Numerical
Origin	ВеН
Detailed description	This variable contains the number of employed engineers according to
	the Blossfeld classification of occupations.
	Detailed information on the Blossfeld classification of occupations can be
	found in the variable description az_bf_agr.
Sensitive variable	No
Notes	Due to the changeover from the Classification of Occupations 1988 (KldB
	1988) to the Classification of Occupations 2010 (KldB 2010) the variable
	has significant gaps for 2011. From 2012 onwards the values of the KldB
	2010 were recoded to the categories of the KldB 1988 (see Sections 4.6
	and 3.1.5).

## 5.1.8.11 No. professions (az\_bf\_prof)

Category	Description
Variable label	No. professions
Variable name	az_bf_prof
Data type	Numerical
Origin	ВеН
Detailed description	This variable contains the number of employees in professions according
	to the Blossfeld classification of occupations.
	Detailed information on the Blossfeld classification of occupations can be
	found in the variable description az_bf_agr.
Sensitive variable	No
Notes	Due to the changeover from the Classification of Occupations 1988 (KldB
	1988) to the Classification of Occupations 2010 (KldB 2010) the variable
	has significant gaps for 2011. From 2012 onwards the values of the KldB
	2010 were recoded to the categories of the KldB 1988 (see Sections 4.6
	and 3.1.5).

#### 5.1.8.12 No. managers (az\_bf\_man)

Category	Description
Variable label	No. managers
Variable name	az_bf_man
Data type	Numerical
Origin	ВеН
Detailed description	This variable contains the number of employed managers according to the Blossfeld classification of occupations.  Detailed information on the Blossfeld classification of occupations can be found in the variable description az_bf_agr.
Sensitive variable	No

Category	Description
Notes	Due to the changeover from the Classification of Occupations 1988 (KldB
	1988) to the Classification of Occupations 2010 (KldB 2010) the variable
	has significant gaps for 2011. From 2012 onwards the values of the KldB
	2010 were recoded to the categories of the KldB 1988 (see Sections 4.6
	and 3.1.5).

## 5.1.9 Structure of employees by level of requirement

### 5.1.9.1 No. employees unskilled/semiskilled tasks (az\_niv1)

Category	Description
Variable label	No. employees unskilled/semiskilled tasks
Variable name	az_niv1
Data type	Numerical
Origin	ВеН
Detailed description	This variable contains the number of people who perform unskilled and semi-skilled tasks. The introduction of the Classification of Occupations 2010 (KldB 2010) has made it possible to differentiate systematically between occupational activities according to four degrees of complexity. The level of requirement is given in the last digit of the 5-digit occupation code (see Paulus and Matthes 2013a, 2013b).
Sensitive variable	No
Notes	The underlying information has only been reported since 2011. The variable therefore contains only missing values until 2010 and incomplete details in 2011 (see Section 4.6).

#### 5.1.9.2 No. employees skilled tasks (az\_niv2)

Category	Description
Variable label	No. employees skilled tasks
Variable name	az_niv2
Data type	Numerical
Origin	ВеН
Detailed description	This variable contains the number of people who perform skilled tasks.  The introduction of the Classification of Occupations 2010 (KldB 2010) has made it possible to differentiate systematically between occupational activities according to four degrees of complexity. The level of requirement is given in the last digit of the 5-digit occupation code (see
Sensitive variable	Paulus and Matthes 2013a, 2013b).  No
Notes	The underlying information has only been reported since 2011. The variable therefore contains only missing values until 2010 and incomplete details in 2011 (see Section 4.6).

## 5.1.9.3 No. employees complex tasks (az\_niv3)

Category	Description
Variable label	No. employees complex tasks
Variable name	az_niv3
Data type	Numerical
Origin	ВеН
Detailed description	This variable contains the number of people who perform complex
	specialist tasks. The introduction of the Classification of Occupations 2010

Category	Description
	(KldB 2010) has made it possible to differentiate systematically between
	occupational activities according to four degrees of complexity. The level
	of requirement is given in the last digit of the 5-digit occupation code (see
	Paulus and Matthes 2013a, 2013b).
Sensitive variable	No
Notes	The underlying information has only been reported since 2011. The
	variable therefore contains only missing values until 2010 and incomplete
	details in 2011 (see Section 4.6).

#### 5.1.9.4 No. employees highly complex tasks (az\_niv4)

Category	Description
Variable label	No. employees highly complex tasks
Variable name	az_niv4
Data type	Numerical
Origin	ВеН
Detailed description	This variable contains the number of people who perform highly complex tasks. The introduction of the Classification of Occupations 2010 (KldB 2010) has made it possible to differentiate systematically between occupational activities according to four degrees of complexity. The level of requirement is given in the last digit of the 5-digit occupation code (see Paulus and Matthes 2013a, 2013b).
Sensitive variable	No
Notes	The underlying information has only been reported since 2011. The variable therefore contains only missing values until 2010 and incomplete details in 2011 (see Section 4.6).

## 5.1.10 Wage structure of full-time employees

## 5.1.10.1 No. employees with censored wages (az\_zens)

Category	Description
Variable label	No. employees with censored wages
Variable name	az_zens
Data type	Numerical
Origin	ВеН
Detailed description	This variable indicates the number of individuals whose (arithmetical) average daily wage is at least 98% of the valid upper earnings limit for social security contributions (see Section 3.1.3.3). The respective valid upper earnings limits can be found at <a href="https://doku.iab.de/fdz/Bemessungsgrenzen_de_en.xls">https://doku.iab.de/fdz/Bemessungsgrenzen_de_en.xls</a> .
Sensitive variable	No
Notes	In contrast to the imputed earnings information in the BHP (see variables te_imp*) all employees are taken into account here, not only the full-time employees.

#### 5.1.10.2 Mean imp. wage all full-time employees (te\_imp\_mw)

Category	Description
Variable label	Mean imp. wage all full-time employees
Variable name	te_imp_mw
Data type	Numerical

Category	Description
Origin	ВеН
Detailed description	This variable contains the mean imputed gross average daily wage of an establishment's full-time employees. It does not contain the wages of people in marginal part-time employment, trainees/apprentices and people in partial retirement schemes.  The values are reported in euros for all years.  In accordance with the regulations for social security notifications, employers must specify the employee's gross wage subject to social security contributions for a given period of time ("Zeitraumentgelt" = wage over a given period). Until the end of 1998, employers were obliged to specify only the gross earnings subject to social security contributions. This meant that the only wages recorded were those above the marginal part-time income threshold and below the upper earnings limit for social security contributions. Since 1999, however, as part of the new notification procedure, wages that are below the marginal part-time income threshold also have to be reported. Gross wages that are above the upper earnings limit, however, continue to be capped at this level. To generate the gross average daily wage, the wage for a given period is divided by the number of calendar days in the period. To calculate the mean, these censored wages were imputed (see Section 3.1.3.3). The values are rounded to the second decimal digits
Sensitive variable	No

## 5.1.10.3 Median imp. wage all full-time employees (te\_imp\_med)

Category	Description
Variable label	Median imp. wage all full-time employees
Variable name	te_imp_med
Data type	Numerical
Origin	ВеН
Detailed description	This variable contains the median imputed gross average daily wage of an establishment's full-time employees. It does not contain the wages of people in marginal part-time employment, trainees/apprentices and people in partial retirement schemes.  The values are reported in euros for all years. Further information on the generation of the variable can be found in Mean imp. wage all full-time employees (te_imp_mw). The values are rounded to the second decimal digits.
Sensitive variable	No

#### 5.1.10.4 P25 imp. wage all full-time employees (te\_imp\_p25)

Category	Description
Variable label	P25 imp. wage all full-time employees
Variable name	te_imp_p25
Data type	Numerical
Origin	ВеН
Detailed description	This variable contains the p25 percentile of the imputed gross average daily wage of an establishment's full-time employees. It does not contain the wages of people in marginal part-time employment, trainees/apprentices and people in partial retirement schemes.  The values are reported in euros for all years.

Category	Description
	Further information on the generation of the variable can be found in
	Mean imp. wage all full-time employees (te_imp_mw).
	The values are rounded to the second decimal digits.
Sensitive variable	No

# 5.1.10.5 P75 imp. wage all full-time employees (te\_imp\_p75)

Category	Description
Variable label	P75 imp. wage all full-time employees
Variable name	te_imp_p75
Data type	Numerical
Origin	ВеН
Detailed description	This variable contains the p75 percentile of the imputed gross average
	daily wage of an establishment's full-time employees. It does not contain
	the wages of people in marginal part-time employment,
	trainees/apprentices and people in partial retirement schemes.
	The values are reported in euros for all years.
	Further information on the generation of the variable can be found in
	Mean imp. wage all full-time employees (te_imp_mw).
	The values are rounded to the second decimal digits.
Sensitive variable	No

#### 5.1.10.6 Mean imp. wage full-time female employees (te\_imp\_mw\_f)

Category	Description
Variable label	Mean imp. wage full-time female employees
Variable name	te_imp_mw_f
Data type	Numerical
Origin	ВеН
Detailed description	This variable contains the mean imputed gross average daily wage of an
	establishment's full-time female employees. It does not contain the wages
	of people in marginal part-time employment, trainees/apprentices and
	people in partial retirement schemes.
	The values are reported in euros for all years.
	Further information on the generation of the variable can be found in
	Mean imp. wage all full-time employees (te_imp_mw).
	The values are rounded to the second decimal digits.
Sensitive variable	No
Notes	The mean imputed gross average daily wage of full-time male employees
	is not included in the BHP but can be calculated by the user (see Section
	3.10).

## 5.1.10.7 Median imp. wage full-time female employees (te\_imp\_med\_f)

Category	Description
Variable label	Median imp. wage full-time female employees
Variable name	te_imp_med_f
Data type	Numerical
Origin	ВеН
Detailed description	This variable contains the median imputed gross average daily wage of an
	establishment's full-time female employees. It does not contain the wages
	of people in marginal part-time employment, trainees/apprentices and
	people in partial retirement schemes.

Category	Description
	The values are reported in euros for all years.
	Further information on the generation of the variable can be found in
	Mean imp. wage all full-time employees (te_imp_mw).
	The values are rounded to the second decimal digits.
Sensitive variable	No

#### 5.1.10.8 Median imp. wage full-time male employees (te\_imp\_med\_m)

Category	Description
Variable label	Median imp. Wage full-time male employees
Variable name	te_imp_med_m
Data type	Numerical
Origin	ВеН
Detailed description	This variable contains the median imputed gross average daily wage of an establishment's full-time male employees. It does not contain the wages of people in marginal part-time employment, trainees/apprentices and people in partial retirement schemes.  The values are reported in euros for all years.  Further information on the generation of the variable can be found in Mean imp. wage all full-time employees (te_imp_mw).  The values are rounded to the second decimal digits.
Sensitive variable	No

## 5.1.10.9 Mean imp. wage full-time and unskilled employees (te\_imp\_mw\_gq)

Category	Description
Variable label	Mean imp. wage full-time and unskilled employees
Variable name	te_imp_mw_gq
Data type	Numerical
Origin	ВеН
Detailed description	This variable contains the mean imputed gross average daily wage of an establishment's full-time unskilled employees. It does not contain the wages of people in marginal part-time employment, trainees/apprentices and people in partial retirement schemes.  The values are reported in euros for all years.  Further information on the generation of the variable can be found in Mean imp. wage all full-time employees (te_imp_mw).  The values are rounded to the second decimal digits.
Sensitive variable	No
Notes	The mean imputed gross average daily wage of full-time employees with unknown qualifications is not included in the BHP but can be calculated by the user (see Section 3.10).

### 5.1.10.10 Median imp. wage full-time and unskilled employees (te\_imp\_med\_gq)

Category	Description
Variable label	Median imp. wage full-time and unskilled employees
Variable name	te_imp_med_gq
Data type	Numerical
Origin	ВеН
Detailed description	This variable contains the median imputed gross average daily wage of an establishment's full-time unskilled employees. It does not contain the

Category	Description
	wages of people in marginal part-time employment, trainees/apprentices
	and people in partial retirement schemes.
	The values are reported in euros for all years.
	Further information on the generation of the variable can be found in
	Mean imp. wage all full-time employees (te_imp_mw).
	The values are rounded to the second decimal digits.
Sensitive variable	No

#### 5.1.10.11 Mean imp. wage full-time and qualified employees (te\_imp\_mw\_mq)

Category	Description
Variable label	Mean imp. wage full-time and qualified employees
Variable name	te_imp_mw_mq
Data type	Numerical
Origin	ВеН
Detailed description	This variable contains the mean imputed gross average daily wage of an
	establishment's full-time qualified employees. It does not contain the
	wages of people in marginal part-time employment, trainees/apprentices
	and people in partial retirement schemes.
	The values are reported in euros for all years.
	Further information on the generation of the variable can be found in
	Mean imp. wage all full-time employees (te_imp_mw).
	The values are rounded to the second decimal digits
Sensitive variable	No
Notes	The mean imputed gross average daily wage of full-time employees with
	unknown qualifications is not shown included in the BHP but can be
	calculated by the user (see Section 3.10).

#### 5.1.10.12 Median imp. wage full-time and qualified employees (te\_imp\_med\_mq)

Category	Description
Variable label	Median imp. wage full-time and qualified employees
Variable name	te_imp_med_mq
Data type	Numerical
Origin	ВеН
Detailed description	This variable contains the median imputed gross average daily wage of an establishment's full-time qualified employees. It does not contain the wages of people in marginal part-time employment, trainees/apprentices and people in partial retirement schemes.  The values are reported in euros for all years.  Further information on the generation of the variable can be found in Mean imp. wage all full-time employees (te_imp_mw).  The values are rounded to the second decimal digits.
Sensitive variable	No

## 5.1.10.13 Mean imp. wage full-time and highly qualified employees (te\_imp\_mw\_hq)

Category	Description
Variable label	Mean imp. wage full-time and highly qualified employees
Variable name	te_imp_mw_hq
Data type	Numerical
Origin	ВеН

Category	Description
Detailed description	This variable contains the mean imputed gross average daily wage of an
	establishment's full-time highly qualified employees. It does not contain
	the wages of people in marginal part-time employment,
	trainees/apprentices and people in partial retirement schemes.
	The values are reported in euros for all years.
	Further information on the generation of the variable can be found in
	Mean imp. wage all full-time employees (te_imp_mw).
	The values are rounded to the second decimal digits.
Sensitive variable	No
Notes	The mean imputed gross average daily wage of full-time employees with
	unknown qualifications is not included in the BHP but can be calculated
	by the user (see Section 3.10).

#### 5.1.10.14 Median imp. wage full-time and highly qualified employees (te\_imp\_med\_hq)

Category	Description
Variable label	Median imp. wage full-time and highly qualified employees
Variable name	te_imp_med_hq
Data type	Numerical
Origin	ВеН
Detailed description	This variable contains the median imputed gross average daily wage of an establishment's full-time highly qualified employees. It does not contain the wages of people in marginal part-time employment, trainees/apprentices and people in partial retirement schemes.  The values are reported in euros for all years.  Further information on the generation of the variable can be found in Mean imp. wage all full-time employees (te_imp_mw).  The values are rounded to the second decimal digits.
Sensitive variable	No

## 5.1.10.15 Median imp. wage full-time employees with unknown qualifications

#### (te\_imp\_med\_uq)

Category	Description
Variable label	Median imp. wage full-time employees with unknown qualifications
Variable name	te_imp_med_uq
Data type	Numerical
Origin	ВеН
Detailed description	This variable contains the median imputed gross average daily wage of an establishment's full-time employees with unknown qualifications. It does not contain the wages of people in marginal part-time employment, trainees/apprentices and people in partial retirement schemes.  The values are reported in euros for all years. Further information on the generation of the variable can be found in Mean imp. wage all full-time employees (te_imp_mw). The values are rounded to the second decimal digits
Sensitive variable	No

#### 5.1.10.16 Mean imp. wage full-time German employees (te\_imp\_mw\_d)

Category	Description
Variable label	Mean imp. wage full-time German employees

Category	Description
Variable name	te_imp_mw_d
Data type	Numerical
Origin	ВеН
Detailed description	This variable contains the mean imputed gross average daily wage of an
	establishment's full-time German employees. It does not contain the
	wages of people in marginal part-time employment, trainees/apprentices
	and people in partial retirement schemes.
	The values are reported in euros for all years.
	Further information on the generation of the variable can be found in
	Mean imp. wage all full-time employees (te_imp_mw).
	The values are rounded to the second decimal digits.
Sensitive variable	No
Notes	The mean imputed gross average daily wage of full-time foreign
	employees is not included in the BHP but can be calculated by the user
	(see Section 3.10).

## 5.1.10.17 Median imp. wage full-time German employees (te\_imp\_med\_d)

Category	Description
Variable label	Median imp. wage full-time German employees
Variable name	te_imp_med_d
Data type	Numerical
Origin	ВеН
Detailed description	This variable contains the median imputed gross average daily wage of an establishment's full-time German employees. It does not contain the wages of people in marginal part-time employment, trainees/apprentices and people in partial retirement schemes.  The values are reported in euros for all years.  Further information on the generation of the variable can be found in Mean imp. wage all full-time employees (te_imp_mw).  The values are rounded to the second decimal digits.
Sensitive variable	No

## 5.1.10.18 Median imp. wage full-time foreign employees (te\_imp\_med\_a)

Category	Description
Variable label	Median imp. wage full-time foreign employees
Variable name	te_imp_med_a
Data type	Numerical
Origin	ВеН
Detailed description	This variable contains the median imputed gross average daily wage of an establishment's full-time foreign employees. It does not contain the wages of people in marginal part-time employment, trainees/apprentices and people in partial retirement schemes.  The values are reported in euros for all years.  Further information on the generation of the variable can be found in Mean imp. wage all full-time employees (te_imp_mw).  The values are rounded to the second decimal digits
Sensitive variable	No

#### 5.1.10.19 Sum imp. wages all employees (te\_imp\_sum)

Category	Description
Variable label	Sum imp. wages all employees
Variable name	te_imp_sum
Data type	Numerical
Origin	ВеН
Detailed description	This variable contains the sum of imputed gross average daily wage of all establishment's employees.  To calculate the sum, the censored wages of full-time-employees were imputed (see Section 3.1.3.3).  Further information on the generation of the variable can be found in Mean imp. wage all full-time employees (te_imp_mw).  The values are rounded to the second decimal digits
Sensitive variable	No

## 5.2 Extension file – Worker flows

#### 5.2.1 Establishment variables

### 5.2.1.1 Establishment ID (bhp\_betnr)

Category	Description
Variable label	Establishment id
Variable name	bhp_betnr
Data type	Numerical
Origin	ВеН
Detailed description	To make the data anonymous, the original establishment numbers
	allocated by the Federal Employment Agency are replaced by randomly
	generated, yet unambiguous establishment IDs. Further information on
	the allocation of establishment numbers and on the definition of an
	establishment can be found in Section 2.2.
	The artificial establishment ID may be used to merge the yearly data of the
	core dataset to create a panel dataset and to add the extension files and
	the file with the time-consistent classifications of economic activities to
	the sets of yearly data of the core dataset.
Sensitive variable	No

#### 5.2.1.2 Year (jahr)

Category	Description
Variable label	Year
Variable name	jahr
Data type	Numerical
Origin	ВеН
Detailed description	This variable shows the year for which the worker flows were calculated.
	In cases where establishments have closed down, the outflows are shown
	for the year following the closure.
Sensitive variable	No
Notes	This variable is a component of the BHP extension file "worker flows",
	which is only made available to users on application.

### 5.2.2 Inflows general

# 5.2.2.1 Inflows (ein\_ges)

Category	Description
Variable label	Inflows
Variable name	ein_ges
Data type	Numerical
Origin	ВеН
Detailed description	This variable contains the total number of worker inflows in the respective year.  The inflows of a year are defined as the number of employees who were working in the establishment on the reference date of 30.06. of that year but were not working there on the reference date of the previous year.  Employees who join the establishment and leave it again between two reference dates are not recorded by this flow concept based on reference dates.
Sensitive variable	No
Notes	This variable is a component of the BHP extension file "worker flows",
	which is only made available to users on application.

#### 5.2.2.2 Inflows, female (ein\_f)

Category	Description
Variable label	Inflows, female
Variable name	ein_f
Data type	Numerical
Origin	ВеН
Detailed description	This variable contains the number of inflows of female workers in the
	respective year.
	Detailed information on the definition of inflows can be found in Inflows
	(ein_ges).
Sensitive variable	No
Notes	The gender is determined at individual level by comparing information
	from different sources (e.g. social security notifications, jobseeker
	registration at the BA). The aim is to determine a person's gender
	consistently across all sources. In a few exceptional cases this is not
	correct due to errors in data preparation.
	This variable is a component of the BHP extension file "worker flows",
	which is only made available to users on application.
	The number of inflows of male workers is not included in the BHP but can
	be calculated by the user (see Section 3.10).

#### 5.2.2.3 Inflows regular workers (ein\_reg)

Category	Description
Variable label	Inflows regular workers
Variable name	ein_reg
Data type	Numerical
Origin	ВеН
Detailed description	The variable contains the number of inflows of regular workers in the
	respective year, i.e. individuals who are reported with the person group

Category	Description
	codes 101, 113, 114, 140 and 143. Further information on the definition of
	the person groups can be found in Section 8.2.
	Detailed information on the definition of inflows can be found in Inflows
	(ein_ges)
Sensitive variable	No
Notes	This variable is a component of the BHP extension file "worker flows",
	which is only made available to users on application.

# 5.2.2.4 Inflows marginal part-time (ein\_gf)

Category	Description
Variable label	Inflows marginal part-time
Variable name	ein_gf
Data type	Numerical
Origin	ВеН
Detailed description	This variable contains the number of worker inflows into marginal part-time employment in the respective year, i.e. individuals who are reported with the person group codes 109 and 209. Further information on the definition of the person groups can be found in the Section 8.2.  Detailed information on the definition of inflows can be found in Inflows (ein_ges)
Sensitive variable	No
Notes	This variable is a component of the BHP extension file "worker flows", which is only made available to users on application.

#### 5.2.2.5 Inflows trainees/apprentices (ein\_azubi)

Category	Description
Variable label	Inflows trainees/apprentices
Variable name	ein_azubi
Data type	Numerical
Origin	ВеН
Detailed description	The variable contains the number of inflows of trainees/ apprentices in the respective year, i.e. individuals who are identified as trainees/apprentices in the person group code (102, 121, 122, 141, 144). Further information on the person group code can be found in the Appendix (Section 8.2).  Detailed information on the definition of inflows can be found in Inflows (ein_ges)
Sensitive variable	No
Notes	This variable is a component of the BHP extension file "worker flows", which is only made available to users on application.

### 5.2.2.6 Inflows full-time (regular workers + others) (ein\_vz)

Category	Description
Variable label	Inflows full-time (regular workers + others)
Variable name	ein_vz
Data type	Numerical
Origin	ВеН
Detailed description	The variable contains the number of inflows of full-time employees in the respective year, i.e. individuals who are reported with the person group

Category	Description
	codes 101, 140, 143, 105, 106, 112, 113, 114, 118, 119, 120, 149, 201, 203,
	205, 999 and YYY and as full-time employees. Further information on the
	person group code can be found in the Appendix (Section 8.2) and
	information on the definition of full-time and part-time employment in
	Section 3.1.6. This means that trainees/apprentices and people in
	marginal part-time employment or in partial retirement are not taken into
	account.
	Detailed information on the definition of inflows can be found in Inflows
	(ein_ges).
Sensitive variable	No
Notes	This variable is a component of the BHP extension file "worker flows",
	which is only made available to users on application.

#### 5.2.2.7 Inflows part-time (regular workers + others) (ein\_tz)

Category	Description
Variable label	Inflows part-time (regular workers + others)
Variable name	ein_tz
Data type	Numerical
Origin	ВеН
Detailed description	The variable contains the number of inflows of part-time employees in the respective year, i.e. individuals who are reported with the person group codes 101, 140, 143, 105, 106, 112, 113, 114, 118, 119, 120, 149, 201, 203, 205, 999 and YYY and as part-time employees. Further information on the person group code can be found in the Appendix (Section 8.2) and information on the definition of full-time and part-time employment in Section 3.1.6. This means that trainees/apprentices and people in marginal part-time employment or in partial retirement are not taken into account.  Detailed information on the definition of inflows can be found in Inflows (ein_ges).
Sensitive variable	No
Notes	This variable is a component of the BHP extension file "worker flows", which is only made available to users on application.

# 5.2.2.8 Inflows full-time, female (ein\_f\_vz)

Category	Description
Variable label	Inflows full-time, female
Variable name	ein_f_vz
Data type	Numerical
Origin	ВеН
Detailed description	The variable contains the number of inflows of full-time female employees in the respective year, i.e. women who are reported with the person group codes 101, 140, 143, 105, 106, 112, 113, 114, 118, 119, 120, 149, 201, 203, 205, 999 and YYY and as full-time employees. Further information on the person group code can be found in the Appendix (Section 8.2) and information on the definition of full-time and part-time employment in Section 3.1.6. This means that trainees/apprentices and people in marginal part-time employment or in partial retirement are not taken into account.

Category	Description
	Detailed information on the definition of inflows can be found in Inflows
	(ein_ges).
Sensitive variable	No
Notes	This variable is a component of the BHP extension file "worker flows",
	which is only made available to users on application.
	The number of inflows of full-time male employees is not included in the
	BHP but can be calculated by the user (see Section 3.10).

# 5.2.2.9 Inflows part-time female employees (ein\_f\_tz)

Category	Description
Variable label	Inflows part-time female employees
Variable name	ein_f_tz
Data type	Numerical
Origin	ВеН
Detailed description	The variable contains the number of inflows of part-time female employees in the respective year, i.e. women who are reported with the person group codes 101, 140, 143, 105, 106, 112, 113, 114, 118, 119, 120, 149, 201, 203, 205, 999 and YYY and as part-time employees. Further information on the person group code can be found in the Appendix (Section 8.2) and information on the definition of full-time and part-time employment in Section 3.1.6. This means that trainees/apprentices and people in marginal part-time employment or in partial retirement are not taken into account.  Detailed information on the definition of inflows can be found in Inflows (ein_ges).
Sensitive variable	No
Notes	This variable is a component of the BHP extension file "worker flows", which is only made available to users on application.  The number of inflows of part-time male employees is not included in the BHP but can be calculated by the user (see Section 3.10).

# 5.2.2.10 Inflows full-time regular workers (ein\_reg\_vz)

Category	Description
Variable label	Inflows full-time regular workers
Variable name	ein_reg_vz
Data type	Numerical
Origin	ВеН
Detailed description	The variable contains the number of inflows of full-time regular workers in the respective year, i.e. individuals who are reported with the person group codes 101, 113, 114, 140 and 143 and as full-time employees. Further information on the person group code can be found in the Appendix (Section 8.2) and information on the definition of full-time and part-time employment in Section 3.1.6.  Detailed information on the definition of inflows can be found Inflows (ein_ges).
Sensitive variable	No
Notes	This variable is a component of the BHP extension file "worker flows",
	which is only made available to users on application.

#### 5.2.2.11 Inflows, re-hiring (ein\_wdr)

Category	Description
Variable label	Inflows, re-hiring
Variable name	ein_wdr
Data type	Numerical
Origin	ВеН
Detailed description	This variable contains the number of inflows in the respective year which are cases of re-hiring.  A case is regarded as a re-hire if the employee was working in the establishment on the reference date of 30.06 of the respective year and on at least one of the reference dates (30.06) in the preceding 3 years but not on that of the previous year (employment in t, t-2 or t-3, but not in t-1).  Due to the definition of re-hiring, this variable is only available from 1977 onwards.
Sensitive variable	No
Notes	This variable is a component of the BHP extension file "worker flows", which is only made available to users on application.

### 5.2.2.12 Inflows re-hiring, female (ein\_wdr\_f)

Category	Description
Variable label	Inflows re-hiring, female
Variable name	ein_wdr_f
Data type	Numerical
Origin	ВеН
Detailed description	This variable contains the number of inflows of female workers in the respective year which are cases of re-hiring.  A case is regarded as a re-hire if the employee was working in the establishment on the reference date of 30.06 of the respective year and on at least one of the reference dates (30.06) in the preceding 3 years but not
	on that of the previous year (employment in t, t-2 or t-3, but not in t-1).  Due to the definition of re-hiring, this variable is only available from 1977 onwards.
Sensitive variable	No
Notes	This variable is a component of the BHP extension file "worker flows", which is only made available to users on application.

### 5.2.2.13 Inflows, estab. change (ein\_bw)

Category	Description
Variable label	Inflows, estab. change
Variable name	ein_bw
Data type	Numerical
Origin	ВеН
Detailed description	This variable contains the number of worker inflows in the respective year which are cases of establishment movers.  This means that on 30.06 of the previous year the person was not employed in the current establishment but in a different one.  Detailed information on the definition of inflows can be found in Inflows (ein_ges).
Sensitive variable	No

Category	Description
Notes	This variable is a component of the BHP extension file "worker flows",
	which is only made available to users on application.

### 5.2.2.14 Inflows estab. change, female (ein\_bw\_f)

Category	Description
Variable label	Inflows estab. change, female
Variable name	ein_bw_f
Data type	Numerical
Origin	ВеН
Detailed description	This variable contains the number of inflows of female workers in the respective year which are cases of establishment movers.  This means that on 30.06 of the previous year the person was not employed in the current establishment but in a different one.  Detailed information on the definition of inflows can be found in Inflows (ein_ges).
Sensitive variable	No
Notes	This variable is a component of the BHP extension file "worker flows", which is only made available to users on application.

# 5.2.3 Inflows of employees by Blossfeld occupational group

#### 5.2.3.1 Inflows agricultural occupations (ein\_bf\_agr)

Category	Description
Variable label	Inflows agricultural occupations
Variable name	ein_bf_agr
Data type	Numerical
Origin	ВеН
Detailed description	This variable contains the number of inflows of employees in agricultural occupations according to the Blossfeld classification of occupations.  Detailed information on the definition of inflows can be found in Inflows (ein_ges). Detailed information on the Blossfeld classification of occupations can be found in No. agricultural occupations (az_bf_agr).
Sensitive variable	No
Notes	Due to the changeover from the Classification of Occupations 1988 (KldB 1988) to the Classification of Occupations 2010 (KldB 2010) the variable has significant gaps for 2011. From 2012 onwards, the values of the KldB 2010 were recoded to the categories of the KldB 1988 (see Section 4.6). This variable is a component of the BHP extension file "worker flows", which is only made available to users on application.

# 5.2.3.2 Inflows unskilled manual occupations (ein\_bf\_emb)

Category	Description
Variable label	Inflows unskilled manual occupations
Variable name	ein_bf_emb
Data type	Numerical
Origin	ВеН
Detailed description	This variable contains the number of inflows of employees in unskilled
	manual occupations according to the Blossfeld classification of
	occupations. Detailed information on the definition of inflows can be
	found in Inflows (ein_ges). Detailed information on the Blossfeld

Category	Description
	classification of occupations can be found in No. agricultural occupations
	(az_bf_agr).
Sensitive variable	No
Notes	Due to the changeover from the Classification of Occupations 1988 (KldB
	1988) to the Classification of Occupations 2010 (KldB 2010) the variable
	has significant gaps for 2011. From 2012 onwards, the values of the KldB
	2010 were recoded to the categories of the KldB 1988 (see Section 4.6).
	This variable is a component of the BHP extension file "worker flows",
	which is only made available to users on application.

# 5.2.3.3 Inflows unskilled services (ein\_bf\_edi)

Category	Description
Variable label	Inflows unskilled services
Variable name	ein_bf_edi
Data type	Numerical
Origin	ВеН
Detailed description	This variable contains the number of inflows of employees in unskilled services occupations according to the Blossfeld classification of occupations. Detailed information on the definition of inflows can be found in Inflows (ein_ges). Detailed information on the Blossfeld classification of occupations can be found in No. agricultural occupations (az_bf_agr).
Sensitive variable	No
Notes	Due to the changeover from the Classification of Occupations 1988 (KldB 1988) to the Classification of Occupations 2010 (KldB 2010) the variable has significant gaps for 2011. From 2012 onwards, the values of the KldB 2010 were recoded to the categories of the KldB 1988 (see Section 4.6). This variable is a component of the BHP extension file "worker flows", which is only made available to users on application.

#### 5.2.3.4 Inflows unskilled commercial and admin. occupations (ein\_bf\_evb)

Category	Description
Variable label	Inflows unskilled commercial and admin. occupations
Variable name	ein_bf_evb
Data type	Numerical
Origin	ВеН
Detailed description	This variable contains the number of inflows of employees in unskilled
	commercial and administrative occupations according to the Blossfeld
	classification of occupations.
	Detailed information on the definition of inflows can be found in Inflows
	(ein_ges). Detailed information on the Blossfeld classification of
	occupations can be found in No. agricultural occupations (az_bf_agr).
Sensitive variable	No
Notes	Due to the changeover from the Classification of Occupations 1988 (KldB
	1988) to the Classification of Occupations 2010 (KldB 2010) the variable
	has significant gaps for 2011. From 2012 onwards, the values of the KldB
	2010 were recoded to the categories of the KldB 1988 (see Section 4.6).
	This variable is a component of the BHP extension file "worker flows",
	which is only made available to users on application.

#### 5.2.3.5 Inflows skilled manual occupations (ein\_bf\_qmb)

Category	Description
Variable label	Inflows skilled manual occupations
Variable name	ein_bf_qmb
Data type	Numerical
Origin	ВеН
Detailed description	This variable contains the number of inflows of employees in skilled
	manual occupations according to the Blossfeld classification of
	occupations.
	Detailed information on the definition of inflows can be found in Inflows
	(ein_ges). Detailed information on the Blossfeld classification of
	occupations can be found in No. agricultural occupations (az_bf_agr).
Sensitive variable	No
Notes	Due to the changeover from the Classification of Occupations 1988 (KldB
	1988) to the Classification of Occupations 2010 (KldB 2010) the variable
	has significant gaps for 2011. From 2012 onwards, the values of the KldB
	2010 were recoded to the categories of the KldB 1988 (see Section 4.6).
	This variable is a component of the BHP extension file "worker flows",
	which is only made available to users on application.

#### 5.2.3.6 Inflows skilled services (ein\_bf\_qdi)

Category	Description
Variable label	Inflows skilled services
Variable name	ein_bf_qdi
Data type	Numerical
Origin	ВеН
Detailed description	This variable contains the number of inflows of employees in skilled manual services according to the Blossfeld classification of occupations. Detailed information on the definition of inflows can be found in Inflows (ein_ges). Detailed information on the Blossfeld classification of occupations can be found in No. agricultural occupations (az_bf_agr).
Sensitive variable	No
Notes	Due to the changeover from the Classification of Occupations 1988 (KldB 1988) to the Classification of Occupations 2010 (KldB 2010) the variable has significant gaps for 2011. From 2012 onwards, the values of the KldB 2010 were recoded to the categories of the KldB 1988 (see Section 4.6). This variable is a component of the BHP extension file "worker flows", which is only made available to users on application.

#### 5.2.3.7 Inflows skilled commercial and admin. occupations (ein\_bf\_qvb)

Category	Description
Variable label	Inflows skilled commercial and admin. occupations
Variable name	ein_bf_qvb
Data type	Numerical
Origin	ВеН
Detailed description	This variable contains the number of inflows of employees in skilled commercial and administrative occupations according to the Blossfeld classification of occupations.

Category	Description
	Detailed information on the definition of inflows can be found in Inflows
	(ein_ges). Detailed information on the Blossfeld classification of
	occupations can be found in No. agricultural occupations (az_bf_agr).
Sensitive variable	No
Notes	Due to the changeover from the Classification of Occupations 1988 (KldB
	1988) to the Classification of Occupations 2010 (KldB 2010) the variable
	has significant gaps for 2011. From 2012 onwards, the values of the KldB
	2010 were recoded to the categories of the KldB 1988 (see Section 4.6).
	This variable is a component of the BHP extension file "worker flows",
	which is only made available to users on application.

# 5.2.3.8 Inflows technicians (ein\_bf\_tec)

Category	Description
Variable label	Inflows technicians
Variable name	ein_bf_tec
Data type	Numerical
Origin	ВеН
Detailed description	This variable contains the number of inflows of employed technicians
	according to the Blossfeld classification of occupations.
	Detailed information on the definition of inflows can be found in Inflows
	(ein_ges). Detailed information on the Blossfeld classification of
	occupations can be found in No. agricultural occupations (az_bf_agr).
Sensitive variable	No
Notes	Due to the changeover from the Classification of Occupations 1988 (KldB
	1988) to the Classification of Occupations 2010 (KldB 2010) the variable
	has significant gaps for 2011. From 2012 onwards, the values of the KldB
	2010 were recoded to the categories of the KldB 1988 (see Section 4.6).
	This variable is a component of the BHP extension file "worker flows",
	which is only made available to users on application.

#### 5.2.3.9 Inflows semiprofessions (ein\_bf\_semi)

Category	Description
Variable label	Inflows semiprofessions
Variable name	ein_bf_semi
Data type	Numerical
Origin	ВеН
Detailed description	This variable contains the number of inflows of employed
	semiprofessions according to the Blossfeld classification of occupations.
	Detailed information on the definition of inflows can be found in Inflows
	(ein_ges). Detailed information on the Blossfeld classification of
	occupations can be found in No. agricultural occupations (az_bf_agr).
Sensitive variable	No
Notes	Due to the changeover from the Classification of Occupations 1988 (KldB
	1988) to the Classification of Occupations 2010 (KldB 2010) the variable
	has significant gaps for 2011. From 2012 onwards, the values of the KldB
	2010 were recoded to the categories of the KldB 1988 (see Section 4.6).
	This variable is a component of the BHP extension file "worker flows",
	which is only made available to users on application.

### 5.2.3.10 Inflows engineers (ein\_bf\_ing)

Category	Description
Variable label	Inflows engineers
Variable name	ein_bf_ing
Data type	Numerical
Origin	ВеН
Detailed description	This variable contains the number of inflows of employed engineers according to the Blossfeld classification of occupations.  Detailed information on the definition of inflows can be found in Inflows (ein_ges). Detailed information on the Blossfeld classification of occupations can be found in No. agricultural occupations (az_bf_agr).
Sensitive variable	No
Notes	Due to the changeover from the Classification of Occupations 1988 (KldB 1988) to the Classification of Occupations 2010 (KldB 2010) the variable has significant gaps for 2011. From 2012 onwards, the values of the KldB 2010 were recoded to the categories of the KldB 1988 (see Section 4.6). This variable is a component of the BHP extension file "worker flows", which is only made available to users on application.

### 5.2.3.11 Inflows professions (ein\_bf\_prof)

Category	Description
Variable label	Inflows professions
Variable name	ein_bf_prof
Data type	Numerical
Origin	ВеН
Detailed description	This variable contains the number of inflows of employed professions according to the Blossfeld classification of occupations.  Detailed information on the definition of inflows can be found in Inflows (ein_ges). Detailed information on the Blossfeld classification of occupations can be found in No. agricultural occupations (az_bf_agr).
Sensitive variable	No
Notes	Due to the changeover from the Classification of Occupations 1988 (KldB 1988) to the Classification of Occupations 2010 (KldB 2010) the variable has significant gaps for 2011. From 2012 onwards, the values of the KldB 2010 were recoded to the categories of the KldB 1988 (see Section 4.6). This variable is a component of the BHP extension file "worker flows", which is only made available to users on application.

#### 5.2.3.12 Inflows managers (ein\_bf\_man)

Category	Description
Variable label	Inflows manager
Variable name	ein_bf_man
Data type	Numerical
Origin	ВеН
Detailed description	This variable contains the number of inflows of employed managers according to the Blossfeld classification of occupations.  Detailed information on the definition of inflows can be found in Inflows (ein_ges). Detailed information on the Blossfeld classification of occupations can be found in No. agricultural occupations (az_bf_agr).
Sensitive variable	No

Category	Description
Notes	Due to the changeover from the Classification of Occupations 1988 (KldB
	1988) to the Classification of Occupations 2010 (KldB 2010) the variable
	has significant gaps for 2011. From 2012 onwards, the values of the KldB
	2010 were recoded to the categories of the KldB 1988 (see Section 4.6).
	This variable is a component of the BHP extension file "worker flows",
	which is only made available to users on application.

# 5.2.4 Inflows by age class

### 5.2.4.1 Inflows aged 15–19 (ein\_15\_19)

Category	Description
Variable label	Inflows aged 15-19
Variable name	ein_15_19
Data type	Numerical
Origin	ВеН
Detailed description	This variable contains the number of worker inflows aged between 15 and
	19 in the respective year.
	Detailed information on the definition of inflows can be found in Inflows
	(ein_ges).
Sensitive variable	No
Notes	This variable is a component of the BHP extension file "worker flows",
	which is only made available to users on application.

#### 5.2.4.2 Inflows aged 20-24 (ein\_20\_24)

Category	Description
Variable label	Inflows aged 20-24
Variable name	ein_20_24
Data type	Numerical
Origin	ВеН
Detailed description	This variable contains the number of worker inflows aged between 20 and
	24 in the respective year.
	Detailed information on the definition of inflows can be found in Inflows
	(ein_ges).
Sensitive variable	No
Notes	This variable is a component of the BHP extension file "worker flows",
	which is only made available to users on application.

#### 5.2.4.3 Inflows aged 25-29 (ein\_25\_29)

Category	Description
Variable label	Inflows aged 25-29
Variable name	ein_25_29
Data type	Numerical
Origin	ВеН
Detailed description	This variable contains the number of worker inflows aged between 25 and 29 in the respective year.  Detailed information on the definition of inflows can be found in Inflows (ein_ges).
Sensitive variable	No

Category	Description
Notes	This variable is a component of the BHP extension file "worker flows",
	which is only made available to users on application.

### 5.2.4.4 Inflows aged 30–34 (ein\_30\_34)

Category	Description
Variable label	Inflows aged 30-34
Variable name	ein_30_34
Data type	Numerical
Origin	ВеН
Detailed description	This variable contains the number of worker inflows aged between 30 and
	34 in the respective year.
	Detailed information on the definition of inflows can be found in Inflows
	(ein_ges).
Sensitive variable	No
Notes	This variable is a component of the BHP extension file "worker flows",
	which is only made available to users on application.

# 5.2.4.5 Inflows aged 35–39 (ein\_35\_39)

Category	Description
Variable label	Inflows aged 35-39
Variable name	ein_35_39
Data type	Numerical
Origin	ВеН
Detailed description	This variable contains the number of worker inflows aged between 35 and
	39 in the respective year.
	Detailed information on the definition of inflows can be found in Inflows
	(ein_ges).
Sensitive variable	No
Notes	This variable is a component of the BHP extension file "worker flows",
	which is only made available to users on application.

#### 5.2.4.6 Inflows aged 40-44 (ein\_40\_44)

Category	Description
Variable label	Inflows aged 40-44
Variable name	ein_40_44
Data type	Numerical
Origin	ВеН
Detailed description	This variable contains the number of worker inflows aged between 40 and
	44 in the respective year.
	Detailed information on the definition of inflows can be found in Inflows
	(ein_ges).
Sensitive variable	No
Notes	This variable is a component of the BHP extension file "worker flows",
	which is only made available to users on application.

#### 5.2.4.7 Inflows aged 45-49 (ein\_45\_49)

Category	Description
Variable label	Inflows aged 45-49
Variable name	ein_45_49
Data type	Numerical

Category	Description
Origin	ВеН
Detailed description	This variable contains the number of worker inflows aged between 45 and
	49 in the respective year.
	Detailed information on the definition of inflows can be found in Inflows
	(ein_ges).
Sensitive variable	No
Notes	This variable is a component of the BHP extension file "worker flows",
	which is only made available to users on application.

#### 5.2.4.8 Inflows aged 50-54 (ein\_50\_54)

Category	Description
Variable label	Inflows aged 50-54
Variable name	ein_50_54
Data type	Numerical
Origin	ВеН
Detailed description	This variable contains the number of worker inflows aged between 50 and
	54 in the respective year.
	Detailed information on the definition of inflows can be found in Inflows
	(ein_ges).
Sensitive variable	No
Notes	This variable is a component of the BHP extension file "worker flows",
	which is only made available to users on application.

# 5.2.4.9 Inflows aged 55–59 (ein\_55\_59)

Category	Description
Variable label	Inflows aged 55-59
Variable name	ein_55_59
Data type	Numerical
Origin	ВеН
Detailed description	This variable contains the number of worker inflows aged between 55 and
	59 in the respective year.
	Detailed information on the definition of inflows can be found in Section
	5.2.2.1.
Sensitive variable	No
Notes	This variable is a component of the BHP extension file "worker flows",
	which is only made available to users on application.

### 5.2.4.10 Inflows aged 60-64 (ein\_60\_64)

Category	Description
Variable label	Inflows aged 60-64
Variable name	ein_60_64
Data type	Numerical
Origin	ВеН
Detailed description	This variable contains the number of worker inflows aged between 60 and
	64 in the respective year.
	Detailed information on the definition of inflows can be found in Inflows
	(ein_ges).
Sensitive variable	No

Category	Description
Notes	This variable is a component of the BHP extension file "worker flows",
	which is only made available to users on application.

### 5.2.4.11 Inflows aged >64 (ein\_ab65)

Category	Description
Variable label	Inflows aged >64
Variable name	ein_ab65
Data type	Numerical
Origin	ВеН
Detailed description	This variable contains the number of worker inflows aged 65 or above in
	the respective year.
	Detailed information on the definition of inflows can be found in Inflows
	(ein_ges).
Sensitive variable	No
Notes	This variable is a component of the BHP extension file "worker flows",
	which is only made available to users on application.

### 5.2.5 Outflows, general

### 5.2.5.1 Outflows (aus\_ges)

Category	Description
Variable label	Outflows
Variable name	aus_ges
Data type	Numerical
Origin	ВеН
Detailed description	This variable contains the total number of worker outflows in the
	respective year.
	The outflows of a year are defined as the number of employees who were not working in the establishment on the reference date of 30.06 of that
	year but were working there on the reference date of the previous year.
	Employees who join the establishment and leave it again between two
	reference dates are not recorded by this flow concept based on reference
	dates.
Sensitive variable	No
Notes	This variable is a component of the BHP extension file "worker flows",
	which is only made available to users on application.

#### 5.2.5.2 Outflows, female (aus\_f)

Category	Description
Variable label	Outflows, female
Variable name	aus_f
Data type	Numerical
Origin	ВеН
Detailed description	This variable contains the number of outflows of female workers in the respective year. It must be taken into account that the value 0 can also be attributed to the employee group not being represented in the establishment in the previous year.  Detailed information on the definition of outflows can be found in Outflows (aus_ges).

Description
No
The gender is determined at individual level by comparing information from different sources (e.g. social security notifications, jobseeker registration at the BA). The aim is to determine a person's gender consistently across all sources. In a few exceptional cases this is not correct due to errors in data preparation.  This variable is a component of the BHP extension file "worker flows", which is only made available to users on application.  The number of outflows of male workers is not included in the BHP but can be calculated by the user (see Section 3.10).

# 5.2.5.3 Outflows regular workers (aus\_reg)

Category	Description
Variable label	Outflows regular workers
Variable name	aus_reg
Data type	Numerical
Origin	ВеН
Detailed description	The variable contains the number of outflows of regular workers in the respective year, i.e. individuals who are reported with the person group codes 101, 113, 114, 140 and 143. Further information on the definition of the person groups can be found in the Section 8.2. It must be taken into account that the value 0 can also be attributed to the employee group not being represented in the establishment in the previous year.  Detailed information on the definition of outflows can be found in Outflows (aus_ges).
Sensitive variable	No
Notes	This variable is a component of the BHP extension file "worker flows", which is only made available to users on application.

### 5.2.5.4 Outflows marginal part-time (aus\_gf)

Category	Description
Variable label	Outflows marginal part-time
Variable name	aus_gf
Data type	Numerical
Origin	ВеН
Detailed description	This variable contains the number of worker outflows from marginal part-time employment in the respective year, i.e. individuals who are reported with the person group codes 109 and 209. Further information on the definition of the person groups can be found in the Section 8.2. It must be taken into account that the value 0 can also be attributed to the employee group not being represented in the establishment in the previous year. Detailed information on the definition of outflows can be found in Outflows (aus_ges).
Sensitive variable	No
Notes	This variable is a component of the BHP extension file "worker flows", which is only made available to users on application.

#### 5.2.5.5 Outflows trainees/apprentices (aus\_azubi)

Category	Description
Variable label	Outflows trainees/apprentices
Variable name	aus_azubi
Data type	Numerical
Origin	ВеН
Detailed description	The variable contains the number of outflows of trainees/ apprentices in
	the respective year, i.e. individuals who are identified as
	trainees/apprentices in the person group code (102, 121, 122, 141, 144).
	Further information on the person group code can be found in the
	Appendix (Section 8.2).
	It must be taken into account that the value 0 can also be attributed to the
	employee group not being represented in the establishment in the
	previous year.
	Detailed information on the definition of outflows can be found in
	Outflows (aus_ges).
Sensitive variable	No
Notes	This variable is a component of the BHP extension file "worker flows",
	which is only made available to users on application.

#### 5.2.5.6 Outflows full-time (regular workers + others) (aus\_vz)

Category	Description
Variable label	Outflows full-time (regular workers + others)
Variable name	aus_vz
Data type	Numerical
Origin	ВеН
Detailed description	The variable contains the number of outflows of full-time employees in the respective year, i.e. individuals who are reported with the person group codes 101, 140, 143, 105, 106, 112, 113, 114, 118, 119, 120, 149, 201, 203, 205, 999 and YYY and as full-time employees. Further information on the person group code can be found in the Appendix (Section 8.2) and information on the definition of full-time and part-time employment in Section 3.1.6. This means that trainees/apprentices and people in marginal part-time employment or in partial retirement are not taken into account.  It must be taken into account that the value 0 can also be attributed to the employee group not being represented in the establishment in the previous year.  Detailed information on the definition of outflows can be found in Outflows (aus_ges).
Sensitive variable	No
Notes	This variable is a component of the BHP extension file "worker flows", which is only made available to users on application.

#### 5.2.5.7 Outflows part-time (regular workers + others) (aus\_tz)

Category	Description
Variable label	Outflows part-time (regular workers + others)
Variable name	aus_tz
Data type	Numerical
Origin	ВеН

Category	Description
Detailed description	The variable contains the number of outflows of part-time employees in the respective year, i.e. individuals who are reported with the person
	group codes 101, 140, 143, 105, 106, 112, 113, 114, 118, 119, 120, 149, 201, 203, 205, 999 and YYY and as part-time employees. Further information on the person group code can be found in the Appendix (Section 8.2) and
	information on the definition of full-time and part-time employment in Section 3.1.6. This means that trainees/apprentices and people in marginal part-time employment or in partial retirement are not taken into
	account.  It must be taken into account that the value 0 can also be attributed to the employee group not being represented in the establishment in the previous year.
	Detailed information on the definition of outflows can be found in Outflows (aus_ges).
Sensitive variable	No
Notes	This variable is a component of the BHP extension file "worker flows", which is only made available to users on application.

### 5.2.5.8 Outflows full-time, female (aus\_f\_vz)

Category	Description
Variable label	Outflows full-time, female
Variable name	aus_f_vz
Data type	Numerical
Origin	ВеН
Detailed description	The variable contains the number of outflows of full-time female
	employees in the respective year, i.e. women who are reported with the
	person group codes 101, 140, 143, 105, 106, 112, 113, 114, 118, 119, 120,
	149, 201, 203, 205, 999 and YYY and as full-time employees. Further
	information on the person group code can be found in the Appendix
	(Section 8.2) and information on the definition of full-time and part-time
	employment in Section 3.1.6. This means that trainees/apprentices and
	people in marginal part-time employment or in partial retirement are not
	taken into account.
	It must be taken into account that the value 0 can also be attributed to the
	employee group not being represented in the establishment in the
	previous year.
	Detailed information on the definition of outflows can be found in v.
Sensitive variable	No
Notes	This variable is a component of the BHP extension file "worker flows",
	which is only made available to users on application.
	The number of outflows of full-time male employees is not included in the
	BHP but can be calculated by the user (see Section 3.10).

# 5.2.5.9 Outflows part-time female employees (aus\_f\_tz)

Category	Description
Variable label	Outflows part-time female employees
Variable name	aus_f_tz
Data type	Numerical
Origin	ВеН

Category	Description
Detailed description	The variable contains the number of outflows of part-time female
	employees in the respective year, i.e. women who are reported with the
	person group codes 101, 140, 143, 105, 106, 112, 113, 114, 118, 119, 120,
	149, 201, 203, 205, 999 and YYY and as part-time employees. Further
	information on the person group code can be found in the Appendix
	(Section 8.2) and information on the definition of full-time and part-time
	employment in Section 3.1.6. This means that trainees/apprentices and
	people in marginal part-time employment or in partial retirement are not
	taken into account.
	It must be taken into account that the value 0 can also be attributed to the
	employee group not being represented in the establishment in the
	previous year.
	Detailed information on the definition of outflows can be found in
	Outflows (aus_ges).
Sensitive variable	No
Notes	This variable is a component of the BHP extension file "worker flows",
	which is only made available to users on application.
	The number of outflows of part-time male employees is not included in
	the BHP but can be calculated by the user (see Section 3.10).

#### 5.2.5.10 Outflows full-time regular workers (aus\_reg\_vz)

Category	Description
Variable label	Outflows full-time regular workers
Variable name	aus_reg_vz
Data type	Numerical
Origin	ВеН
Detailed description	The variable contains the number of outflows of full-time regular workers in the respective year, i.e. individuals who are reported with the person group codes 101, 113, 114, 140 and 143 and as full-time employees. Further information on the person group code can be found in the Appendix (Section 8.2) and information on the definition of full-time and part-time employment in Section 3.1.6. It must be taken into account that the value 0 can also be attributed to the employee group not being represented in the establishment in the previous year.  Detailed information on the definition of outflows can be found in Outflows (aus_ges).
Sensitive variable	No
Notes	This variable is a component of the BHP extension file "worker flows", which is only made available to users on application.

#### 5.2.5.11 Outflows temp. (aus\_temp)

12.5.122 Outrows terrip: (dus_terrip)	
Category	Description
Variable label	Outflows temp.
Variable name	aus_temp
Data type	Numerical
Origin	ВеН
Detailed description	This variable contains the number of outflows in the respective year that
	are temporary outflows.

Category	Description
	An outflow is regarded as temporary if the employee was not working in
	the establishment on the reference date of the 30.06. of the respective
	year but was working there on the reference date of the previous year and
	on the reference date of the following year (employment in t-1 and t+1 but
	not in t).
Sensitive variable	No
Notes	This variable is a component of the BHP extension file "worker flows",
	which is only made available to users on application.

#### 5.2.5.12 Outflows temp., female (aus\_temp\_f)

Category	Description
Variable label	Outflow temp., female
Variable name	aus_temp_f
Data type	Numerical
Origin	ВеН
Detailed description	This variable contains the number of outflows of female workers in the respective year that are temporary outflows.  An outflow is regarded as temporary if the employee was not working in the establishment on the reference date of the 30.06. of the respective year but was working there on the reference date of the previous year and on the reference date of the following year (employment in t-1 and t+1 but not in t).
Sensitive variable	No
Notes	This variable is a component of the BHP extension file "worker flows", which is only made available to users on application.

#### 5.2.5.13 Outflows, estab. change (aus\_bw)

Category	Description
Variable label	Outflows, estab. change
Variable name	aus_bw
Data type	Numerical
Origin	ВеН
Detailed description	This variable contains the number of outflows in the respective year that move to a different establishment. This means that the person was employed in the establishment on 30.06 of the previous year but is currently employed in a different establishment.  Detailed information on the definition of outflows can be found in Outflows (aus_ges).
Sensitive variable	No
Notes	This variable is a component of the BHP extension file "worker flows", which is only made available to users on application.

#### 5.2.5.14 Outflows estab. change, female (aus\_bw\_f)

5121512	7.2.3.14 Outrows estab. Change, remate (aus_bw_1)	
Category	Description	
Variable label	Outflows estab. change, female	
Variable name	aus_bw_f	
Data type	Numerical	
Origin	ВеН	

Category	Description
Detailed description	This variable contains the number of outflows of female workers in the
	respective year that move to a different establishment. This means that
	the person was employed in the establishment on 30.06 of the previous
	year but is currently employed in a different establishment.
	Detailed information on the definition of outflows can be found in
	Outflows (aus_ges).
Sensitive variable	No
Notes	This variable is a component of the BHP extension file "worker flows",
	which is only made available to users on application.

# 5.2.6 Outflows of employees by Blossfeld occupational group

# 5.2.6.1 Outflows agricultural occupations (aus\_bf\_agr)

Category	Description
Variable label	Outflows agricultural occupations
Variable name	aus_bf_agr
Data type	Numerical
Origin	ВеН
Detailed description	This variable contains the number of outflows of employees in
	agricultural occupations according to the Blossfeld classification of
	occupations in the respective year. It must be taken into account that the
	value 0 can also be attributed to the employee group not being
	represented in the establishment in the previous year.
	Detailed information on the definition of outflows can be found in
	Outflows (aus_ges). Detailed information on the Blossfeld classification of
	occupations can be found in No. agricultural occupations (az_bf_agr).
Sensitive variable	No
Notes	Due to the changeover from the Classification of Occupations 1988 (KldB
	1988) to the Classification of Occupations 2010 (KldB 2010) the variable
	has significant gaps for 2011. From 2012 onwards, the values of the KldB
	2010 were recoded to the categories of the KldB 1988 (see Section 4.6).
	This variable is a component of the BHP extension file "worker flows",
	which is only made available to users on application.

### 5.2.6.2 Outflows unskilled manual occupations (aus\_bf\_emb)

Category	Description
Variable label	Outflows unskilled manual occupations
Variable name	aus_bf_emb
Data type	Numerical
Origin	ВеН
Detailed description	This variable contains the number of outflows of employees in unskilled manual occupations according to the Blossfeld classification of occupations in the respective year. It must be taken into account that the value 0 can also be attributed to the employee group not being represented in the establishment in the previous year.  Detailed information on the definition of outflows can be found in Outflows (aus_ges). Detailed information on the Blossfeld classification of occupations can be found in No. agricultural occupations (az_bf_agr).

Category	Description
Sensitive variable	No
Notes	Due to the changeover from the Classification of Occupations 1988 (KldB
	1988) to the Classification of Occupations 2010 (KldB 2010) the variable
	has significant gaps for 2011. From 2012 onwards, the values of the KldB
	2010 were recoded to the categories of the KldB 1988 (see Section 4.6).
	This variable is a component of the BHP extension file "worker flows",
	which is only made available to users on application.

#### 5.2.6.3 Outflows unskilled services (aus\_bf\_edi)

Category	Description
Variable label	Outflows unskilled services
Variable name	aus_bf_edi
Data type	Numerical
Origin	ВеН
Detailed description	This variable contains the number of outflows of employees in unskilled services according to the Blossfeld classification of occupations in the respective year. It must be taken into account that the value 0 can also be attributed to the employee group not being represented in the establishment in the previous year.  Detailed information on the definition of outflows can be found in Outflows (aus_ges). Detailed information on the Blossfeld classification of occupations can be found in No. agricultural occupations (az_bf_agr).
Sensitive variable	No
Notes	Due to the changeover from the Classification of Occupations 1988 (KldB 1988) to the Classification of Occupations 2010 (KldB 2010) the variable has significant gaps for 2011. From 2012 onwards, the values of the KldB 2010 were recoded to the categories of the KldB 1988 (see Section 4.6). This variable is a component of the BHP extension file "worker flows", which is only made available to users on application.

### 5.2.6.4 Outflows unskilled commercial and admin. occupations (aus\_bf\_evb)

Category	Description
Variable label	Outflows unskilled commercial and admin. occupations
Variable name	aus_bf_evb
Data type	Numerical
Origin	ВеН
Detailed description	This variable contains the number of outflows of employees in unskilled commercial and administrative occupations according to the Blossfeld classification of occupations in the respective year. It must be taken into account that the value 0 can also be attributed to the employee group not being represented in the establishment in the previous year.  Detailed information on the definition of outflows can be found in Outflows (aus_ges). Detailed information on the Blossfeld classification of
	occupations can be found in No. agricultural occupations (az_bf_agr).
Sensitive variable	No
Notes	Due to the changeover from the Classification of Occupations 1988 (KldB 1988) to the Classification of Occupations 2010 (KldB 2010) the variable has significant gaps for 2011. From 2012 onwards, the values of the KldB 2010 were recoded to the categories of the KldB 1988 (see Section 4.6).

Category	Description
	This variable is a component of the BHP extension file "worker flows",
	which is only made available to users on application.

### 5.2.6.5 Outflows skilled manual occupations (aus\_bf\_qmb)

Category	Description
Variable label	Outflows skilled manual occupations
Variable name	aus_bf_qmb
Data type	Numerical
Origin	ВеН
Detailed description	This variable contains the number of outflows of employees in skilled manual occupations according to the Blossfeld classification of occupations in the respective year. It must be taken into account that the value 0 can also be attributed to the employee group not being represented in the establishment in the previous year.  Detailed information on the definition of outflows can be found in Outflows (aus_ges). Detailed information on the Blossfeld classification of occupations can be found in No. agricultural occupations (az_bf_agr).
Sensitive variable	No
Notes	Due to the changeover from the Classification of Occupations 1988 (KldB 1988) to the Classification of Occupations 2010 (KldB 2010) the variable has significant gaps for 2011. From 2012 onwards, the values of the KldB 2010 were recoded to the categories of the KldB 1988 (see Section 4.6). This variable is a component of the BHP extension file "worker flows", which is only made available to users on application.

#### 5.2.6.6 Outflows skilled services (aus\_bf\_qdi)

Category	Description
Variable label	Outflows skilled services
Variable name	aus_bf_qdi
Data type	Numerical
Origin	ВеН
Detailed description	Due to the changeover from the Classification of Occupations 1988 (KldB
	1988) to the Classification of Occupations 2010 (KldB 2010) the variable
	has significant gaps for 2011. From 2012 onwards, the values of the KldB
	2010 were recoded to the categories of the KldB 1988 (see Section 4.6).
	This variable contains the number of outflows of employees in skilled
	services occupations according to the Blossfeld classification of
	occupations in the respective year. It must be taken into account that the
	value 0 can also be attributed to the employee group not being
	represented in the establishment in the previous year.
	Detailed information on the definition of outflows can be found in
	Outflows (aus_ges). Detailed information on the Blossfeld classification of
	occupations can be found in No. agricultural occupations (az_bf_agr).
Sensitive variable	No
Notes	This variable is a component of the BHP extension file "worker flows",
	which is only made available to users on application.

#### 5.2.6.7 Outflows skilled commercial and admin. occupations (aus\_bf\_qvb)

Category	Description
Variable label	Outflows skilled commercial and admin. occupations

Category	Description
Variable name	aus_bf_qvb
Data type	Numerical
Origin	ВеН
Detailed description	This variable contains the number of outflows of employees in skilled
	commercial and administrative occupations according to the Blossfeld
	classification of occupations in the respective year. It must be taken into
	account that the value 0 can also be attributed to the employee group not
	being represented in the establishment in the previous year.
	Detailed information on the definition of outflows can be found in
	Outflows (aus_ges). Detailed information on the Blossfeld classification of
	occupations can be found in No. agricultural occupations (az_bf_agr).
Sensitive variable	No
Notes	Due to the changeover from the Classification of Occupations 1988 (KldB
	1988) to the Classification of Occupations 2010 (KldB 2010) the variable
	has significant gaps for 2011. From 2012 onwards, the values of the KldB
	2010 were recoded to the categories of the KldB 1988 (see Section 4.6).
	This variable is a component of the BHP extension file "worker flows",
	which is only made available to users on application.

# 5.2.6.8 Outflows technicians (aus\_bf\_tec)

Category	Description
Variable label	Outflows technicians
Variable name	aus_bf_tec
Data type	Numerical
Origin	ВеН
Detailed description	This variable contains the number of outflows of employed technicians according to the Blossfeld classification of occupations in the respective year. It must be taken into account that the value 0 can also be attributed to the employee group not being represented in the establishment in the previous year.  Detailed information on the definition of outflows can be found in Outflows (aus_ges). Detailed information on the Blossfeld classification of occupations can be found in No. agricultural occupations (az_bf_agr).
Sensitive variable	No
Notes	Due to the changeover from the Classification of Occupations 1988 (KldB 1988) to the Classification of Occupations 2010 (KldB 2010) the variable has significant gaps for 2011. From 2012 onwards, the values of the KldB 2010 were recoded to the categories of the KldB 1988 (see Section 4.6). This variable is a component of the BHP extension file "worker flows", which is only made available to users on application.

### 5.2.6.9 Outflows semiprofessions (aus\_bf\_semi)

Category	Description
Variable label	Outflows semiprofessions
Variable name	aus_bf_semi
Data type	Numerical
Origin	ВеН
Detailed description	This variable contains the number of outflows of employed
	semiprofessions according to the Blossfeld classification of occupations

Category	Description
	in the respective year. It must be taken into account that the value 0 can
	also be attributed to the employee group not being represented in the
	establishment in the previous year.
	Detailed information on the definition of outflows can be found in
	Outflows (aus_ges). Detailed information on the Blossfeld classification of
	occupations can be found in No. agricultural occupations (az_bf_agr).
Sensitive variable	No
Notes	Due to the changeover from the Classification of Occupations 1988 (KldB
	1988) to the Classification of Occupations 2010 (KldB 2010) the variable
	has significant gaps for 2011. From 2012 onwards, the values of the KldB
	2010 were recoded to the categories of the KldB 1988 (see Section 4.6).
	This variable is a component of the BHP extension file "worker flows",
	which is only made available to users on application.

### 5.2.6.10 Outflows engineers (aus\_bf\_ing)

Category	Description
Variable label	Outflows engineers
Variable name	aus_bf_ing
Data type	Numerical
Origin	ВеН
Detailed description	This variable contains the number of outflows of employed engineers
	according to the Blossfeld classification of occupations in the respective
	year. It must be taken into account that the value 0 can also be attributed
	to the employee group not being represented in the establishment in the
	previous year.
	Detailed information on the definition of outflows can be found in
	Outflows (aus_ges). Detailed information on the Blossfeld classification of
	occupations can be found in No. agricultural occupations (az_bf_agr).
Sensitive variable	No
Notes	Due to the changeover from the Classification of Occupations 1988 (KldB
	1988) to the Classification of Occupations 2010 (KldB 2010) the variable
	has significant gaps for 2011. From 2012 onwards, the values of the KldB
	2010 were recoded to the categories of the KldB 1988 (see Section 4.6).
	This variable is a component of the BHP extension file "worker flows",
	which is only made available to users on application.

### 5.2.6.11 Outflows professions (aus\_bf\_prof)

Category	Description
Variable label	Outflows professions
Variable name	aus_bf_prof
Data type	Numerical
Origin	ВеН
Detailed description	This variable contains the number of outflows of employed professions according to the Blossfeld classification of occupations in the respective year. It must be taken into account that the value 0 can also be attributed to the employee group not being represented in the establishment in the previous year.  Detailed information on the definition of outflows can be found in Outflows (aus_ges). Detailed information on the Blossfeld classification of occupations can be found in No. agricultural occupations (az_bf_agr).

Category	Description
Sensitive variable	No
Notes	Due to the changeover from the Classification of Occupations 1988 (KldB
	1988) to the Classification of Occupations 2010 (KldB 2010) the variable
	has significant gaps for 2011. From 2012 onwards, the values of the KldB
	2010 were recoded to the categories of the KldB 1988 (see Section 4.6).
	This variable is a component of the BHP extension file "worker flows",
	which is only made available to users on application.

### 5.2.6.12 Outflows managers (aus\_bf\_man)

Category	Description
Variable label	Outflows managers
Variable name	aus_bf_man
Data type	Numerical
Origin	ВеН
Detailed description	This variable contains the number of outflows of employed managers according to the Blossfeld classification of occupations in the respective year. It must be taken into account that the value 0 can also be attributed to the employee group not being represented in the establishment in the previous year.  Detailed information on the definition of outflows can be found in Outflows (aus_ges). Detailed information on the Blossfeld classification of occupations can be found in No. agricultural occupations (az_bf_agr).
Sensitive variable	No
Notes	Due to the changeover from the Classification of Occupations 1988 (KldB 1988) to the Classification of Occupations 2010 (KldB 2010) the variable has significant gaps for 2011. From 2012 onwards, the values of the KldB 2010 were recoded to the categories of the KldB 1988 (see Section 4.6). This variable is a component of the BHP extension file "worker flows", which is only made available to users on application.

# 5.2.7 Outflows by age class

#### 5.2.7.1 Outflows aged 15–19 (aus\_15\_19)

Category	Description
Variable label	Outflows aged 15-19
Variable name	aus_15_19
Data type	Numerical
Origin	ВеН
Detailed description	This variable contains the number of worker outflows aged between 15 and 19 in the respective year. It must be taken into account that the value 0 can also be attributed to the employee group not being represented in the establishment in the previous year.  Detailed information on the definition of outflows can be found in Outflows (aus_ges).
Sensitive variable	No
Notes	This variable is a component of the BHP extension file "worker flows", which is only made available to users on application.

#### 5.2.7.2 Outflows aged 20–24 (aus\_20\_24)

Category	Description
Variable label	Outflows aged 20-24
Variable name	aus_20_24
Data type	Numerical
Origin	ВеН
Detailed description	This variable contains the number of worker outflows aged between 20 and 24 in the respective year. It must be taken into account that the value 0 can also be attributed to the employee group not being represented in the establishment in the previous year.  Detailed information on the definition of outflows can be found in Outflows (aus_ges).
Sensitive variable	No
Notes	This variable is a component of the BHP extension file "worker flows", which is only made available to users on application.

### 5.2.7.3 Outflows aged 25–29 (aus\_25\_29)

Category	Description
Variable label	Outflows aged 25-29
Variable name	aus_25_29
Data type	Numerical
Origin	ВеН
Detailed description	This variable contains the number of worker outflows aged between 25 and 29 in the respective year. It must be taken into account that the value 0 can also be attributed to the employee group not being represented in the establishment in the previous year.  Detailed information on the definition of outflows can be found in Outflows (aus_ges).
Sensitive variable	No
Notes	This variable is a component of the BHP extension file "worker flows", which is only made available to users on application.

# 5.2.7.4 Outflows aged 30–34 (aus\_30\_34)

Category	Description
Variable label	Outflows aged 30-34
Variable name	aus_30_34
Data type	Numerical
Origin	ВеН
Detailed description	This variable contains the number of worker outflows aged between 30 and 34 in the respective year. It must be taken into account that the value 0 can also be attributed to the employee group not being represented in the establishment in the previous year.  Detailed information on the definition of outflows can be found in
	Outflows (aus_ges).
Sensitive variable	No
Notes	This variable is a component of the BHP extension file "worker flows",
	which is only made available to users on application.

#### 5.2.7.5 Outflows aged 35–39 (aus\_35\_39)

Category	Description
Variable label	Outflows aged 35-39
Variable name	aus_35_39
Data type	Numerical
Origin	ВеН
Detailed description	This variable contains the number of worker outflows aged between 35 and 39 in the respective year. It must be taken into account that the value 0 can also be attributed to the employee group not being represented in the establishment in the previous year.  Detailed information on the definition of outflows can be found in Outflows (aus_ges).
Sensitive variable	No
Notes	This variable is a component of the BHP extension file "worker flows", which is only made available to users on application.

# 5.2.7.6 Outflows aged 40-44 (aus\_40\_44)

Category	Description
Variable label	Outflows aged 40-44
Variable name	aus_40_44
Data type	Numerical
Origin	ВеН
Detailed description	This variable contains the number of worker outflows aged between 40 and 44 in the respective year. It must be taken into account that the value 0 can also be attributed to the employee group not being represented in the establishment in the previous year.  Detailed information on the definition of outflows can be found in Outflows (aus_ges).
Sensitive variable	No
Notes	This variable is a component of the BHP extension file "worker flows", which is only made available to users on application.

# 5.2.7.7 Outflows aged 45-49 (aus\_45\_49)

Category	Description
Variable label	Outflows aged 45-49
Variable name	aus_45_49
Data type	Numerical
Origin	ВеН
Detailed description	This variable contains the number of worker outflows aged between 45 and 49 in the respective year. It must be taken into account that the value 0 can also be attributed to the employee group not being represented in the establishment in the previous year.  Detailed information on the definition of outflows can be found in Outflows (aus_ges).
Sensitive variable	No
Notes	This variable is a component of the BHP extension file "worker flows",
	which is only made available to users on application.

#### 5.2.7.8 Outflows aged 50-54 (aus\_50\_54)

Category	Description
Variable label	Outflows aged 50-54
Variable name	aus_50_54
Data type	Numerical
Origin	ВеН
Detailed description	This variable contains the number of worker outflows aged between 50 and 54 in the respective year. It must be taken into account that the value 0 can also be attributed to the employee group not being represented in the establishment in the previous year.  Detailed information on the definition of outflows can be found in
Sensitive variable	Outflows (aus_ges).  No
Notes	This variable is a component of the BHP extension file "worker flows", which is only made available to users on application.

# 5.2.7.9 Outflows aged 55-59 (aus\_55\_59)

Category	Description
Variable label	Outflows aged 55-59
Variable name	aus_55_59
Data type	Numerical
Origin	ВеН
Detailed description	This variable contains the number of worker outflows aged between 55
	and 59 in the respective year. It must be taken into account that the value
	0 can also be attributed to the employee group not being represented in
	the establishment in the previous year.
	Detailed information on the definition of outflows can be found in
	Outflows (aus_ges).
Sensitive variable	No
Notes	This variable is a component of the BHP extension file "worker flows",
	which is only made available to users on application.

# 5.2.7.10 Outflows aged 60-64 (aus\_60\_64)

Category	Description
Variable label	Outflows aged 60-64
Variable name	aus_60_64
Data type	Numerical
Origin	ВеН
Detailed description	This variable contains the number of worker outflows aged between 60 and 64 in the respective year. It must be taken into account that the value 0 can also be attributed to the employee group not being represented in the establishment in the previous year.
	Detailed information on the definition of outflows can be found in Outflows (aus_ges).
Sensitive variable	No
Notes	This variable is a component of the BHP extension file "worker flows", which is only made available to users on application.

#### 5.2.7.11 Outflows aged >64 (aus\_ab65)

Category	Description
Variable label	outflows aged >64
Variable name	aus_ab65
Data type	Numerical
Origin	ВеН
Detailed description	This variable contains the number of worker outflows aged 65 or above in the respective year. It must be taken into account that the value 0 can also be attributed to the employee group not being represented in the establishment in the previous year.  Detailed information on the definition of outflows can be found in Outflows (aus_ges).
Sensitive variable	No
Notes	This variable is a component of the BHP extension file "worker flows", which is only made available to users on application.

#### 5.2.8 Job tenure

### 5.2.8.1 Outflows job tenure < 4 years (aus\_senio\_1)

Category	Description
Variable label	Outflows job tenure <4 years
Variable name	aus_senio_1
Data type	Numerical
Origin	ВеН
Detailed description	This variable contains the number of worker outflows in the respective year after 1-3 years of job tenure. It must be taken into account that the value 0 can also be attributed to the employee group not being represented in the establishment in the previous year.  Detailed information on the definition of outflows can be found in Outflows (aus_ges).
Sensitive variable	No
Notes	This variable is a component of the BHP extension file "worker flows", which is only made available to users on application.

### 5.2.8.2 Outflows job tenure 4–9 years (aus\_senio\_2)

Category	Description
Variable label	Outflows job tenure 4-9 years
f	aus_senio_2
Data type	Numerical
Origin	ВеН
Detailed description	This variable contains the number of worker outflows in the respective year after 4-9 years of job tenure. It must be taken into account that the value 0 can also be attributed to the employee group not being represented in the establishment in the previous year.  Detailed information on the definition of outflows can be found in Outflows (aus_ges).
Sensitive variable	No
Notes	This variable is a component of the BHP extension file "worker flows", which is only made available to users on application.

#### 5.2.8.3 Outflows job tenure > 9 years (aus\_senio\_3)

Category	Description
Variable label	Outflows job tenure >9 years
Variable name	aus_senio_3
Data type	Numerical
Origin	ВеН
Detailed description	This variable contains the number of worker outflows in the respective year after 10 or more years of job tenure. It must be taken into account that the value 0 can also be attributed to the employee group not being represented in the establishment in the previous year.  Detailed information on the definition of outflows can be found in Outflows (aus_ges).
Sensitive variable	No
Notes	This variable is a component of the BHP extension file "worker flows", which is only made available to users on application.

# 5.3 Extension file – entry and exit

#### 5.3.1 Establishment variables

### 5.3.1.1 Establishment ID (bhp\_betnr)

Category	Description
Variable label	Establishment id
Variable name	bhp_betnr
Data type	Numerical
Origin	ВеН
Detailed description	To make the data anonymous, the original establishment numbers allocated by the Federal Employment Agency are replaced by randomly generated, yet unambiguous establishment IDs. Further information on the allocation of establishment numbers and on the definition of an establishment can be found in Section 2.2.  The artificial establishment ID may be used to merge the yearly data of the core dataset to create a panel dataset and to add the extension files and the file with the time-consistent classifications of economic activities to the sets of yearly data of the core dataset.
Sensitive variable	No

#### 5.3.1.2 Year (jahr)

Category	Description
Variable label	Year
Variable name	Jahr
Data type	Numerical
Origin	ВеН
Detailed description	This variable contains the year for which the entries and exits were
	calculated. In the case of establishment closures, the exits are shown for
	the year following the closure.
Sensitive variable	No
Notes	This variable is a component of the BHP extension file "entry and exit",
	which is only made available to users on application.

#### 5.3.2 Entry

### 5.3.2.1 Entry type (eintritt)

Category	Description
Variable label	Entry type
Variable name	eintritt
Data type	Numerical
Origin	ВеН
Detailed description	This variable contains the establishment's entry status. A distinction is made between whether it is a genuine new establishment start-up or only a spin-off of part of an existing establishment or a change of establishment number.  The entry status is assigned by examining worker flows in the year of entry. Detailed information about this procedure can be found in Section 3.5.1 and in Hethey and Schmieder (2010).  Variable label:  1 ID change 2 Spin-off/pulled 3 Spin-off/pushed 4 New estab. (small) 5 New estab. (medium & large) 6 New estab. (chunky) 7 Unclear
Sensitive variable	No
Notes	This variable is a component of the BHP extension file "entry and exit",
	which is only made available to users on application.

#### 5.3.2.2 Employment of bhp\_betnr in year (besch)

Category	Description
Variable label	Employment of betnr in year
Variable name	besch
Data type	Numerical
Origin	ВеН
Detailed description	This variable contains the total number of employees as of the reference date of the year of entry.  The variable is an auxiliary variable to determine an establishment's entry status (see the variable "Entry type (eintritt)"). Detailed information about this procedure can be found in Section 3.5.1 and in Hethey and Schmieder (2010).
Sensitive variable	No
Notes	This variable is a component of the BHP extension file "entry and exit", which is only made available to users on application.

# 5.3.2.3 Inflow from predecessor to bhp\_betnr (inflow)

Category	Description
Variable label	Inflow from predecessor to betnr
Variable name	inflow
Data type	Numerical
Origin	ВеН

Category	Description
Detailed description	This variable contains the number of employees who switch from the predecessor establishment to the establishment under examination (as of the reference date of the year of entry). Only the predecessor establishment from which the most employees switch to the new establishment – the maximum clustered inflow – is taken into account.  The variable is an auxiliary variable to determine an establishment's entry status (see the variable "Entry type (eintritt)"). Detailed information about this procedure can be found in Section 3.5.1 and in Hethey and Schmieder (2010).
Sensitive variable	no
Notes	This variable is a component of the BHP extension file "entry and exit", which is only made available to users on application.

# 5.3.2.4 Establishment ID predecessor (bhp\_betnr\_vor)

Category	Description
Variable label	Establishment id predecessor
Variable name	bhp_betnr_vor
Data type	Numerical
Origin	ВеН
Detailed description	Artificial establishment ID for BHP 7519 of the establishment from which most of the employees (maximum clustered inflow) come in the year of entry of the establishment under examination (predecessor establishment).  The variable is an auxiliary variable to determine an establishment's entry status (see the variable "Entry type (eintritt)"). Detailed information about this procedure can be found in Section 3.5.1 and in Hethey and Schmieder (2010).
Sensitive variable	no
Notes	This variable is a component of the BHP extension file "entry and exit",
	which is only made available to users on application.

### 5.3.2.5 Employment predecessor one year before (besch\_vor)

Category	Description
Variable label	Employment predecessor one year before
Variable name	besch_vor
Data type	Numerical
Origin	ВеН
Detailed description	This variable contains the total number of employees in the predecessor establishment as of the reference date the year before the establishment was founded  The variable is an auxiliary variable to determine an establishment's entry status (see the variable "Entry type (eintritt)"). Detailed information about this procedure can be found in Section 3.5.1 and in Hethey and Schmieder (2010).
Sensitive variable	no
Notes	This variable is a component of the BHP extension file "entry and exit", which is only made available to users on application.

#### 5.3.2.6 Predecessor exits (status\_vor)

Category	Description
Variable label	Predecessor exits
Variable name	status_vor
Data type	Numerical
Origin	ВеН
Detailed description	This variable contains information about the status of the predecessor
	establishment. It distinguishes whether the establishment still exists or is
	being closed down.
	The variable is an auxiliary variable to determine an establishment's entry
	status (see the variable "Entry type (eintritt)"). Detailed information about
	this procedure can be found in Section 3.5.1 and in Hethey and Schmieder
	(2010).
	Values of the variable:
	0 Predecessor continues
	1 Predecessor exits
Sensitive variable	no
Notes	This variable is a component of the BHP extension file "entry and exit",
	which is only made available to users on application.

#### 5.3.3 Exit

#### 5.3.3.1 Exit type (austritt)

Category	Description
Variable label	Exit type
Variable name	austritt
Data type	Numerical
Origin	ВеН
Detailed description	This variable contains details regarding the type of exit of the
	establishment. It distinguishes first and foremost whether it is a genuine
	closure or simply a take-over by another establishment or a change of
	establishment number.
	The exit status is assigned by examining worker flows in the year of exit.
	Detailed information about this procedure can be found in Section 3.5.1
	and in Hethey and Schmieder (2010).
	Variable label:
	1 ID change
	2 Take-over/restructuring
	3 Spin-off/pushed
	4 Small death
	5 Atomized death
	6 Chunky death
	7 Unclear
Sensitive variable	no
Notes	This variable is a component of the BHP extension file "entry and exit",
	which is only made available to users on application.

#### 5.3.3.2 Employment of betnr in year (besch)

Category	Description
Variable label	Employment of betnr in year

Category	Description
Variable name	besch
Data type	Numerical
Origin	ВеН
Detailed description	This variable contains the total number of employees as of the reference date of the year of exit.  The variable is an auxiliary variable to determine an establishment's exit status (see the variable "Exit type (austritt)"). Detailed information about this procedure can be found in Section 3.5.1 and in Hethey and Schmieder (2010).
Sensitive variable	no
Notes	This variable is a component of the BHP extension file "entry and exit, which is only made available to users on application.

### 5.3.3.3 Outflow from betnr to successor (outflow)

Category	Description
Variable label	Outflow from betnr to successor
Variable name	outflow
Data type	Numerical
Origin	ВеН
Detailed description	This variable contains the number of employees who switch to the
	successor establishment after the exit of the establishment under
	examination. Only the successor establishment to which the most
	employees switch from the old establishment (the maximum clustered
	outflow) is taken into account.
	The variable is an auxiliary variable to determine an establishment's exit status (see the variable "Entry type (eintritt)"). Detailed information about
	this procedure can be found in Section 3.5.1 and in Hethey and Schmieder
	(2010).
Sensitive variable	no
Notes	This variable is a component of the BHP extension file "entry and exit",
	which is only made available to users on application.

#### 5.3.3.4 Establishment ID successor (bhp\_betnr\_nach)

Category	Description
Variable label	Establishment id successor
Variable name	bhp_betnr_nach
Data type	Numerical
Origin	ВеН
Detailed description	Artificial establishment ID for BHP 7519 of the establishment to which most of the employees (maximum clustered inflow) move after the exit of the establishment under examination (successor establishment). The variable is an auxiliary variable to determine an establishment's exit status (see the variable "Entry type (eintritt)"). Detailed information about this procedure can be found in Section 3.5.1 and in Hethey and Schmieder (2010).
Sensitive variable	no
Notes	This variable is a component of the BHP extension file "entry and exit", which is only made available to users on application.

#### 5.3.3.5 Employment successor one year later (besch\_nach)

Category	Description
Variable label	Employment successor one year later
Variable name	besch_nach
Data type	Numerical
Origin	ВеН
Detailed description	This variable contains the total number of employees in the successor establishment as of the reference date of the year following the closure. The variable is an auxiliary variable to determine an establishment's exit status (see the variable "Entry type (eintritt)"). Detailed information about this procedure can be found in Section 3.5.1 and in Hethey and Schmieder (2010).
Sensitive variable	no
Notes	This variable is a component of the BHP extension file "entry and exit", which is only made available to users on application.

#### 5.3.3.6 Successor is entrant (status\_nach)

Category	Description
Variable label	Successor is entrant
Variable name	status_nach
Data type	Numerical
Origin	ВеН
Detailed description	This variable contains information about the status of the successor establishment. It distinguishes whether the successor is a new establishment or one that was established previously.  The variable is an auxiliary variable to determine an establishment's exit status (see the variable "Entry type (eintritt)"). Detailed information about this procedure can be found in Section 3.5.1 and in Hethey and Schmieder (2010).  Variable label:  0 Successor exists
	1 Successor is entrant
Sensitive variable	no
Notes	This variable is a component of the BHP extension file "entry and exit", which is only made available to users on application.

# 5.4 Time-consistent industry codes

#### 5.4.1 Establishment variables

#### 5.4.1.1 Establishment ID (bhp\_betnr)

Category	Description
Variable label	Establishment id
Variable name	bhp_betnr
Data type	Numerical
Origin	ВеН
Detailed description	To make the data anonymous, the original establishment numbers
	allocated by the Federal Employment Agency are replaced by randomly
	generated, yet unambiguous establishment IDs. Further information on
	the allocation of establishment numbers and on the definition of an

Category	Description
	establishment can be found in Section 2.2.
	The artificial establishment ID may be used to merge the yearly data of the
	core dataset to create a panel dataset and to add the extension files and
	the file with the time-consistent classifications of economic activities to
	the sets of yearly data of the core dataset.
Sensitive variable	no

#### 5.4.1.2 Year (jahr)

Category	Description
Variable label	Year
Variable name	jahr
Data type	Numerical
Origin	ВеН
Detailed description	This variable contains the year for which the time-consistent
	classifications of economic activities were generated.
Sensitive variable	no

#### 5.4.2 Generated variables

#### 5.4.2.1 w73\_3 completed by extrapolation/imputation (w73\_3\_gen)

Category	Description
Variable label	w73_3 completed by extrapolation/imputation
Variable name	w73_3_gen
Data type	Numerical
Origin	ВеН
Detailed description	This variable contains the completed economic activities in accordance
	with the classification WS73 as a 3-digit code. A detailed description of
	this procedure can be found in Eberle et al. (2011).
Sensitive variable	no

#### 5.4.2.2 Type of imputation w73\_3 (group\_w73\_3)

Category	Description
Variable label	Type of imputation w73_3
Variable name	group_w73_3
Data type	Numerical
Origin	ВеН
Detailed description	This variable contains the type of imputation used for the variable
	"w73_3_gen". A detailed description of this procedure can be found in
	Eberle et al. (2011).
	Values of the variable:
	0 Original value
	1 Remains missing
	2 Extrapolated
	3 Imp. using w93_5
Sensitive variable	no

### 5.4.2.3 w93\_3 completed by extrapolation/imputation (w93\_3\_gen)

Category	Description
Variable label	w93_3 completed by extrapolation/imputation
Variable name	w93_3_gen

Category	Description
Data type	Numerical
Origin	ВеН
Detailed description	This variable contains the completed economic activities in accordance with the WZ93 classification as a 3-digit code. A detailed description of this procedure can be found in Eberle et al. (2011).
Sensitive variable	no

### 5.4.2.4 Type of imputation w93\_3 (group\_w93\_3)

Category	Description
Variable label	Type of imputation w93_3
Variable name	group_w93_3
Data type	Numerical
Origin	ВеН
Detailed description	This variable contains the type of imputation used for the variable
	"w93_3_gen". A detailed description of this procedure can be found in
	Eberle et al. (2011).
	Values of the variable:
	0 Original value
	1 Remains missing
	2 Extrapolated
	3 lmp. using w03_5
	4 2nd imp. using w73_3
Sensitive variable	no

### 5.4.2.5 w08\_3 completed by extrapolation/imputation (w08\_3\_gen)

Category	Description
Variable label	w08_3 completed by extrapolation/imputation
Variable name	w08_3_gen
Data type	Numerical
Origin	ВеН
Detailed description	This variable contains the completed economic activities in accordance with the WZ08 classification as a 3-digit code. The variable is computed following the method for generating time-consistent industry codes described in Eberle et al. (2011).
Sensitive variable	no

### 5.4.2.6 Type of imputation w08\_3 (group\_w08\_3)

Category	Description
Variable label	Type of imputation w08_3
Variable name	group_w08_3
Data type	Numerical
Origin	ВеН
Detailed description	This variable contains the type of imputation used for the variable
	"w08_3_gen".
	Values of the variable:
	0 Original value
	1 Remains missing
	2 Extrapolated
	3 Imputed

Category	Description
Sensitive variable	no

# 5.5 Extension file – bankruptcies

### 5.5.1 Establishment variables

### 5.5.1.1 Establishment ID (bhp\_betnr)

Category	Description
Variable label	Establishment id
Variable name	bhp_betnr
Data type	Numerical
Origin	ВеН
Detailed description	To make the data anonymous, the original establishment numbers allocated by the Federal Employment Agency are replaced by randomly generated, yet unambiguous establishment IDs. Further information on the allocation of establishment numbers and on the definition of an establishment can be found in Section 2.2.  The artificial establishment ID may be used to merge the yearly data of the core dataset to create a panel dataset and to add the extension files and the file with the time-consistent classifications of economic activities to the sets of yearly data of the core dataset.
Sensitive variable	no

### 5.5.2 Bankruptcies

### 5.5.2.1 Source: monitoring (iv\_monitoring)

Category	Description
Variable label	Source: monitoring
Variable name	iv_monitoring
Data type	Numerical
Origin	Data of the statistics department of the Federal Employment Agency
Detailed description	This variable indicates if the "monitoring" data (see section 3.6) was used
	to identify the bankrupt establishment.
	Variable label:
	0 No
	1 Yes
Sensitive variable	no
Notes	This variable is a component of the BHP extension file "bankruptcies",
	which is only made available to users on application.

### 5.5.2.2 Source: employment notification (iv\_meldung)

Category	Description
Variable label	Source: employment notification
Variable name	iv_meldung
Data type	Numerical
Origin	ВеН
Detailed description	This variable indicates if the "notification" data (see section 3.6) was used
	to identify the bankrupt establishment.
	Variable label:

Category	Description
	0 No
	1 Yes
Sensitive variable	no
Notes	This variable is a component of the BHP extension file "bankruptcies",
	which is only made available to users on application.

### 5.5.2.3 Source: application for Insolvenzgeld (iv\_geld)

Category	Description
Variable label	Source: application for Insolvenzgeld
Variable name	iv_geld
Data type	Numerical
Origin	Data of the statistics department of the Federal Employment Agency
Detailed description	This variable indicates if the "application for Insolvenzgeld" data (see section 3.6) was used to identify the bankrupt establishment.  Variable label:  0 No 1 Yes
Sensitive variable	no
Notes	This variable is a component of the BHP extension file "bankruptcies", which is only made available to users on application.

### 5.5.2.4 First year: monitoring (iv\_monitoring\_begjahr)

Category	Description
Variable label	First year: monitoring
Variable name	iv_monitoring_begjahr
Data type	Numerical
Origin	Data of the statistics department of the Federal Employment Agency
Detailed description	This variable contains the first year of the time span the "monitoring"
	data (see section 3.6) on bankruptcies refer to.
Sensitive variable	no
Notes	This variable is a component of the BHP extension file "bankruptcies",
	which is only made available to users on application.

### 5.5.2.5 First year: employment notification (iv\_meldung\_begjahr)

Category	Description
Variable label	First year: employment notification
Variable name	iv_meldung_begjahr
Data type	Numerical
Origin	ВеН
Detailed description	This variable contains the first year of the time span the "notification"
	data (see section 3.6) on bankruptcies refer to.
Sensitive variable	no
Notes	This variable is a component of the BHP extension file "bankruptcies",
	which is only made available to users on application.

### 5.5.2.6 Last year: employment notification (iv\_meldung\_endjahr)

Category	Description
Variable label	Last year: employment notification
Variable name	iv_meldung_endjahr

Category	Description
Data type	Numerical
Origin	ВеН
Detailed description	This variable contains the last year of the time span the "notification"
	data (see section 3.6) on bankruptcies refer to
Sensitive variable	no
Notes	This variable is a component of the BHP extension file "bankruptcies",
	which is only made available to users on application.

## 5.5.2.7 First year: application for Insolvenzgeld (iv\_geld\_begjahr)

Category	Description	
Variable label	First year: application for Insolvenzgeld	
Variable name	iv_geld_begjahr	
Data type	Numerical	
Origin	Data of the statistics department of the Federal Employment Agency	
Detailed description	This variable contains the first year of the time span the "application for	
	Insolvenzgeld" data (see section 3.6) on bankruptcies refer to.	
Sensitive variable	no	
Notes	This variable is a component of the BHP extension file "bankruptcies",	
	which is only made available to users on application.	

## ${\bf 5.5.2.8 \ \ Last\ year: application\ for\ Insolvenzgeld\ (iv\_geld\_endjahr)}$

Category	Description	
Variable label	Last year: application for Insolvenzgeld	
Variable name	iv_geld_endjahr	
Data type	Numerical	
Origin	Data of the statistics department of the Federal Employment Agency	
Detailed description	This variable contains the last year of the time span the "application for	
	Insolvenzgeld" data (see section 3.6) on bankruptcies refer to.	
Sensitive variable	no	
Notes	This variable is a component of the BHP extension file "bankruptcies",	
	which is only made available to users on application.	

# 6 References

Bender, Stefan; Hilzendegen, Jürgen; Rohwer, Götz; Rudolph, Helmut (1996): Die IAB-Beschäftigtenstichprobe 1975-1990. Beiträge zur Arbeitsmarkt- und Berufsforschung 197, Nürnberg (only available in German).

Bertat, Thomas; Dundler, Agnes; Grimm, Christopher; Kiewitt, Jochen; Schomaker, Christine; Schridde, Henning; Zemann, Christian (2013): Neue Erhebungsinhalte "Arbeitszeit", "ausgeübte Tätigkeit", sowie "Schul- und Berufsabschluss" in der Beschäftigungsstatistik. Methodenbericht der Statistik der Bundesagentur für Arbeit, Nürnberg. URL: <a href="https://statistik.arbeitsagentur.de/DE/Statischer-Content/Grundlagen/Methodik-">https://statistik.arbeitsagentur.de/DE/Statischer-Content/Grundlagen/Methodik-</a>

Qualitaet/Methodenberichte/Beschaeftigungsstatistik/Generische-Publikationen/MB-

Arbeitszeit-ausgeuebte-Taetigkeit-Schul-und-

Berufsabschluss.pdf? blob=publicationFile&v=4

(Accessed: 26.04.2022, only available in German).

**Blossfeld, Hans-Peter** (1987): Labor Market Entry and the Sexual Segregation of Careers in the Federal Republic of Germany. In: The American Journal of Sociology 93 (1), pp. 89–118.

**Bundesagentur für Arbeit (Ed.)** (2007): Handbuch für die Betriebsnummernvergabe und -pflege im Rahmen des Meldeverfahren zur Sozialversicherung. Edition December 2007, Nürnberg (only available in German).

**Bundesagentur für Arbeit (Ed.)** (2011a): Klassifizierung der Berufe 2010. Bd.1: Systematischer und alphabetischer Teil mit Erläuterungen, Nürnberg. URL: <a href="https://statistik.arbeitsagentur.de/DE/Statischer-">https://statistik.arbeitsagentur.de/DE/Statischer-</a>

 $\underline{Content/Grundlagen/Klassifikationen/Klassifikation-der-Berufe/KldB2010/Printausgaber-Market (Market auch 1998) and the state of the$ 

 $\underline{KldB-2010/Generische-Publikationen/KldB2010-Printversion-Publikation-Publi$ 

Band1.pdf? blob=publicationFile&v=7

(Accessed: 26.04.2022, only available in German).

**Bundesagentur für Arbeit (Ed.)** (2011b): Klassifizierung der Berufe 2010. Bd.2: Definitorischer und beschreibender Teil, Nürnberg (only available in German).

**Bundesanstalt für Arbeit (Ed.)** (1973): Verzeichnis der Wirtschaftszweige für die Statistik der Bundesanstalt für Arbeit, Nürnberg (only available in German).

**Bundesanstalt für Arbeit (Ed.)** (1988): Klassifizierung der Berufe – Systematisches und Alphabetisches Verzeichnis der Berufsbenennungen, Nürnberg. URL: <a href="https://statistik.arbeitsagentur.de/DE/Statischer-">https://statistik.arbeitsagentur.de/DE/Statischer-</a>

<u>Content/Grundlagen/Klassifikationen/Klassifikation-der-Berufe/KldB1975-1992/Generische-Publikationen/KldB1988-Systematisches-und-alphabetisches-Verzeichnis-der-</u>

<u>Berufsbenennungen.html?</u> <u>blob=publicationFile</u> (Accessed: 26.04.2022, only available in German).

**Bundesanstalt für Arbeit (Ed.)** (1996): Klassifikation der Wirtschaftszweige für die Statistik der Bundesanstalt für Arbeit – WZ93/BA, Nürnberg (only available in German).

- **Card, David; Heining, Jörg; Kline, Patrick** (2015): CHK effects. FDZ-Methodenreport, 06/2015 (en), Nürnberg.
- **Cramer, Ulrich** (1985): Probleme der Genauigkeit der Beschäftigtenstatistik. In: Allgemeines Statistisches Archiv 69, pp. 56–68 (only available in German).
- **Eberle, Johanna; Jacobebbinghaus, Peter; Ludsteck, Johannes; Witter, Julia** (2011): Generation of time-consistent industry codes in the face of classification changes: Simple heuristic based on the Establishment History Panel (BHP). FDZ-Methodenreport, 05/2011 (en), Nürnberg.
- **Fackler, Daniel; Hank, Eva; Müller, Steffen; Stegmaier, Jens** (2017): Identifying bankruptcies in German social security data. FDZ-Methodenreport, 10/2018 (en), Nürnberg.
- **Fitzenberger, Bernd; Osikominu, Aderonke; Völter, Robert** (2006): Imputation rules to improve the education variable in the IAB employment subsample. In: Schmollers Jahrbuch. Zeitschrift für Wirtschafts- und Sozialwissenschaften, Vol. 126 (3), pp. 405–436.
- **Fitzenberger, Bernd; Osikominu, Aderonke; Völter, Robert** (2005): Imputation rules to improve the education variable in the IAB employment subsample. FDZ-Methodenreport, 03/2005 (en), Nürnberg.
- Ganzer, Andreas; Schmidtlein, Lisa; Stegmaier, Jens; Wolter, Stefanie (2021): Betriebs-Historik-Panel 1975–2019. FDZ-Datenreport, 16/2020 (v2) (de), Nürnberg.
- **Hethey, Tanja; Schmieder, Johannes F.** (2010): Using worker flows in the analysis of establishment turnover Evidence from German administrative data. FDZ-Methodenreport, 06/2010 (en), Nürnberg.
- **Hethey-Maier, Tanja; Schmieder, Johannes F.** (2013): Does the use of worker flows improve the analysis of establishment turnover? Evidence from German administrative data. In: Schmollers Jahrbuch. Zeitschrift für Wirtschafts- und Sozialwissenschaften, Vol. 133 (4), pp. 477–510.
- **Ludsteck, Johannes; Thomsen, Ulrich** (2016): Imputation of the Working Time Information for the Employment Register Data. FDZ-Methodenreport 01/2016 (en), Nürnberg.
- **Paulus, Wiebke; Matthes, Britta** (2013a): Klassifikation der Berufe. Struktur, Codierung und Umsteigeschlüssel. FDZ-Methodenreport 08/2013 (de), Nürnberg.
- **Paulus, Wiebke; Matthes, Britta** (2013b): The German classification of occupations 2010. Structure, coding and conversion table. FDZ-Methodenreport, 08/2013 (en), Nürnberg.
- **Statistisches Bundesamt (Ed.)** (2003): Klassifikation der Wirtschaftszweige. Edition 2003, Wiesbaden. URL:
  - https://www.destatis.de/DE/Methoden/Klassifikationen/Gueter-Wirtschaftsklassifikationen/klassifikation-wz-2003.html?nn=205976 (Accessed: 26.04.2022, only available in German).
- Statistisches Bundesamt (Ed.) (2009): Klassifikation der Wirtschaftszweige. 2008, Wiesbaden.URL: <a href="https://www.destatis.de/DE/Methoden/Klassifikationen/Gueter-Wirtschaftsklassifikationen/klassifikation-wz-2008.html">https://www.destatis.de/DE/Methoden/Klassifikationen/Gueter-Wirtschaftsklassifikationen/klassifikation-wz-2008.html</a> (Accessed: 26.04.2022, only available in German).

**Thomsen, Ulrich; Ludsteck, Johannes; Schmucker, Alexandra** (2018) Skilled or unskilled – Improving the information on qualification for employee data in the IAB Employee Biography. FDZ-Methodenreport, 09/2018 (en), Nürnberg.

Wermter, Winfried; Cramer, Ulrich (1988): Wie hoch war der Beschäftigtenanstieg seit 1983? – Ein Diskussionsbeitrag aus der Sicht der Beschäftigtenstatistik der Bundesanstalt für Arbeit. In: Mitteilungen aus der Arbeitsmarkt- und Berufsforschung 4/88, pp. 468–482 (only available in German).

# 7 Table of acronyms

Arbeiten und Lernen im Wandel (Working and Learning in a Changing World)
Federal Employment Agency (Bundesagentur für Arbeit, formerly: Bundesanstalt für Arbeit)
Beschäftigten-Historik des IAB (Employee History File of the IAB)
Betriebs-Historik-Panel (Establishment History Panel)
Datenerfassungs- und -übermittlungsverordnung (in Kraft getreten am 1. Januar 1999) (Data Collection and Transmission Regulation (effective as of 1 January 1999)
Datenerfassungsverordnung (2. DEVO am 1. Januar 1999 durch die Datenerfassungs- und - übermittlungsverordnung abgelöst)
(Data Collection Regulation (2nd DEVO was substituted by the Data Collection and Transmission Regulation on 1 January 1999)
Datenübermittlungsverordnung (2. DÜVO am 1. Januar 1999 durch die Datenerfassungs-
und -übermittlungsverordnung abgelöst)
(Data Transmission Regulation (2nd DÜVO was substituted by the Data Collection and
Transmission Regulation on 1 January 1999)
Forschungsdatenzentrum (Research Data Centre)
Institut für Arbeitsmarkt- und Berufsforschung (Institute for Employment Research)
International Standard Industrial Classification of All Economic Activities
Klassifikation der Berufe (German Classification of Occupations)
Nomenclature of economic activities (Statistical Classification of Economic Activities in the European Community)
Nomenclature des unités territoriales statistiques (Nomenclature of territorial units for statistics in the European Community)
Sozialgesetzbuch (German Social Code)
Vollzeit (Full-Time)
Tätigkeitsschlüssel (Occupation code)
Teilzeit (Part-time)

# 8 Appendix

# 8.1 Imputation of information on earnings above the upper earnings limit

Approx. 10% of the information on earnings for people in full-time employment is censored at the upper earnings limit for social security contributions. This leads to bias due to aggregation. Means of wages are biased if the censored observations are not included in the calculation or if censored values are replaced by the censoring limit. No bias occurs for wage quantiles below the censoring limit. As the shares of censored wages can sometimes be very large (well over 50%) depending on the company wage level, in many analyses it would only be possible to use quantiles below the median. In order to remedy these two problems, the information on earnings (average daily wage) was imputed before the statistics (means and medians) were calculated. Our implementation follows that of Card, Heining and Kline (2015).

In order to depict the heterogeneity of wages over time, establishments and qualification levels as extensively as possible, Tobit models (dependent variable: logarithmised daily wage) are estimated separately for cells resulting from the interaction of year (1975–2018), qualification level (3 groups), age (6 groups) and gender (2 groups), whereby the three upper age groups are combined in the group of highly qualified workers<sup>6</sup>. This makes a total of  $42 \times 2 \times (2 \times 6 + 1 \times 4) = 1$ , 344 cells or separate Tobit regressions. The explanatory variables are age, indicator for German nationality, east-west indicator, logarithmised establishment size, logarithmised establishment size squared, indicator for one-person establishment, indicator for "large" establishments (10 or more full-time employees), share of censored observations in the establishment excluding the observation currently being imputed ("leave one out"), share of highly qualified employees in the establishment, share of unskilled employees in the establishment. The heterogeneity between establishments and fixed establishment effects are depicted by including the establishmentspecific leave-one-out means of the log wages as an additional regressor. (The leave-one-out mean contains only the wages of the colleagues in the respective establishment and ignores the wage of the employee whose wage is being imputed.) The leave-one-out mean is also biased if it contains censored observations. In order to reduce this bias, the imputation is performed in two steps. The first imputation is based on a Tobit model that does not include the leave-one-out means. The imputations from this step are only used to calculate the leave-one-out means. The second step then includes the leave-one-out means as an additional regressor and delivers the final imputations.

The imputed wage for observation i is formed (at each step) by adding a normally distributed residual term  $\varepsilon$  to the linear prediction  $x_i$   $\hat{b}$  from the Tobit model. The standard deviation  $\sigma$  of the residual term is equivalent to the estimated variance of the residual of the Tobit model. In order to guarantee that all the imputed values are above the upper earnings limit (valid in the respective year), the residual term is drawn from a correspondingly truncated normal distribution. If c is the censoring limit,  $k = \Phi(\frac{c-x_ib}{\sigma})$ , where  $\Phi(\cdot)$  indicates the distribution function of the standard

FDZ-Datenreport 03|2022

-

<sup>&</sup>lt;sup>6</sup> The following three educational groups (based on educational imputation according to Fitzenberger et al. 2005) are grouped together: 0.1.3; 2.4 and 5.6. The age groups 15-24, 25-34, 35-44, 45-54, 55-64 and 65 and older are formed.

normal distribution, and  $u \sim U[0;1]$  is a uniformly distributed random variable in the interval [0;1], then the residual  $\varepsilon$  is formed in accordance with  $\varepsilon = \sigma \Phi^{-1}(k + (1-k)u)$ .

## 8.2 Person groups in the BeH

When the notification procedure was changed in 1999, the person group code was introduced. It indicates features of the employment relationship that are relevant with regard to social security and benefits legislation and involve at least one branch of social security. Employees subject to social security whose employment relationships have no such special features are given the code 101. If the employment relationship has special features, the codes 102 ff apply. For notifications before 1999 the variable was generated artificially. In this process, notifications with an unclear classification were always given the code "101". Additional person group codes were included later on (see Table 8).

Table 8: Person group codes in the BeH

Code	Name	reported from
101	Employees subject to social security with no special features	01.01.1999
102	Trainees / apprentices with no special features	01.01.1999
103	Employees in partial retirement	01.01.1999
104	Freelance home workers	01.01.1999
105	Interns	01.01.1999
106	Student trainees	01.01.1999
108	Recipients of early retirement benefit	01.01.1999
109	Marginal part-time employees in accordance with § 8 para. 1 No. 1 Social Code Book IV (SGB IV)	01.01.1999
110	Short-term employees in accordance with § 8 para. 1 No. 2 SGB IV	01.01.1999
112	Family workers in agriculture	01.01.1999
113	Part-time farmers	01.01.2011
114	Part-time farmers - employed seasonally	01.01.2011
116	Recipients of compensation according to the Act on Support in the Case of Termination of Farming Activities (FELEG)	01.01.1999
118	Casual workers	01.01.1999
119	Old-age pensioners exempt from insurance contributions and recipients of old-age pension benefits	01.01.1999
120	Persons who are presumed to be in employment (§7 para. 4 SGB IV)	01.01.1999
121	Trainees / apprentices (earnings not above the low-wage threshold)	01.01.2011
122	Trainees / apprentices (external institution)	01.01.2011
123	Persons completing a year of voluntary social or environmental work or Federal Voluntary Service	01.01.2011
124	Home workers	01.01.1999
140	Seamen	01.01.1999
141	Trainees/apprentices in seafaring occupations with no special features	01.01.1999
142	Seamen in partial retirement	01.01.1999
143	Maritime pilots	01.01.1999
144	Trainees/apprentices in seafaring occupations (earnings not above the low-wage threshold)	01.01.2011

Code	Name	reported from
149	Old-age pensioners exempt from insurance contributions and recipients of old-age pension benefits employed in seafaring occupations	01.01.2005
150	Retired persons with compulsory social security payments (mar. shipping)	01.01.2017
190	Employees who are insured solely in the statutory accident insurance	01.06.2009
201	Employees in private households (reported via the "household cheque procedure")	01.01.1999
202	Short-term employees	01.01.1999
203	Artists and publicists subject to social security	01.01.1999
205	Casual workers	01.01.1999
207	Nurses in the sense of § 19 SGB XI/with no eligibility for financial assistance on the part of the person receiving nursing care	01.01.1999
208	Nurses in the sense of § 19 SGB XI/with eligibility for financial assistance on the part of the person receiving nursing care	01.01.1999
209	Marginal part-time employees in private households (reported via the "household cheque procedure")	01.01.1999
210	Short-term employees in private households (reported via the "household cheque procedure")	01.01.1999
301	Persons performing basic military service or voluntary military service	01.01.1999
302	Persons performing reserve duty	01.01.1999
303	Persons performing alternative civilian service	01.01.1999
304	Persons completing a year of voluntary social or environmental work instead of alternative civilian service	01.06.2003
305	Persons performing military service, special types	01.06.2009
306	Special assignment abroad	01.01.1999
599	Other workers	01.01.1999
999	No details available	01.01.1999
XXX	No allocation possible	01.01.1999
YYY	Error in original value	01.01.1999
ZZZ	No details reported	01.01.1999

# 8.3 Frequency tables and labels

Frequency tables and overviews of the individual values and labels of the variables can be found in separate files under:

- https://doku.iab.de/fdz/reporte/2022/DR 03-22 frequencies labels de.zip
- https://doku.iab.de/fdz/reporte/2022/DR 03-22 frequencies labels en.zip

# **Imprint**

### FDZ-Datenreport 03 2022 EN

### **Date of publication**

02 May 2022

#### **Publisher**

Research Data Centre (FDZ) of the Federal Employment Agency (BA) in the Institute for Employment Research (IAB) Regensburger Str. 104 D-90478 Nuremberg

### Rights of use

This publication is published under the following Creative Commons licence: Attribution – ShareAlike 4.0 International (CC BY-SA 4.0) <a href="https://creativecommons.org/licenses/by-sa/4.0/deed.de">https://creativecommons.org/licenses/by-sa/4.0/deed.de</a>

#### **Download**

https://doku.iab.de/fdz/reporte/2022/DR 03-22 EN.pdf

#### **Documentation version**

BHP7520\_EN\_v1\_dok1, DOI: 10.5164/IAB.FDZD.2203.en.v1

#### **Dataset version**

BHP 7520 v1, DOI: 10.5164/IAB.BHP7520.de.en.v1

### All publications in the series "FDZ-Datenreport" can be downloaded from

https://fdz.iab.de/en/FDZ\_Publications/FDZ\_Publication\_Series/FDZ-Datenreporte.aspx

#### Website

https://fdz.iab.de/

### **Corresponding author**

Alexandra Schmucker Phone: +49 911 179-1752

Email: alexandra.schmucker@iab.de