Institute for Employment Research

The Research Institute of the Federal Employment Agency



# IAB-Discussion Paper 1/2011

Articles on labour market issues

# Low-wage jobs: A means for employment integration of the unemployed?

Evidence from administrative data in Germany and Austria

Carola Grün Helmut Mahringer Thomas Rhein

# Low-wage jobs: A means for employment integration of the unemployed?

Evidence from administrative data in Germany and Austria

Carola Grün (University of Göttingen)

Helmut Mahringer (WIFO - Austrian Institute for Economic Research, Vienna) Thomas Rhein (IAB)

Mit der Reihe "IAB-Discussion Paper" will das Forschungsinstitut der Bundesagentur für Arbeit den Dialog mit der externen Wissenschaft intensivieren. Durch die rasche Verbreitung von Forschungsergebnissen über das Internet soll noch vor Drucklegung Kritik angeregt und Qualität gesichert werden.

The "IAB-Discussion Paper" is published by the research institute of the German Federal Employment Agency in order to intensify the dialogue with the scientific community. The prompt publication of the latest research results via the internet intends to stimulate criticism and to ensure research quality at an early stage before printing.

### Contents

Ał	ostract	4
Ζι	Jsammenfassung	4
1	Introduction	6
2	Theoretical considerations	7
3	Previous evidence	9
4	Comparing Austria and Germany	11
5	Data and sample selection	12
6	Estimation strategy: Hazard rates, (un)observed heterogeneity and duration dependence	14
7	Descriptive evidence on low-wage employment dynamics	17
8	Econometric method and results	21
9	Conclusions	25
Re	eferences	26
Ap	opendix	29

### Abstract

Does the low wage sector serve as a stepping stone towards integration into betterpaid jobs or at least towards integration of jobless people into employment? There is evidence for a "low-wage trap" and for a high risk of low-wage earners to get unemployed, but this may also be due to sorting effects and not to low-wage work itself. We want to contribute to this debate and analyse employment spells of male lowwage earners, who had been unemployed before, with methods of continuous-time event history analysis. Our data have been retrieved from two large administrative micro-data sources: The IAB employment sample (IABS) for Germany, and a combination of social security data from the Austrian Social Insurance Institutions with information on registered unemployment from the public employment service for Austria. We focus on two possible exits of low-wage spells: Exits to higher-paid employment (upward mobility vs. persistence), and exits to unemployment ("no-paylow-pay cycle"). The results show shorter spell durations in Austria, pointing to a considerably higher fluctuation and labour turnover in the Austrian labour market. We investigate the influence of individual and firm-related characteristics and of the individual unemployment history on exit probabilities and the role of duration dependence in both countries. With regard to upward mobility, we find no convincing evidence for "true" duration dependence, at least for Germany. As to the risk of falling back into unemployment, our results suggest that even low-wage workers can accumulate job-related human capital favouring employment integration over time.

### Zusammenfassung

Können Niedriglohnjobs für Arbeitslose als Sprungbrett in besser bezahlte Tätigkeiten oder zumindest als Brücke in eine dauerhafte Beschäftigungsintegration fungieren? Zwar deuten empirische Befunde auf die Existenz einer "Niedriglohnfalle" und auf ein hohes Risiko von Geringverdienern hin, arbeitslos zu werden, aber das kann auch an Sortiereffekten liegen und nicht an Niedriglohnbeschäftigung per se. Wir möchten einen Beitrag zu dieser Thematik leisten und analysieren Beschäftigungsepisoden von männlichen Niedriglohnbeziehern, die zuvor arbeitslos gewesen waren, mit Methoden der Ereignisanalyse. Unsere Daten stammen aus zwei großen administrativen Mikro-Datensätzen: der IAB-Beschäftigtenstichprobe (IABS) und kombinierten Daten der Sozialversicherungsträger und der Arbeitsverwaltung in Österreich. Wir untersuchen zwei mögliche alternative Beendigungen von Niedriglohn-Beschäftigungsepisoden: zum einen Übergänge in besser bezahlte Beschäftigung und zum anderen Rückkehr in Arbeitslosigkeit. Die Ergebnisse zeigen, dass die Niedriglohnepisoden in Österreich kürzer als in Deutschland sind, was auf eine höhere Arbeitskräftefluktuation in Österreich hindeutet. Wir untersuchen den Einfluss von individuellen und firmenbezogenen Merkmalen und der vorhergehenden individuellen Arbeitsmarktbiographie auf die Übergangswahrscheinlichkeiten sowie den Einfluss der Dauerabhängigkeit in beiden Ländern. Im Hinblick auf die Aufstiegschancen in besser bezahlte Jobs finden wir keine überzeugende Evidenz für "echte" negative Dauerabhängigkeit, zumindest in Deutschland. Ferner deuten unsere Befunde darauf hin, dass auch Niedriglohnbeschäftigte Humankapital akkumulieren können und somit ihr Rückkehrrisiko in Arbeitslosigkeit im Zeitverlauf vermindern können.

### JEL classification: J64, J63, J31

**Keywords:** unemployment dynamics, low wage, duration dependence, duration analysis

**Acknowledgements:** We would like to thank seminar participants and discussants at the 2008 IARIW conference in Portoroz (Slovenia), the 2008 user conference on the analysis of BA and IAB data in Nuremberg (Germany), the 2009 conference of the Verein für Socialpolitik in Magdeburg (Germany), the 2009 ASB–IAB conference on "Labour Market Strategies and Policies in the Age of Globalization" in Nuremberg, and the 2009 EALE conference in Tallinn (Estonia), where earlier versions of this paper were presented. All remaining errors are ours.

#### Introduction 1

With high and rising unemployment levels, European labour market institutions have often been blamed for being too rigid. High levels of employment protection and centralised wage bargaining are supposed to prevent more low-wage jobs that could bring unemployed people back into jobs - especially those who are low-skilled or have other competitive disadvantages.

On the other hand, a growing low-wage sector may also increase the share of the "working poor", which in Continental Europe is still low, compared to the US. Moreover, previous evidence<sup>1</sup> has shown that low-wage jobs are often unstable and the low paid are exposed to the risk of becoming unemployed and/or fluctuating between low-paid jobs and unemployment. Furthermore, those who have been in employment for a longer time have only limited chances to get into better-paid jobs. So it is still unclear if, and to what extent, the low pay sector serves as a stepping stone towards better-paid jobs or at least towards lasting integration of jobless people into employment.

With our paper, we want to contribute to clarify this issue and take a closer look at the dynamics of low wage employment in two European countries. More specifically, we focus on persons entering low-paid jobs out of unemployment and investigate if (and for whom) these jobs serve as a stepping stone towards better-paid jobs or at least do provide a stable integration into employment. We consider two alternative outcomes of low-wage spells: 1. upward mobility to better-paid jobs and 2. return to unemployment. Results are compared against a third possibility, which is persistence of low-wage employment. The first two outcomes can be labelled as positive respectively negative from the perspective of labour market policy, whereas this is less clear in the case of persistence: Persisting in a low-wage job at least provides for employment integration and may be appropriate for persons with low skills and productivity potentials. However, this is less the case for high skilled workers. Moreover the income level remains low, in many cases not much above preceding unemployment-related benefits. In any case, both upward mobility and persistence in low-wage employment can be considered as employment integration.

Although the issues of low-wage persistence and of the so-called no-pay-low pay cycle have already been investigated in previous studies, our paper is, to the best of our knowledge, the first one that focuses on low-wage spells started out of unemployment and that applies methods of competing risk analysis (duration analysis) to provide answers to the following questions:

1. How likely are exits to higher wage and to unemployment, and how fast do these transitions take place?

6

See OECD (1996 and 2003), and Stewart (2007) for Britain; evidence for Germany is presented in Eichhorst et al. (2005) and Schank et al. (2009).

2. Which observable individual and firm-related characteristics favour one of these two exits?

We use pooled data on low-wage spells started between 1998 and 2004. A low wage is defined as being below two thirds of the median wage - the most commonly used low wage threshold in the literature. In order to reduce the heterogeneity of our data, we confine the analysis to males in the main working age (25-54 years). We also have to deal with the problem of unobserved heterogeneity: Beyond observable characteristics, individuals may also differ in unobservable characteristics such as ability or motivation. Not taking these factors into account may bias the results. We use information on the labour market history of individuals preceding each relevant job spell to control for unobserved heterogeneity. Details will be explained below.

Moreover, this is a cross-country study including Germany and Austria, since we expect institutional factors to play a role for the outcomes. Although both countries are often labelled as highly regulated continental welfare states, the Austrian labour market is characterised by a higher degree of flexibility and deregulation, especially with regard to employment protection.

We start with some theoretical considerations in section 2 and an overview on previous evidence in section 3. Afterwards we provide some stylised facts about labour market institutions and developments in both countries in section 4. We describe out datasets and data-selection and explain our estimation strategy in sections 5 and 6. We present descriptive evidence in section 7 and our multivariate estimation results in section 8, and conclude in section 9.

### 2 Theoretical considerations

Which arguments do support the bridge function towards better-paid jobs, which arguments let expect the negative outcome of falling back into unemployment? In a first step, we consider the possibility of upward mobility. Why should low-wage jobs serve as a bridge towards better-paid jobs, either within the firm or with a firm change? One argument can be derived from contract theory<sup>2</sup>: Before the start of an employment relationship, there is asymmetric information on skills and abilities of employees. So firms may use lower-paid jobs for the "screening" of newly hired workers. Screening also refers to the ability to learn and acquire firm-specific human capital. Provided that newly hired workers prove themselves, they are promoted to better-paid jobs. Unemployed persons with a higher skill level should be more likely to take such jobs than the low skilled, since higher formal skills should also facilitate the acquisition of firm-specific human capital, so we should expect more transitions to better-paid jobs for the higher skilled. Moreover, such transitions should be more likely within larger firms, since they usually have big internal labour markets with promotion ladders and a higher complexity and variety of firm-specific tasks (Schank et al. 2009).

7

<sup>&</sup>lt;sup>2</sup> For an overview of contract theory, see Cahuc/Zylberberg (2004), chapter 5.

Besides promotion chances within the firm, low-wage jobs may also offer insight into job opportunities at other firms, and better chances to get such jobs than out of unemployment, which may be a bad signal for potential employers.

However there are also arguments against the "bridge" scenario. From previous research it is known that low wage jobs are often also low-quality jobs. The distinction between low-paid and higher-paid jobs can be considered as one dimension of the "good" and "bad" jobs distinction (Stewart 2007; Acemoglu 2001). These low-quality jobs offer poor opportunities to acquire general or firm-specific human capital<sup>3</sup>. Besides, being in a "bad" job may be a frustrating and discouraging experience, with negative effects on work effort and promotion chances. So being in a "bad" job should limit or prevent upward wage mobility within the firm, and could also be interpreted as a bad sign by other potential employers, because "employers offering good jobs may well use a person's current position as a screening device. While unemployment is a bad signal, being in a low-quality job may well be a worse one" (Layard et al. 1991, p. 249).

Now we turn to the outcome of falling back into unemployment. In accordance with the segmentation theory (Piore/Doeringer 1971), low-wage jobs are mostly part of a secondary segment of unstable and insecure low-quality jobs. These jobs have low work requirements and offer few or no possibilities to acquire job-specific human capital. Firms use these jobs to as a buffer to adapt to demand or supply shocks or to seasonal fluctuations. So we should find such jobs more frequently in sectors with high fluctuations, such as the primary sector, construction or tourism-related activities; and more often in smaller and younger firms, which are known to have higher rates of labour turnover than larger and older firms (Davis/Haltiwanger 1999). In addition, low skilled workers should be overrepresented in these jobs.

Interestingly, low-paid jobs with low work requirements do not necessarily fulfil a buffer function. Especially within larger firms, they are also indispensable for the internal division of work. More generally, recent research on the development of the occupational structure has shown that technological change in the last decades has not diminished the need for jobs with "easy" tasks, although the content of these jobs tends to shift away from routine tasks towards non-routine tasks (see Autor et al. (2003) for the U.S.; Spitz-Oener (2006) for Germany). So beyond the buffer function there is a constant and continued need for workers fulfilling such easy tasks.

The arguments presented above lend no clear support for or against the "bridge" scenario, nor do they unambiguously back the "no-pay-low-pay-cycle" argument. So a careful look at the empirical evidence seems advisable.

<sup>&</sup>lt;sup>3</sup> This is corroborated by the fact that low-wage workers get less training than the higherpaid.

#### **Previous evidence** 3

In a comparative study, the OECD (2003) analysed the dynamics of low-wage dynamics in 11 European countries and the U.S. over the years 1994-1999 with data from the European Community Household Panel (ECHP) and the Panel Study of Income Dynamics (PSID). Individuals observed in low-wage jobs were selected and their employment careers were followed over the next five years. The study found considerable evidence for low-pay traps and instability. "In both Europe and the United States, workers low paid in the first year averaged nearly four of the next five years in either non-employment or low-paid employment (with non-employment accounting for more than a year...)" (p. 95). It concludes that "relatively few workers are persistently trapped in low-paid jobs, but a substantially greater number cycle between low pay and non-employment..." (p. 95). However, the analysis is purely descriptive and does not control for the individual employment biography preceding the start of the low wage job, nor does it provide comparative evidence for individuals observed in higher-paid jobs.

Two studies for Britain (Cappellari/Jenkins 2004, and Stewart 2007) and a study for Germany (Uhlendorff 2006) investigate the dynamics of low-wage employment in more detail. They present descriptive evidence on low-wage persistence and the risk of unemployment and find a considerable degree of persistence as well as a much higher risk for the low paid to get unemployed than for the higher paid. But these studies go a step further and analyse whether unfavourable outcomes are due to state dependence or to endogenous self-selection of individuals into low-wage jobs. State dependence means that the mere fact of being low paid<sup>4</sup> influences future labour market prospects negatively. Cappellari and Jenkins (2004) use a multivariate probit model for transitions between low pay, higher pay and unemployment, taking endogenous selection into account. They conclude that there is state dependence and that low-wage earners have a higher probability to become unemployed than higher-wage earners. Stewart (2007) obtains similar results by using a range of dynamic random and fixed effects estimators whose results differ only slightly. He concludes that low-wage employment has almost as large an adverse effect as unemployment on future prospects and the difference in their effects is insignificant, and that low-wage jobs act as the main conduit for repeat unemployment and considerably increases its probability. Uhlendorff (2006), using multinomial logit panel models with random effects, also finds evidence for state dependence and for a "low pay no pay cycle" for west German men, but finds that being low paid improves future employment prospects, compared to being unemployed. Mosthaf et al. (2009) reach a similar conclusion for women in West Germany.

9

In labour economics, the term "state dependence" was first used (in the 1980s) to analyse the persistence of *unemployment*. For a review of this literature, see Arulampalam et al. (2000).

At this point, it is helpful to consider the kind of panel data used in the analysis of the dynamics of low-wage employment. Two types of samples are conceivable:

- 1. Stock samples, i.e. persons observed in low paid jobs at a given point in time, and
- 2. Inflow (or spell) samples, i.e. persons taking up low paid jobs during a given time span.

In both cases, subsequent employment careers are analysed (and can be compared to the career of higher wage earners).

The above-mentioned studies use stock samples. This is due to the fact that both the BHPS and the GSOEP are not large enough<sup>5</sup> to yield sufficient inflow numbers for spell samples. But when using stock samples, the problem of left censoring arises, which is closely related to the problem of "initial conditions" (Heckman 1981): The initial state of a person (in our case: being in low-wage employment) is not independent of his/her preceding employment history. This leads to a sample selection bias, and the subsequent employment career cannot only be explained by observable characteristics. The studies using BHPS and GSOEP data are well aware of this problem and use various econometric techniques to control for initial conditions.

For the analysis of employment dynamics, inflow samples into low-wage employment seem to be more appropriate. There is no left censoring in these samples, and the problem of initial conditions, though not completely discarded, is strongly reduced. This is why we use administrative datasets, which are large enough to allow spell sampling. We are also able to circumvent or at least greatly reduce two additional sources of endogenous selection in survey datasets<sup>6</sup>, that is panel attrition (which is non-existent in administrative data) and item non-response. In survey panels, information on income and wages is sometimes not provided by respondents and is generally less precise and reliable than in administrative data. So our data offer considerable advantages and allow the application of duration analysis of job spells.

Up until now, there are many cross-country studies based on micro data from standardized international household survey panels, such as the ECHP or the CNEF<sup>7</sup>; but international comparisons based on administrative data are extremely rare. This

For the years considered in our analysis, the average number of adult respondents per year was clearly below 20,000 per year in each dataset.

<sup>6</sup> For an exhaustive discussion of sources of endogenous selection in survey panels, see Cappellari / Jenkins (2008).

<sup>7</sup> ECHP = European Household Community Panel, a household survey with longitudinal data for fourteen European Countries 1994-2001; CNEF = Cross National Equivalent File, with similar data for Germany, the UK, the US, Canada and Australia; the German data are from the GSOEP.

is partly because in many countries administrative data are not available to researchers for reasons of data privacy, or because the data are inappropriate for empirical analysis and not comparable across countries, since they were not gathered for research purposes. So our cross-country analysis based on administrative data sources should be of interest also from a methodological point of view.

### 4 Comparing Austria and Germany

With regard to labour market institutions, Austria and Germany display many common features. In Esping-Andersen's influential typology of welfare states (1990) both countries are classified as "continental" or "conservative" welfare states. It is true that in recent years, Germany has implemented various reforms, especially the socalled Hartz laws, which constitute a departure from this welfare state model. But for the period under investigation, most relevant institutions were similar in both countries, such as wage setting procedures, tax and social security systems, replacement rates for the unemployed, and the dual system of vocational training. But there is one difference that might be relevant for the quantitative importance and the characteristics of low wage employment: Employment protection is more "liberal" in Austria than in Germany.<sup>8</sup> It is not easy to identify the influence of employment protection in the data, since we cannot distinguish temporary contracts from "standard" permanent contracts. So, if a spell ends in unemployment, we cannot be sure whether there is a layoff or just the expiration of a temporary contract. However, the results should allow at least tentative conclusions in this regard.

The general labour market situation in both countries should also be considered. During the 90s, after a short "post-unification boom" the economy in the unified Germany suffered from the deep crisis in the New Länder. Real GDP growth was only modest up to 1997 (1.4 %), then started to rise in 1998 and peaked at 3.0 % in 2000. After that year, the so-called "new-economy-crisis" caused growth rates to fall to 0.7 % (yearly average for 2001-2004).

Unemployment rates rose sharply in the early 90s, were at 8.2 % in 1995 and continued to rise to 9.9 % (1997), then dropped to 7.8 % (2001, all rates according to ILO standards). Total employment mirrored this trend and started to rise after 1997, but declined after 2001. So the years 1998-2001 were somewhat more favourable for job-starters out of unemployment than the following years.

Economic trends in Austria were similar, reflecting the close economic ties with Germany. The country had relatively high GDP growth rates of around 3 % between 1998 and 2000 and suffered a downturn in 2001 with growth rates of around 1 % between 2001 and 2003. But unemployment rates were much lower than in Ger-

<sup>&</sup>lt;sup>8</sup> Although many legal stipulations of dismissal law were (and still are) similar between Germany and Austria, dismissals are *de facto* easier to push through in Austria, since the employee has less chances to contest it with legal action. In Germany, dismissals are often contested, leading to court procedures and (in many cases) to dismissal payments, which makes dismissals more expensive for employers.

many and declined from 4.5 % (1997) to 3.6 % (2000) and then increased again to 4.3 % in 2003.

To sum up, economic trends in the two countries were similar. But the labour market situation, in terms of unemployment rates, was clearly better in Austria. However our analysis refers only to West Germany, whereas the unemployment figures given above refer to Germany as a whole. Standardized unemployment rates are not published separately for West and East Germany. But when comparing "official" rates based on registered unemployment, West German rates were between 1 and 2 percentage points below the national average. From this we can infer that the labour market situation in Austria was far better than in Germany as a whole, but also clearly better than in West Germany.

### 5 Data and sample selection

For Germany, we use the so-called weakly anonymised version 1975-2004 of the IAB Employment Sample (IABS), containing information on the employment history (including wages) of employees liable to social security on a daily basis<sup>9</sup>. The IABS is a 2 % sample drawn from the IAB employee history supplemented by information on unemployment benefit recipients, the IAB recipient history. The sample covers a continuous flow of data on employment subject to social security as well as on receipt of unemployment benefits, unemployment assistance and maintenance allowance; therefore, it is highly suitable for performing analyses on the employee and benefit recipient history. It also contains a number of establishment characteristics.

For Austria, we use a similar dataset based on social insurance data, offering detailed longitudinal and cross section information for dependent employment spells and unemployment spells. These data from the Austrian Social Security Database contain detailed (anonymised) information on individual employment, unemployment on a daily basis as well as earnings histories, public pension contributions and allowances since 1972 and also basic employer information.<sup>10</sup> These matched employer-employee data cover the essentials of the Austrian labour market because of their nearly universal coverage. This database is combined with information on unemployment spells registered at the public employment service (since 1998).<sup>11</sup> Due to their administrative character both data-sources are highly reliable.

However, some limitations of both datasets must be taken into account. First, the German data do not cover self-employed persons and civil servants, but only employees liable to social security contributions. Second, when people are out of employment, we can observe them only if they are in *registered* unemployment and

<sup>&</sup>lt;sup>9</sup> For more information on IABS, see <u>http://fdz.iab.de/en/FDZ\_Individual\_Data.aspx</u>.

<sup>&</sup>lt;sup>10</sup> See also Hofer and Winter-Ebmer (2003) for a description.

<sup>&</sup>lt;sup>11</sup> At the Austrian Institute of Economic Research these anonymised administrative data are processed, validated and systematised within the INDI-DV Group (see Schöberl 2004).

receive unemployment benefits or maintenance allowance (in Germany)<sup>12</sup>. Third, IABS data allow distinguishing between full-time and part-time employment, but do not contain information on working hours. This is why we do not consider part time employees.

The Austrian dataset completely lacks the information on whether a worker is employed full time or part time. This made it necessary to identify full-time workers with imputation procedures<sup>13</sup>. Wages as the basis of social security contributions are top coded because of the social security contribution cap (about 10 % of the cases).

We construct comparable datasets for both countries according to the following rules:

We use information on wages for West German full-time workers aged between 18 and 60 years to calculate a low wage threshold of two thirds of the median wage for each year between 1998 and 2004. We then construct a *sample of low-wage spells* starting out of unemployment during this period. For Austria, we do this for the period 1998-2003. In order to reduce the heterogeneity of the sample, the spell samples only include *males* aged between 25 and 54 years at the time of inflow, and, in the case of Germany, only *West German* men<sup>14</sup>. As further restrictions, only those low-wage spells are included that

- 1. have a minimum duration of 30 days, and
- 2. are preceded by a spell of unemployment of at least two weeks.

With these two restrictions, we try to exclude short-lived spells and correct for "artificial" fluctuation, i.e. quick changes between different labour market states that do not reflect sustainable transitions between unemployment and employment. In our understanding, a low-wage spell continues if the employee changes the employer but still remains in low pay. Put differently: A firm change terminates the spell only in the case the wage in the new firm is above the low-wage threshold.

This selection leaves us with a sample of 24,160 spells in Germany and 160,843 in the Austrian dataset, started by 17,876 males in Germany and 74,777 in Austria. The number of persons is lower than the number of spells, since one person may have more than one spell in the period under investigation. As to possible exits, we distinguish between 1. full-time higher-wage employment (above the low-wage threshold), 2. unemployment, and 3. "other", including part-time employment as well

<sup>&</sup>lt;sup>12</sup> This allowance ("Unterhaltsgeld") is paid to unemployed persons participating in training measures, instead of unemployment benefits ("Arbeitslosengeld" or "Arbeitslosenhilfe").

<sup>&</sup>lt;sup>13</sup> Since this analysis is limited to 25 to 54 years old men outside the public services, who show an extremely low part time share, this problem is of minor relevance.

<sup>&</sup>lt;sup>14</sup> Confining the analysis to males also reduces the influence of possible data errors on the part-time/full-time distinction (part-time jobs wrongly classified as full-time), since parttime jobs play only a minor role for men in both countries.

as men dropping out of the sample for various reasons<sup>15</sup>. Since "other" is a very heterogeneous category in our case, we do not look at this exit in detail, but confine our analysis to the exits 1 and 2. We consider a low-wage spell as terminated only if it is interrupted for more than two weeks. For Germany, if low-wage spells persist up to the end of the year 2004, we follow them up to the end of 2007, but we do not include new inflows after 2004. In Austria, low-wage spells persisting up to the end of the year 2003 will be followed until 2006.

We then repeat this sampling procedure for higher-wage spells (above the low wage threshold) starting out of unemployment during the same period, with 1. low wage employment, 2. unemployment and 3. "other" as possible exits. This allows us to draw further conclusions on the low-pay-no-pay cycle - we expect that a "higherpay-no-pay cycle" is of minor importance. In Germany, there were 52,805 such higher-wage spells, making up 69 % of all full-time spells started out of unemployment. For Austria we observe 828,480 higher-wage spells, making up 84 % of all full-time spells of males aged 25-54.

#### Estimation strategy: Hazard rates, (un)observed hetero-6 geneity and duration dependence

We carry out independent competing-risk estimations of the low-wage spells for the exits "Upward mobility" and "Return to unemployment"<sup>16</sup>. Such competing risk models are typically used for the analysis of employment spells, e.g. in the case of temporary jobs (recent examples are D'Addio/Rosholm 2005 and Gash 2008)<sup>17</sup>. For each exit, the duration of spells is modelled by specifying the hazard rate, that is the conditional probability of leaving the spell. Hazard rates are estimated with a nonparametric proportional hazards model. If we compare hazard rates for the two exits, we obtain information on which of the two exits prevails. However, high hazard rates for the exit unemployment do not necessarily imply that this is correlated with low wages, but frequent returns to unemployment may occur regardless of the wage level. Therefore we also analyse higher-wage spells started out of unemployment. For these spells, we should expect the hazard rates for the exit "Return to unemployment" to be lower than for low-wage spells. Only in this case can we speak of a distinct no-pay-low-pay cycle.

<sup>&</sup>lt;sup>15</sup> Exits into higher-wage jobs (1.) or unemployment (2.) are only counted as such if the spells have a minimum duration of two weeks and have started not later than two weeks after the end of the low-wage spell. Otherwise exits are counted as "other". This is done in order to reduce the "noise" in the data, caused by changes of employment status immediately after the end of a low-wage spell.

<sup>16</sup> Because we focus on these two outcomes, other exit possibilities, such as transitions to self-employment or to non-activity, are not explicitly taken into account. Moreover, our data do not provide sufficient information in these cases.

<sup>17</sup> Like low wage jobs, temporary jobs are also frequently analysed under the "bridge" aspect (transition to permanent jobs vs. return to unemployment).

Furthermore we investigate the influence of observed characteristics of individuals and firms that are likely to affect exit probabilities. The expected influence of skill level, firm size and firm age on exit behaviour has already been discussed above. Furthermore, we include the worker's age at the begin of a job spell as independent variable, since we expect that age should especially influence the exit probabilities to higher-paid jobs. We expect that upward mobility decreases with age, since ageearnings profiles are generally steeper in younger years (Schank et al. 2009). We also control for nationality, because foreign workers, especially from non-EU-15countries, are often employed in unstable jobs with poor promotion prospects, partly as a result of discrimination, partly due to insufficient language skills. Moreover, we include information on the sector, since it is known from previous research that upward mobility differs considerably between sectors (Eichhorst et al. 2005). This also applies to job and labour turnover rates (Davis/Haltiwanger 1999), which should affect the exit probabilities to unemployment.

Beyond observed characteristics, exit behaviour can also be influenced by unobserved heterogeneity, which may bias coefficients for worker and firm characteristics if it is not controlled for. It should be noted that heterogeneity in our sample is already reduced by focusing on males in the main working age, all entering low wage jobs out of unemployment. To take the remaining unobserved heterogeneity into account, we follow a strategy already adapted in other studies on job spells (e.g. Boockmann/Steffes 2005; Jahn 2008) and use information on individuals' employment history of the past five years preceding any relevant job spell in our multivariate analysis. This includes information on the frequency and length of employment and unemployment spells during these years. We expect that employment history is highly correlated with unobserved characteristics such as abilities, motivation and career orientation of individuals. Disregarding this information should lead to an overestimation of negative duration dependence, respectively an underestimation of positive duration dependence.

Furthermore, we use two duration models that allow us to estimate size and direction of duration dependence - a parametric Weibull model and a piecewise constant proportional hazards model. Hazard rates are not constant over time, but vary with the duration of the spell, so there is *duration dependence*. The pattern of duration dependence for the two exits yields important information. From empirical studies of job spells it is well known that hazard rates, regardless of the specified exit, tend to fall over time, so there is negative duration dependence (Farber 1999), and this pattern also appears in our spell sample (see below). However, this is not necessarily

"true" (or genuine) negative duration dependence<sup>18</sup>, which would imply that exit probabilities of individuals decrease over time, but this may also be due to worker heterogeneity: Individuals with high exit probabilities tend to leave the sample more quickly than those with low exit probabilities, thus the share of the latter increases over time. In the case of transitions to higher-wage jobs, well-motivated, highly skilled individuals are likely to make this transition earlier than individuals with "unfavourable" characteristics, so the latter make up a growing part of the sample over time (Stewart/Swaffield 1999). Regarding the exit to unemployment, persons with "unfavourable" characteristics tend to make this transition earlier, and the "better" individuals with low exit probabilities tend to remain longer in the sample. In both cases, the spell sample displays falling hazard rates, although individual exit probabilities need not necessarily decrease, which would be "true" duration dependence. In our case, it is interesting to identify the extent of "true" dependence, because it provides further information on the question whether low-wage jobs serve as a bridge or a trap.

Let us consider the pattern for exits to higher-wage jobs. "True" negative duration dependence would contradict the "bridge" argument, because if upward mobility is mainly based on the acquisition or re-activation of human capital over time, its probability should increase with spell length. However, if discouragement and persistence effects prevail over time, we should observe negative duration dependence.

For exits to unemployment, positive duration dependence is to be expected at the beginning of spells; this however is a general feature of job spells, regardless of the wage level, and can be explained by the fact that match quality for a new job match is uncertain at the beginning. As job duration increases, both employers and workers obtain more information on match quality. So the exit probability rises in the first months, as matches with low quality are terminated (Jovanovic 1979).

Furthermore, we expect that for exits to unemployment, duration patterns at the beginning should be different in Germany and Austria. In Germany there is a legal probationary period at the beginning of a new employment relationship, which usually lasts six months. During this time both parties can terminate the contract at will. Afterwards the legal dismissal protection applies, which makes layoffs more difficult and costly for the employer. Therefore exits should be more frequent in the first half year and decline thereafter. This pattern should be less pronounced in Austria, where the probationary period is shorter (usually one month), and employment protection is less strict afterwards. However, small firms in Germany with less than 5



<sup>&</sup>lt;sup>18</sup> The terms "state dependence" and "duration dependence" are sometimes used interchangeably (e.g. by Heckman 1991), although they are not completely synonymous. Duration dependence implies that the length of time spent in a particular state influences the exit probability, whereas state dependence means that being in a particular state influences the exit probability, regardless of the time spent in this state. See Cappellari et al. (2007). However it is reasonable to assume that negative duration dependence is associated with negative state dependence, and vice versa.

resp. 10 employees are (or were) exempt from legal dismissal protection laws<sup>19</sup>, so duration patterns for small firms should be more similar between both countries.

It is again interesting to analyse whether in case of exiting into unemployment hump-shaped hazard rates really reflect true negative duration dependence. This would suggest that low wage jobs at least partly favour employment integration.

#### Descriptive evidence on low-wage employment dynamics 7

In a first step, we turn to the low-wage incidence of our target group in a crosssectional perspective (see Figures 1 and 2 in the Appendix). The ratio of low paid men, as a percentage of all West German men aged 25-54 and working full-time, has risen continuously from 4.2 %, in 1990, to 9 % in 2004<sup>20</sup>. In Austria the ratio of low paid men rose from 4 % in 1998 to 5 % in 2006. But the underlying low-wage threshold is lower in Austria than in Germany: In Austria monthly earnings equivalent to the low-wage threshold amount to 1,380 € in 2001, compared with 1,710 € in Germany. In spite of a similar GDP per capita (25,700 € in Germany and 26,400 € in Austria in the year 2001<sup>21</sup>), median wages (and thus also the low wage threshold) exhibit considerable differences.

Tables 1 and 2 (Appendix) give a broad idea of the aggregate dynamics of low-paid employment in both countries. The tables show pooled year-to-year transition rates between low-paid and better-paid employment and unemployment. Included are men aged 25-54 who could be observed in two consecutive years, on November 1<sup>st</sup>, as either unemployed or full-time employed. In the latter case we distinguish between low-wage and higher-wage employment.

The numbers illustrate a considerable degree of low wage persistence and similar findings for Austria and Germany: Of those low paid in year t, more than two thirds (69.8 % in Austria, 67.4 % in Germany) remain in low-wage employment one year later, whereas only 20.2 % of them are found in higher-wage employment in Germany, and 19.6 % in Austria. We also find evidence for a low-wage-no-wage cycle: Of the low paid in year t, 12.9 % are unemployed in (t+1) in Germany and 12.0 % in Austria, so they face a much higher (unconditional) risk of unemployment than those in higher-wage employment (Germany 2%, Austria 3.1%). However, low-wage earners in t have a clearly higher probability of being in employment in the next year, compared to the unemployed. This holds for both countries.

<sup>&</sup>lt;sup>19</sup> The threshold for the application of dismissal protection was changed several times since the 90s: From 1996 to 1998, and again since 2004, firms with less than 11 employees were (or are) exempt. Between 1999 and 2003, the threshold was lowered to 6 employees (in full-time equivalents).

<sup>20</sup> Note that the low wage threshold (two thirds of the median wage) is calculated on the basis of all dependent full-time workers (men and women) aged 18-60 in West Germany and Austria, respectively.

<sup>&</sup>lt;sup>21</sup> Values that control for purchasing power parities widen the gap between Austria and Germany slightly.

When looking at the unemployed in year *t* in Germany, we observe a higher probability to move to higher-wage jobs (12.9 %) than to low-wage jobs (7.8 %); but this does not contradict the existence of a low-wage-no-wage cycle, since almost 93 % of full-time employed men during the period 1998-2004 were in better-paid jobs (see Figure 1 in the Appendix). These results are even more pronounced in the Austrian case: 26.9 % of unemployed had a higher-wage job the next year, whereas only 10.6 % are found in a full-time low-wage job.

Despite many similarities, one important difference between Germany and Austria can be observed: In Germany, the low-paid are more likely to have a high-wage job in the next year (20.2 %) than the unemployed (12.9 %). This is *not* the case in Austria. So for an Austrian unemployed is seems to be a good strategy to decline a low-wage job offer and wait for a better-paid job. However, this conclusion may be misleading, as all the transition probabilities displayed in Tables 1 and 2 (Appendix) are *unconditional* probabilities, not taking into account individual heterogeneity.

We now turn to the spell sample resulting from inflows into low-wage employment out of unemployment. As shown in *Table 3* (Appendix), in Germany more than 76 % of all males had only one spell in the period under investigation, whereas in Austria more than half of all males in the sample had two or more spells during this time. So a low-pay-no-pay cycle seems to play a greater role in Austria.

*Table 4* (Appendix) provides some more information regarding the characteristics of people in low wage jobs. Younger males, aged 25-34, are found most frequently, making up between 40 and 50 % of the spell sample. *Low skilled* males make up 24 % of all inflows in Germany and even 34.8 % in Austria, which means that they are clearly over-represented in the sample<sup>22</sup>. The medium skilled constitute the bulk of all inflows in the sample, whereas the high skilled are only a small minority in the sample. With regard to skill level, "low" refers to at most a lower secondary degree. "Medium" corresponds to a completed vocational training, mostly in the dual apprenticeship system that is prevalent in both countries, whereas "high" corresponds to a university degree, also including "Fachhochschulen" (universities of applied sciences). Unfortunately, the German data contain a relatively high share of males with unknown formal education level<sup>23</sup>. However, we were able to reduce this share to 3.8 % by applying an imputation procedure developed for the education variable in the IABS (Fitzenberger et al. 2005).

Not surprisingly, low wage jobs are more likely in small and medium-sized firms, particularly in Austria. As to the sectoral distribution, the high share of hotels and

<sup>&</sup>lt;sup>22</sup> Of all employed men aged 25-54, only 11 % (Germany) and 13 % (Austria) were low skilled, according to the Eurostat Labour Force Survey (figures for 2001).

<sup>&</sup>lt;sup>23</sup> This is due to the fact that the IABS data is not provided by the employee himself, but by the employer, who not always has reliable information on the formal educational attainment of each of his/her employees, especially in the case of non-German workers.

restaurants (almost 22 %) in Austria stands out, reflecting the great importance of tourism-related activities for this country. Even more salient is the fact that in Germany, one quarter of all low wage jobs were offered by temporary work agencies, while temp work played only a minor role for higher-wage spells in Germany (Table 5 in the Appendix), as well as for both types of spells in Austria. This is probably due to stricter employment protection rules in Germany. In general, higher-wage jobs had also a higher skill level and were more likely to be found in larger firms, as can be seen from a comparison between Tables 4 and 5 (Appendix).

*Tables 6 and 7* (Appendix) provide information on the exits of low-wage spells in absolute numbers as well as in percentages that can be interpreted as exit probabilities. The first two rows contain aggregate numbers. Of the 52,805 spells for West Germany, 43.54 % ended in unemployed again, compared to only 18.8 % who finally crossed the low-wage threshold. In Austria even 55.5 % were registered as unemployed afterwards and only 17.9 % took up a full time job with higher wages. This again seems to confirm the existence of a low-wage-no-wage cycle. 29.6 % of all exits in Germany are classified as "other" (see above), more than in Austria (23.7 %). Only a small minority of the low-wage spells persisted up to the end of the sample period (8.2 % in Germany, 2.9 % in Austria).

Tables 6 and 7 (Appendix) also present a breakdown of the spells according to skill level and age. From human capital theory, we expect that higher-skilled persons have better chances to end up in higher-wage employment. This expectation is confirmed in both countries (see column 2), whereas their risk to return to unemployment is lower (see first column).

When looking at different age groups, exit probabilities to higher-paid jobs decrease with age. This is in line with the well-known fact that age-earnings profiles are clearly steeper for the younger. Exit rates to unemployment tend to rise slightly with age, which is surprising, since previous studies on job durations (e.g. Wolff 2004) have shown that job spells of young workers end up more often in unemployment. This indicates that dynamics among low wage earners are different.

In Tables 8 and 9 (Appendix) we present additional information on the mean duration (measured in weeks) of low wage spells ending in unemployment and in higherpaid employment, respectively. In Germany, the mean duration of spells ending in unemployment was 38.3 weeks, considerably shorter than for spells ending in better-paid employment (49.4).<sup>24</sup> For both groups, mean durations in Austria were shorter, reflecting higher labour turnover in Austria. When looking at the breakdown according to educational attainment, there are only small differences in durations

<sup>&</sup>lt;sup>24</sup> For those who managed to cross the low-wage threshold, we analysed the durations of these subsequent better-paid employment spells. The mean durations of these spells are fairly long (110 weeks). This suggests that upward wage mobility leads to more employment stability.

with regard to spells ending in unemployment, but spells ending in higher-wage employment are considerably shorter for the higher skilled in both countries, as one would expect. With regard to age, no major differences in mean durations can be found between the three age groups.

As mentioned above, the descriptive results seem to confirm the relevance of a lowwage-no-wage cycle. The share of workers returning to unemployment is much higher than the share of those finding higher wage employment and the share of those persisting in low-wage jobs (right censored spells).

The results for higher-wage spells, presented in *Tables 10 and 11* (Appendix), are not immediately comparable to those for low wage spells described before, because the exit destinations are defined differently: While a considerable share of low-wage spells end in higher-wage employment, transitions from higher wage employment into low wage (full-time) employment are marginal. Low-wage spells may end in higher-wage employment when wages rise sufficiently whereas higher-wage spells merely continue. Therefore, we observe high wage spells on average for a longer time-period and thus the probability of observing unemployment as a destination of an ending spell should be higher for higher-wage than for low-wage spells.

Nevertheless, it comes as a surprise that, compared to low-wage spells, even more high-wage spells end in unemployment again (50.2 % in West Germany, 72.1 % in Austria). Again, the data for Austria show a higher fluctuation: Not only the higher transition rates to unemployment but also the lower share of right-censored spells confirm this general observation. Additionally we observe longer mean durations of higher wage spells returning to unemployment in Germany than in Austria.

To get more insight into the transitions, a look at the baseline hazard rates is useful. Figures 3 and 4 (Appendix) plot baseline hazard rates for transitions from low wage into higher wage employment. The shape of the functions is similar in both countries: They decline over time, so the conditional probability of getting a better-paid job diminishes over time. As to transitions from low wage jobs to unemployment (Figures 5 and 6 in the Appendix), hazard rates first increase, possibly as the result of separations because job matches turned out to be bad. Then, still before the end of the first year (= 52 weeks), hazard rates start to decline. Although the shape of the functions is similar in both countries, hazard rates are higher in Austria, especially in the first year and a half, reflecting higher low-pay-no-pay mobility. Figures 7 and 8 (Appendix) display hazard rates from higher wage employment to unemployment. The hazards resemble those in Figures 5 and 6 (Appendix), but at a lower level, meaning that conditional probabilities of falling back into unemployment are lower for the better-paid than for the low-paid. But again the level of the hazard rates is higher in Austria.

### 8 Econometric method and results

In this section we analyse low-wage spells started out of unemployment in more depth with duration analysis in a multivariate setting. Since the unit of measurement in both datasets is days, we can apply duration models that allow for continuous time. We use models with the exits "unemployment" and "higher wage" as independent competing risks. For this purpose we create a single-spell sample: if a male had more than one low-wage spell between 1998 and 2003 (2004), we selected one spell at random. The competing risk model implies that all other exits, such as parttime work or inactivity, are considered as censored. We estimated three different models: First, a semi-parametric proportional hazard model that allows to estimate the influence of various covariates on exit behaviour; second, a parametric Weibull model, and third, a piecewise constant exponential model. The latter two models have the advantage that they allow to directly estimate the extent of duration dependence. However, the Weibull model is based on relatively strong assumptions concerning the shape of the duration function that are not easily justified in our context. The piecewise constant model is more flexible in this regard, since it allows the hazard rate to vary between specified time periods, but assumes that hazards are constant within each period<sup>25</sup>. The hazard rate is specified as follows:

$$r_{jk}(t) = exp\left\{\bar{\alpha}_l^{(jk)} + A^{(jk)}\alpha^{(jk)}\right\} \quad \text{ if } t \in I_l$$

 $\bar{\alpha}_{l}^{(jk)}$  is a constant for each transition from status *j* to status *k*, associated with the time period I.  $A^{(jk)}$  is a row vector of covariates, and  $\alpha^{(jk)}\alpha^{jk}$  is an associated vector of coefficients assumed not to vary between periods<sup>26</sup>. For our analysis we chose six months as time interval for each period. This is justified by the fact that many contracts end (or are renewed) after six, twelve or eighteen months, given legal periods of notice and/or usual time periods for fixed-term contracts.

It should be mentioned that the results were similar between the three models as regards the sign and size of coefficients for the covariates. Therefore we report only the estimation results for the piecewise constant model (see Tables 12 and 13 in the Appendix).

### Transition to higher wage jobs

The estimation results for transitions into higher-paid jobs can be found in column (1) of Tables 12 (Appendix) (Germany) and 13 (Appendix) (Austria). The coefficients for personal characteristics are displayed first. Contrary to expectations, being foreign does not affect upward mobility negatively; just on the contrary, coefficients are

<sup>&</sup>lt;sup>25</sup> For the Weibull and the piecewise constant model we plotted graphs of pseudoresiduals, indicating that the piecewise constant model yields the better "fit". However, such plots should not be understood as goodness-of-fit tests in a strict sense, but only provide hints for model selection (Blossfeld/Rohwer 2002).

<sup>&</sup>lt;sup>26</sup> This description of the model follows Blossfeld/Rohwer (2002), pp.120-121.

even significantly positive for EU-15-foreigners in Germany and Non-EU-15-foreigners in Austria, although the size of the effect is modest. In both countries, the younger age groups and the better skilled realise faster transitions to higher-paid jobs. This is in line with expectations and confirms the results of the descriptive analysis.

The coefficients for sectors are listed next. Compared to the manufacturing sector, which serves as reference category, upward mobility is significantly lower in hotels and restaurants. This can be explained by the fact that the average duration of employment spells is relatively short in this sector, due to high seasonal variations. Therefore, the chance for a transition into higher wage is low, compared to other industries. The same applies to the primary sector.

Compared to manufacturing, upward mobility is higher in the construction sector and, most notably, for temp agency workers - remember that they make up a quarter of all low-wage spells in Germany. This may come as a surprise, as temp agency workers are mostly paid lower wages, and these wages are usually pre-defined and fixed for the time they are working in a given employing firm. Nevertheless, they may get higher wages either by changing the employing firm or by getting a contract directly with the employing firm. Our sample does not allow analysing the question in more detail, but in any case this evidence deserves further attention. At this point, it should also be noted that the risk of falling back into unemployment is also higher for temp agency workers (column (2)).

With regard to firm size, the results show that smaller firms provide lower chances to leave a low wage job for a higher wage job in both countries, as expected. This finding is in line with the results presented in Mosthaf et al. (2010) and Gürtzgen/ Heinze (2010) for Germany. By contrast, firm age only plays a minor role for upward mobility, and the effect is only significant in Austria<sup>27</sup>. So the expectation that young firms with high labour turnover offer less promotion chances is not confirmed.

Besides sector, firm size and age, average earnings within the firm are of importance - there are typical "low-wage firms" with low average earnings which offer less better-paid jobs. As expected, upward mobility is lower when spells are started in such firms, and this effect is highly significant in both countries. Moreover, promotion chances may depend not only on average earnings, but also on the wage dispersion within the firm. We cannot directly observe this dispersion in both datasets, so we use the share of low skilled workers, who usually earn less, as a proxy. Conditional on average earnings, we could expect that a higher share of low skilled workers is associated with higher wage dispersion and, as a consequence, better chances of transitions to higher pay, and this is the case indeed in Germany, but not in Austria.

22

Note that for Austria significance levels are often higher and standard errors are lower than for Germany, also because the Austrian sample is larger than the German one.

As a further control we have included the distance of the individual wage at the beginning of the spell from the low wage threshold. It is obvious that crossing the threshold is easier and realised more quickly if the wage is only slightly below. This is confirmed for both countries by the highly significant coefficient with the expected negative sign.

As mentioned earlier, we have also included information on the individual employment history prior to the job spell. The results are also shown in Tables 12 and 13 (Appendix). To sum up, less attachment to employment in the three years preceding the low wage job is associated with lower upward mobility. One should, however, refrain from interpreting these coefficients as causal effects, since they are likely to be correlated with unobserved individual characteristics, but it is useful to include them in order to take unobserved heterogeneity into account. Nevertheless, the dummy variable for recalls deserves special attention. Remember that 16 % of all spells in Germany and 33 % in Austria are recalls, i.e. low-wage earners are employed by the same firm repeatedly. In both countries the coefficient is clearly negative, meaning that recalled low-wage workers are less likely to get better-paid jobs. A plausible explanation for this is that they are hired, laid off and hired again by firms with fluctuating labour demand, and each time they fulfil the same task within the firm. This constitutes a special variant of a low-pay-no-pay cycle, which is likely to be based on a mutual implicit agreement between employer and worker, so unemployment is endogenous in this case.

### Transition to unemployment

The transition to unemployment is analysed not only for low-wage spells (column 2 of Tables 12 and 13 in Appendix), but also for the higher wage sample (column 3).

Looking at the results we find that being foreign has only a weak influence on the risk of falling back into unemployment for both groups of workers in both countries. In Austria non-EU foreigners have a somewhat lower risk of falling back into unemployment. This result may reflect the importance of seasonal migration behaviour created by the demand for unskilled workers in the tourism as well as construction industries.<sup>28</sup> Interestingly, foreigners from EU-15 countries do experience a higher transition rate into unemployment in Austria.

With regard to age, the descriptive evidence has shown that older low-wage workers run a higher risk of returning to unemployment. This result is not confirmed in the multivariate analysis, at least for Germany. In Austria the age-specific coefficients are significant, but the size of the effect is only minor. The age effect is more pronounced for higher-wage workers in both countries. The same applies to the skill level - the effect is a bit more pronounced in the case of better-paid workers.

<sup>&</sup>lt;sup>28</sup> In this respect, the higher risk to exit low-wage jobs into "other" positions (including leaving the Austrian labour market) has to be noted.

As to sector-specific effects, we would expect a reversal of sign when comparing transitions to higher wage and to unemployment. This is the case indeed in many sectors, as for example in the primary sector or in hotels and restaurants, where low-wage workers in both countries have lower upward mobility (column 1) and a higher risk of returning to unemployment, compared to the reference category (manufacturing). However, the construction sector and temp work agencies are exceptions to this rule: Low wage workers have higher transition rates to unemployment, but also to better-paid jobs. This indicates a marked dualism in both sectors: Many workers either move up to better payment or get unemployed again, but relatively few persist in low wage jobs.

The effect of firm size on transitions in both countries is as expected: The smaller the firm, the higher the exit risk to unemployment. This effect is even more pronounced for higher-wage workers. By contrast, firm age plays only a minor role.

As to the role of the previous employment history, we again focus on the influence of recalls. Being a recalled worker increases the transition probability to unemployment by roughly one quarter. This seems to confirm the conclusion drawn above regarding this special kind of low-pay-no-pay cycle for recalled workers. However, the effect is even stronger in the case of better-paid workers, so this seems not to be a peculiarity of low-wage workers.

Taken the above-mentioned characteristics together, the coefficients for low-paid and for high-paid workers mostly have the same sign and are similar in magnitude, suggesting that the employment dynamics of the two groups are comparable.

### The role of unobserved heterogeneity

As already mentioned, the information on the individual employment history is included in the empirical model to take unobserved heterogeneity into account. One may ask whether this is sufficient enough to get unbiased results for the other variables and for the influence of duration dependence (see below). Although it is difficult to rule out this eventuality completely, there is at least the possibility to check for this by running a so-called frailty model, assuming a gamma-distributed unobserved heterogeneity (cf. Blossfeld/Rohwer 2002, chapter 10). We have done this for the estimations presented in Table 12 (Appendix). The results were very similar to the previous estimations, and the estimate for the variance of the mixing gamma distribution that should indicate the presence of unobserved heterogeneity was insignificant in all cases.

### Duration dependence

As previously discussed, in particular for policy implications it is important to estimate the effects of duration dependence. In the piecewise constant exponential model, this information is provided by the baseline hazards. If the coefficients decrease (increase) significantly with spell length, there is negative (positive) duration dependence. The coefficients for the baseline hazards are displayed at the bottom of Tables 12 and 13 (Appendix). As to transitions to higher wage (column 1), we observe that coefficients tend to decrease from the second period (6-12 months) to the last period displayed here (30-36 months); this points to negative duration dependence; however, in the German sample standard errors are too high to reject the hypothesis that there is no true duration dependence and that decreasing transition rates to higher wage employment are mainly due to sorting effects. The comparison of the estimates obtained for transition probabilities into unemployment depending on the wage level (columns 2 and 3) also reveals interesting results. Here there is evidence for negative duration dependence for low wage as well as for higher wage workers in both countries, indicating that the risk of failure decreases with time. This suggests that even low wage workers can accumulate job-related human capital over time protecting them from being dismissed again. The effect is particularly strong after 12 and 24 months, suggesting that each additional year spent in employment reduces the risk of falling back into unemployment considerably.

### 9 Conclusions

Can low-wage jobs for the unemployed provide a bridge to better-paid jobs or at least stable employment integration? We have investigated this question using German and Austrian datasets that provide very accurate information on past labour market experiences as well as the duration of current low wage jobs.

On an aggregate level, we show that low wage persistence exists on a great scale. At the same time, low wage earners face higher risks of getting trapped in a low pay – no pay cycle, since the chances of being unemployed one year later are much higher for people in low wage jobs. However, low-wage jobs still seem to offer better labour market prospects compared to being in unemployment. These results are similar for both countries and are in line with those for other European countries.

The descriptive evidence shows that a high share of low-wage spells started out of unemployment end again in unemployment. This share is considerably higher in Austria than in Germany, pointing at the high labour turnover in this country. This also applies to fluctuations between unemployment and higher-wage employment. The importance of industries with highly seasonal employment patterns as well as the frequent utilisation of temporary lay-offs that appear in the unemployment register may be factors explaining this difference. So the better overall labour market situation in Austria did not favour more durable employment spells, nor higher upward mobility.

The baseline hazard of returning into unemployment is higher for low-wage spells than for higher-wage spells in both countries. Nevertheless, in the medium-term even more higher-wage spells end in unemployment. These findings seem to be contradictory, but can be explained by longer durations of higher-wage spells. In sum, there is no convincing evidence for a distinct *low*-pay-no-pay cycle, since movements between higher pay and no pay also seem to be of great relevance. As to the determinants of upward mobility for low-wage earners, the multivariate duration model confirms the positive influence of being younger and better skilled, as expected. Moreover, sector, firm size and average earnings within the firm allow identifying typical "low-wage" firms offering poor promotion prospects. In this context, the results for temp agency workers are particularly surprising, especially for West Germany, where these workers make up one quarter of all inflows into low-wage jobs.

The coefficients for the individual employment history show that less attachment to employment in the past is associated with lower upward mobility; however, this should not be interpreted as a causal effect. In what concerns duration dependence, we find, at least for Germany, no convincing evidence for "true" duration dependence, so decreasing transition rates are mainly due to sorting effects.

The analysis of the transitions of low-wage and higher-wage workers to unemployment shows that the influence of personal and firm-related characteristics is often similar for both groups. Age, skill level and nationality matter only to a limited degree, whereas firm-related characteristics (sector, firm size) play a greater role. The highly significant coefficients for recalls reveal that there is a special segment of workers frequently changing between employment and unemployment, not limited to low-wage workers, and this kind of "cycle" is presumably based often on an implicit agreement between firm and worker. This is particularly important in Austria, given the high share of recalls among low-and higher-wage workers in this country. As to the influence of duration dependence, we find evidence that decreasing hazard rates to unemployment persist in the multivariate duration model for both groups of workers. This suggests that even low-wage workers can accumulate job-related human capital that favours employment integration over time.

### References

Acemoglu, Daron (2001): Good jobs versus bad jobs, in: Journal of Labor Economics, 19, 1–21.

Arulampalam, W.; Booth, A.L.; Taylor, M.P. (2000): Unemployment persistence, in: Oxford Economic Papers 52, pp. 24–50.

Autor, David; Levy, F.; Murnane, R. (2003): The Skill Content of Recent Technological Change: An Empirical Exploration, in: Quarterly Journal of Economics, 118(4), 1279–1334.

Blossfeld, H.-P.; Rohwer, G. (2002): Techniques of Event History Modeling. New approaches to Causal Analysis. Mahwah (New Jersey), 2<sup>nd</sup> edition.

Boockmann, Bernhard; Steffes, S. (2005): Individual and Plant-level Determinants of Job Durations in Germany, ZEW Discussion Paper No. 05-89, Mannheim.

Cahuc, Pierre; Zylberberg, Andre (2004): Labor Economics, MIT Press.

Cappellari, Lorenzo (2000): Low-wage mobility in the Italian labour market, International Journal of Manpower 21, 264–290.

Cappellari, Lorenzo; Jenkins, Stephen P. (2004): Modelling Low Income Transitions, in: Journal of Applied Econometrics, 19, 593–610.

Cappellari, Lorenzo; Stephen P. (2008): Estimating low pay transition probabilities accounting for endogenous selection mechanisms, in: Applied Statistics 57, part 2, pp. 165–186.

Cappellari, Lorenzo; Dorsett, Richard; Haile, Getinet (2007): State dependence, duration dependence und unobserved heterogeneity in the employment transitions of the over-50s. ISER Working Paper 2007–16. Colchester: University of Essex.

D'Addio, A.; Rosholm, M. (2005): Exits from temporary jobs in Europe: A competing risks analysis, in: Labour Economics 12, pp. 449–468.

Davis, Steven J. and Haltiwanger, John (1999): Gross job flows, in: Ashenfelter, O. & Card, D. (ed.), Handbook of Labor Economics, edition 1, volume 3, chapter 41, pp. 2711–2805, Elsevier.

Eichhorst, Werner; Gartner, Hermann; Krug, Gerhard; Rhein, Thomas; Wiedemann, Eberhard (2005): Niedriglohnbeschäftigung in Deutschland und im internationalen Vergleich. In: Allmendinger, J.; Eichhorst, W.; Walwei, U. (Hrsg.): IAB-Handbuch Arbeitsmarkt. Analysen, Daten, Fakten, (IAB-Bibliothek, 01), Frankfurt am Main u. a.: Campus Verlag, S. 107–142.

Esping-Andersen, Gösta (1999): The Three Worlds of Welfare Capitalism. Cambridge: Polity Press & Princeton: Princeton University Press.

Farber, Henry S. (1999): Mobility and stability: The dynamics of job change in labor markets, Handbook of Labor Economics, in: Ashenfelter, O.; Card, D. (ed.): Handbook of Labor Economics, edition 1, volume 3, chapter 37, pages 2439-2483 Elsevier.

Fitzenberger, Bernd; Osikominu, Aderonke; Völter, Robert (2005): Imputation rules to improve the education variable in the IAB employment subsample. FDZ-Methoden-report 03/2005, Nürnberg.

Gash, V. (2008): Bridge or Trap? Temporary Workers' Transition to Unemployment and to the Standard Employment Contract, in: European Sociological Review 24/5, pp. 651–668.

Gürtzgen, Nicole; Heinze, Anja (2010): Should Low-wage Workers Care about where they Work? Assessing the Impact of Employer Characteristics on Low-wage Mobility. ZEW Discussion Paper No. 10–054, Mannheim.

Heckman, James J. (1981): The incidental parameters problem and the problem of initial conditions in estimating a discrete time - discrete data stochastic process, in Manski, C.F.;McFadden, D. (eds.): Structural Analysis of Discrete Date with Economic Applications, MIT Press, Cambridge.

Heckman, James J. (1991): Identifying the hand of the past: distinguishing state dependence from heterogeneity. American Economic Review 81, pp. 71–79.

Hofer, Helmut and Rudolf Winter-Ebmer (2003), Longitudinal Data from Social Security Records in Austria', Schmollers Jahrbuch: Zeitschrift für Wirtschafts- und Sozialwissenschaften.

Jahn, Elke J. (2008): Reassessing the wage penalty for temps in Germany. IZA discussion paper No. 3663, Bonn.

Jovanovic, Bojan (1979): Job matching and the theory of turnover, in: Journal of Political Economy, 87(5), pp. 972–990.

Layard, R.; Nickell, S; Jackman, R. (1991): Unemployment: Macroeconomic Performance and the Labour Market, Oxford, Oxford University Press.

Mosthaf, A.; Schank, T.; Schnabel, C. (2009): Low-Wage Employment versus Unemployment: Which One Provides Better Prospects for Women? IZA discussion paper No. 4611, Bonn.

Mosthaf, A.; Schnabel, C.; Stephani, J. (2010): Low-wage careers: Are there deadend firms and dead-end jobs?, in: Zeitschrift für ArbeitsmarktForschung Online First.

OECD (1996): Employment Outlook, Chapter 3: Earnings inequality, low-paid employment and earning mobility. Paris.

OECD (2003): Employment Outlook, Chapter 2: The Labour Mobilisation Challenge: Combating Inactivity Traps and Barriers to Moving Up Job Ladders. Paris.

Piore, Michael J.; Doeringer, P. (1971): Internal Labor Markets and Manpower Adjustment. New York: D.C. Heath and Company.

Schank, Thorsten; Schnabel, C.; Stephani, J. (2009): Geringverdiener: Wem und wie gelingt der Aufstieg?, in: Jahrbücher für Nationalökonomie und Statistik 229/5.

Schöberl, M. (2004) Aufbau eines Individualdatenverarbeitungssystems zur Analyse des österreichischen Arbeitsmarktgeschehens, in: Arbeitsplatzreallokation und Arbeitskräftemobilität, WIFO.

Spitz-Oener, Alexandra (2006): Technical Change, Job Tasks and Rising Educational Demands: Looking Outside the Wage Structure, in: Journal of Labor Economics 24(2), 235–270.

Stewart, Mark (2007): The Inter-related Dynamics of Unemployment and Low-Wage Employment, in: Journal of Applied Econometrics, Vol. 22/3, pp. 511–531.

Stewart, Mark B.; Swaffield, Joanna K. (1999): Low Pay Dynamics and Transition Probabilities, Economica 66, 23–42.

Uhlendorff, Arne (2006): From No Pay to Low Pay and Back Again? A Multi-State Model of Low Pay Dynamics. IZA discussion paper No. 2482

Wolff, J. (2004): The duration of new job matches in East and West Germany. Universität München, Volkswirtschaftliche Fakultät. Discussion paper, 2004–10, Munich.

### Appendix

### **Tables and figures**

### Table 1

### Year-to-year transitions of males aged 25-54 between unemployment and full-time employment, pooled data for 1998-2004 (West Germany)

	S	Status in year (t+1)					
	Higher wage	Low wage	Unemployment	Total			
Status in year (t)							
Higher wage	96.6	1.2	2.3	100.0			
Low wage	20.2	67.4	12.4	100.0			
Unemployment	12.9	7.8	79.3	100.0			
Total	84.9	5.7	9.4	100.0			

Total number of observations: 1,023,569. Figures in each cell are percentage shares. *Source:* Own calculations, based on IABS.

### Table 2

### Year-to-year transitions of males aged 25-54 between unemployment and full-time employment, pooled data for 1998-2003 (Austria)

	Higher wage	Higher wage Low wage Unemployment					
Status in year (t)							
Higher wage	95.9	1.2	3.0	100.0			
Low wage	19.6	69.8	10.6	100.0			
Unemployment	26.9	10.6	62.5	100.0			
Total	86.6	6.0	7.4	100.0			

Total number of observations: 6,662,637. Figures in each cell are percentage shares. *Source:* Own calculations, based on WIFO INDI-DV.

### Table 3

### Number of low wage spells per male, started out of unemployment between 1998-2004 (West Germany) and 1998-2003 (Austria)

	West Germany	Austria
1 spell	76.1	46.5
2 spells	16.9	23.5
3 spells	4.5	12.1
4 or more spells	2.5	17.9

Total number of spells: 24,160 (Germany); 160,483 (Austria);

Total number of males: 17,876 (Germany); 74,777 (Austria)

## Table 4Characteristics of low-wage spellsNumbers are percentage shares of total number of spells

	-
West Germany	Austria
	Γ
47.5	41.7
33.9	35.9
18.6	22.5
24.0	34.8
71.1	59.8
1.1	5.5
3.8	0.0
82.2	78.8
3.8	1.4
14.0	19.8
ees) where spell starte	ed
19.7	34.5
10.8	14.8
	16.7
	18.7
	7.7
	6.6
	0.0
	I
5.0	5.4
	9.7
	0.2
	11.3
12.2	15.4
	21.9
9.6	12.2
0.3	1.0
10.8	9.2
4.0	8.0
	3.4
0.5	2.5
0.0	·
15.9	33.1
	33.9 18.6 24.0 71.1 1.1 3.8 82.2 3.8 14.0 ees) where spell starter 19.7 10.8 15.2 27.9 13.7 8.0 4.6 5.0 13.8 0.2 10.5 12.2 8.1 9.6 0.3 10.8 4.0 25.0

Total number of spells: 24,160 (Germany); 160,483 (Austria)

\* Recall = Person in low wage job had been employed by the same firm in the past.

## Table 5Characteristics of higher-wage spellsNumbers are percentage shares of total number of spells

	West Germany	Austria
Age		
25-34	40.6	40.2
35-44	37.0	37.0
45-54	22.4	22.8
Skill level		
low	10.5	23.3
medium	81.9	71.3
high	6.1	5.4
unknown	1.5	0.0
Nationality		
native	90.6	83.3
foreign EU-15	2.4	1.0
foreign non-EU-15	7.1	15.8
Size of firm (no. of employ		
<6	16.5	13.1
6 - 10	13.9	12.8
11 – 25	21.3	20.6
26 – 100	24.9	27.9
101 – 250	9.8	12.3
> 250	11.4	13.3
unknown	2.4	0.0
Sector where spell started		
primary	3.5	1.8
manufacturing	28.1	14.4
Mining, energy supply	0.6	1.1
construction	31.9	43.4
trade	11.7	9.7
Hotels and restaurants	1.9	9.0
Transport, storage and communication	8.1	7.4
Finance and insurance	0.9	0.5
Real estate, renting and business act.	8.4	4.7
personal services etc.	2.2	1.8
Temp work agencies	2.7	2.5
Other or unknown	0.3	4.1
Recall*		
yes	20.7	57.0
no	79.3	43.0

Total number of spells: 52,805 (Germany); 828,480 (Austria)

\* Recall = Person in higher wage job had been employed by the same firm in the past.

## Table 6Exits of low-wage spells (West Germany)Numbers are percentage shares of total number of spells in each row

		Exits			
	Unemployment	Higher Wage	Other	Right censored	Total
All	43.5	18.8	29.6	8.2	100.0
Skill level					
Low	45.5	14.6	31.6	8.3	100.0
Medium	42.7	20.5	29.0	7.8	100.0
High	33.5	28.2	24.4	13.9	100.0
Age					
25-34	41.6	20.3	30.9	7.2	100.0
35-44	44.3	18.6	28.5	8.6	100.0
45-54	47.0	15.0	28.0	10.9	100.0

Source: Own calculations, based on IABS.

## Table 7Exits of low-wage spells (Austria)Numbers are percentage shares of total number of spells in each row

		Exits			
	Unemployment	Higher Wage	Other	Right censored	Total
All	66 <b>6</b>	17.0	00 <b>7</b>	2.0	100.0
All	55.5	17.9	23.7	2.9	100.0
Skill level					
Low	54.2	16.7	26.2	2.9	100.0
Medium	56.9	18.2	22.1	2.8	100.0
High	48.3	23.0	25.0	3.7	100.0
Age					
25-34	51.4	20.8	25.6	2.3	100.0
35-44	56.7	17.0	23.2	3.1	100.0
45-54	61.3	14.2	20.8	3.7	100.0
45-54	61.3	14.2	20.8	3.7	10

Source: Own calculations, based on WIFO INDI-DV.

### Table 8 Mean durations of low-wage spells (in weeks) (West Germany)

	E	Exits			
	Unemployment	Higher Wage			
All	38.3	49.4			
Skill Level					
Low	39.6	54.1			
Medium	37.7	48.5			
High	38.7	37.4			
Age					
25-34	37.3	49.1			
35-44	38.3	49.1			
45-54	40.6	50.8			

Source: Own calculations, based on IABS.

### Table 9 Mean durations of low-wage spells (in weeks) (Austria)

		Exits
	Unemployment	Higher Wage
All	32.7	39.9
Skill Level		
Low	33.2	37.6
Medium	32.3	40.3
High	34.0	47.4
Age		
25-34	32.1	39.6
35-44	32.8	39.6
45-54	33.6	41.4

Source: Own calculations, based on WIFO INDI-DV.

### Table 10 Inflows into higher-wage jobs (above low-wage threshold) out of unemployment and destination state (West Germany)

		Exits	Right	Total	
	Unemployment	Low Wage	Other	censored	TOTAL
All (as percentage of all spells)	50.2%	8.5%	21.9%	19.5%	100.0%
Median duration (in weeks)	57.2	85.1	-	-	-

Total number of spells: 52,805

Source: Own calculations, based on IABS. Mean durations are measured in weeks.

### Table 11 Inflows into higher-wage jobs (above low-wage threshold) out of unemployment and destination state (Austria)

	Exits			Right	Total
	Unemployment	Low Wage	Other	censored	Total
All (as percentage of all spells)	72.1%	2.8%	14.8%	10.3%	100.0%
Median duration (in weeks)	49.0	63.3	-	-	-

Total number of spells: 828,480

Source: Own calculations, based on IABS. Mean durations are measured in weeks.

### Table 12Piecewise constant exponential model, West Germany (continued on next page)

	Low w	Low wage spells	
	Exit: higher wage	Exit: unemployment	Exit: unemployment
Personal characteristics:	(1)	(2)	(3)
Foreign: EU 15	.189 (.095)*	105 (.073)	109 (.061) <sup>‡</sup>
Foreign: Non-EU-15	021 (.056)	034 (040)	021 (.037)
Age 25-34	.366 (.051)**	.003 (.036)	202 (.025)**
Age 35-44	.243 (.054)**	.001 (.037)	084 (.024)**
Medium skill level	.253 (.047)**	041 (.032)	122 (.031)**
Higher skill level	.531 (.137)**	209 (.129)	278 (.054)**
Firm related characteristics:			
Primary sector	377 (.132)**	.378 (.065)**	.387 (.054)**
Mining, energy supply	364 (.580)	.733 (.253)**	.365 (.120)**
construction	.167 (.076)*	.414 (.053)**	.484 (.026)**
trade	034 (.062)	083 (.052)	091 (.033)**
Hotels and restaurants	348 (.110)**	.142 (.062)*	.365 (.069)**
Transport, storage and communication	039 (.067)	207 (.057)**	184 (.040)**
Finance and insurance	.229 (.293)	.310 (.239)	.008 (.104)
Real estate, renting and business activities	.054 (.068)	071 (.055)	003 (.039)
Personal and cultural services	133 (.107)	.054 (.072)	.146 (.064)*
Temporary work agencies	.516 (.060)**	.109 (.049)*	.144 (.061)*
Firm size: 1-5 employees	424 (.128)**	.319 (.121)**	.509 (.060)**
Firm size: 6-10 employees	346 (.130)**	.227 (.122)‡	.463 (.060)**
Firm size: 11-25 employees	323 (.124)**	.247 (.120)*	.366 (.057)**
Firm size: 26-100 employees	180 (.118)	.177 (.117)	.203 (.056)**
Firm size: 101-250 employees	130 (.120)	.132 (.119)	.027 (.060)
Firm size: 251-1000 employees	214 (.128)	.180 (.125)	.005 (.062)
Firm age: < 1 year	.094 (.059)	.061 (.042)	061 (.038)
Firm age: 1-2 years	.088 (.064)	.068 (.047)	.014 (.042)
Average earnings per worker in firm	.017 (.001)**	.009 (.001)**	005 (.001)**
Share of low skilled employees in firm	.294 (.075)**	.117 (.054)**	.078 (.050)

### Table 12 – continued

	Low wage spells		Higher-wage spells
	Exit: higher wage	Exit: unemployment	Exit: unemployment
Distance of individual wage from low wage threshold:	053 (.003)**	.013 (.002)**	.001 (.001)
Macro trend indicators:			
National unemployment rate in year of spell start	.145 (.025)**	081 (.020)**	208 (.013)**
National employment growth in year of spell start (as percentage change to previous year)	16.22 (1.32)**	-6.72 (1.00)**	-10.86 (.718)**
Controls for individual employment history before spell start:			
More than two unemployment spells within last three years (dummy)I	046 (.044)	.205 (.031)**	.463 (.024)**
No. of jobs within last 3 years: less than 2	150 (.061)*	160 (.046)**	264 (.033)**
No. of jobs within last 3 years: 2	138 (.059)*	161 (.045)**	176 (.032)**
No. of jobs within last 3 years: 3	084 (.063)	074 (.046)	039 (.031)
Cumulated duration of employment in year preceding spell start	019 (.007)**	001 (.006)	017 (.004)**
Cumulated duration of unemployment in year before last year preceding spell start	001 (.001)	.005 (.001)**	.008 (.001)**
No wage earnings in year preceding spell start (dummy)	.102 (.063)	062 (.045)	114 (.037)**
Total wage earnings in year preceding spell start	.000 (.000)**	000 (.000)	.000 (.000)
Recall (dummy)	406 (.067)**	.250 (.040)**	.281 (.024)**
Baseline hazards:			
0 - < 6 months	-7.660 (.297)**	-4.802 (.243)**	-3.276 (.152)**
6 - < 12 months	-7.330 (.297)**	-4.834 (.244)**	-2.744 (.153)**
12 - < 18 months	-7.845 (.300)**	-5.499 (.247)**	-3.880 (.155)**
18 - < 24 months	-7.758 (.301)**	-5.549 (.249)**	-3.556 (.155)**
24 - < 30 months	-8.038 (.306)**	-5.969 (.255)**	-4.333 (.160)**
30 - < 36 months	-8.096 (.310)**	-6.013 (.259)**	-4.104 (.159)**
No. of spells / No. of exits	15,374 / 3,347	15,374 / 5,923	30,282 / 11,945
Log likelihood	-9,277	-15,155	-31,525

Notes: Reference categories: German citizenship; age group 45-54; low skilled; manufacturing sector; firms with more than 1000 employees; firm age > 2 years; more than three jobs within last 3 years. For further explanations, see main text. Significance levels: <sup>‡</sup>: 10%, \*: 5%, \*\* 1%. Standard errors in parentheses

## Table 13Piecewise constant exponential model, Austria (continued on next page)

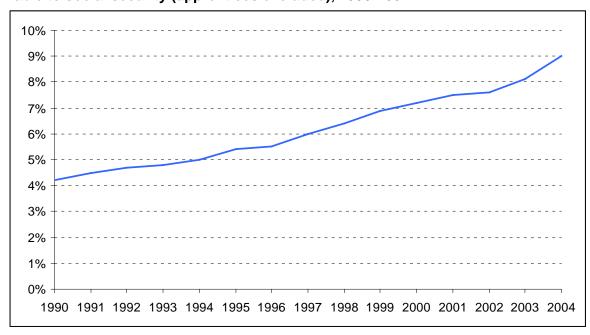
	Low wa	age spells	Higher-wage spells
	Exit: higher wage	Exit: unemployment	Exit: unemployment
Personal characteristics:	(1)	(2)	(3)
Foreign: EU 15	.082 (.068)	.158 (.045)**	.120 (.024)**
Foreign: Non-EU-15	.126 (.023)**	101 (.016)**	058 (.008)**
Age 25-34	.434 (.023)**	056 (.014)**	176 (.006)**
Age 35-44	.229 (.024)**	025 (.015) <sup>‡</sup>	071 (.006)**
Medium skill level	.074 (.021)**	001 (.014)	.007 (.007)
Higher skill level	.192 (.033)**	123 (.026)**	211 (.012)**
Firm related characteristics:			
Primary sector	208 (.064)**	.436 (.030)**	.364 (.019)**
Mining, energy supply	.169 (.154)	.144 (.121)	.201 (.023)**
construction	.213 (.034)**	.408 (.024)**	.540 (.007)**
trade	014 (.027)	080 (.022)**	030 (.010)**
Hotels and restaurants	231 (.033)**	.216 (.022)**	.767 (.012)**
Transport, storage and communication	.189 (.031)**	.017 (.024)**	.059 (.011)**
Finance and insurance	.259 (.051)**	089 (.061)	325 (.036)**
Real estate, renting and business activities	.183 (.032)**	.102 (.025)**	.095 (.012)**
Personal and cultural services	058 (.038)	.316 (.025)**	.165 (.018)**
Temporary work agencies	.754 (.046)**	.717 (.036)**	.559 (.016)**
Firm size: 1-5 employees	257 (.032)**	.309 (.024)**	.524 (.010)**
Firm size: 6-10 employees	234 (.033)**	.214 (.025)**	.454 (.009)**
Firm size: 11-25 employees	141 (.030)**	.126 (.024)**	.377 (.008)**
Firm size: 26-100 employees	029 (.027)	.061 (.023)**	.267 (.008)**
Firm size: 101-250 employees	.051 (.031)	017 (.028)	.131 (.009)**
Firm age: < 1 year	.062 (.026)**	011 (.017)	.061 (.009)**
Firm age: 1-2 years	.082 (.031)**	.030 (.020)	.011 (.011)
Median earnings per worker in firm	.015 (.001)**	.005 (.001)**	004 (.000)**
Share of low skilled employees in firm	065(.051)	.083 (.029)**	.393 (.018)**

### Table 13 – continued

	Low wage spells		Higher-wage spells
	Exit: higher wage	Exit: unemployment	Exit: unemployment
Distance of individual wage from low wage threshold:	054 (.000)**	006 (.001)**	.000 (.000) ‡
Macro trend indicators:			
National unemployment rate in year of spell start	038 (.018)*	.161 (.012)**	.081 (.005)**
National employment growth in year of spell start (as percentage change to previous year)	.165 (.028)**	033 (.019)	012 (.008)
Controls for individual employment history before spell start:			
More than two unemployment spells within last three years (dummy)I	027 (.223)	.334 (.014)**	.371 (.006)**
No. of jobs within last 3 years: less than 2	175 (.043)**	246 (.029)**	321 (.021)**
No. of jobs within last 3 years: 2	197 (.021)**	333 (.016)**	442 (.007)**
No. of jobs within last 3 years: 3	060 (.021)**	199 (.015)**	241 (.007)**
Cumulated duration of employment in year preceding spell start	005 (.003)‡	007 (.002)**	012 (.001)**
Cumulated duration of unemployment in year before last year preceding spell start	004 (.001)**	.009 (.000)**	.012 (.000)**
No wage earnings in year preceding spell start (dummy)	.181 (.035)**	106 (.023)**	231 (.015)**
Total wage earnings in year preceding spell start	.000 (.000)**	000 (.000)**	000 (.000)**
Recall (dummy)	397 (.023)**	.269 (.014)**	.473 (.006)**
Baseline hazards:			
0 - < 6 months	-5.730 (.134)**	-5.956 (.095)**	-6.135 (.042)**
6 - < 12 months	-5.602 (.135)**	-5.533 (.095)**	-4.816 (.042)**
12 - < 18 months	-6.133 (.136)**	-6.586 (.097)**	-6.541 (.043)**
18 - < 24 months	-6.021 (.137)**	-6.720 (.099)**	-5.887 (.042)**
24 - < 30 months	-6.424 (.140)**	-7.055 (.102)**	-6.844 (.044)**
30 - < 36 months	-6.379 (.141)**	-7.087 (.103)**	-6.287 (.043)**
No. of spells / No. of exits	74,026 / 16,404	74,026 / 34017	331,318 / 187,882
Log likelihood	-46,537	-76,011	-364,023

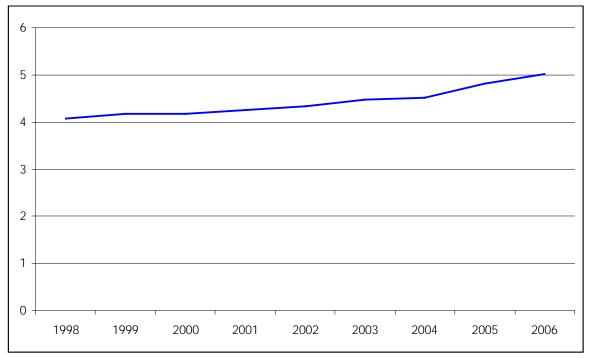
Notes: Reference categories: German citizenship; age group 45-54; low skilled; manufacturing sector; firms with more than 1000 employees; firm age > 2 years; more than three jobs within last 3 years. For further explanations, see main text. Significance levels: <sup>‡</sup>: 10%, \*: 5%, \*\* 1%. Standard errors in parentheses

### Figure 1 Incidence of low-wage work for West German males aged 25-54 in full-time jobs liable to social security (apprentices excluded), 1990-2004



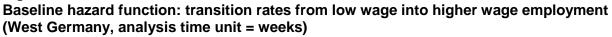
Source: Own calculations, based on IABS. The low-wage threshold is calculated as two thirds of the median wage of all full-time employees liable to social security (men and women) aged 18-60 and working in West Germany.

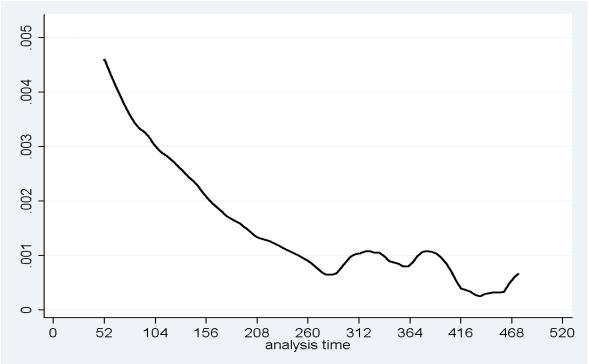
### Figure 2 Incidence of low-wage work for Austrian males aged 25-54 in full-time jobs liable to social security, 1998-2006



Source: Own calculations, based on WIFO-INDI-DV. The low-wage threshold is calculated as two thirds of the median wage of all full-time employees liable to social security (men and women) aged 18-60 and working in Austria.

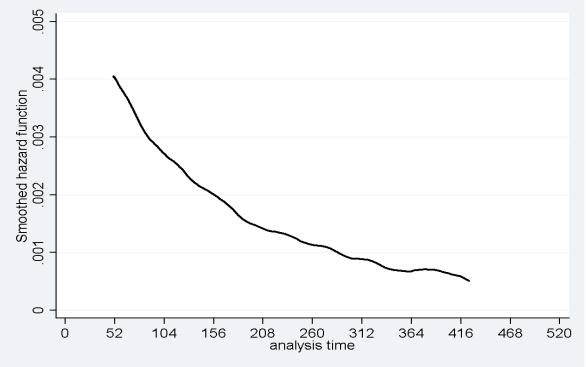
### Figure 3





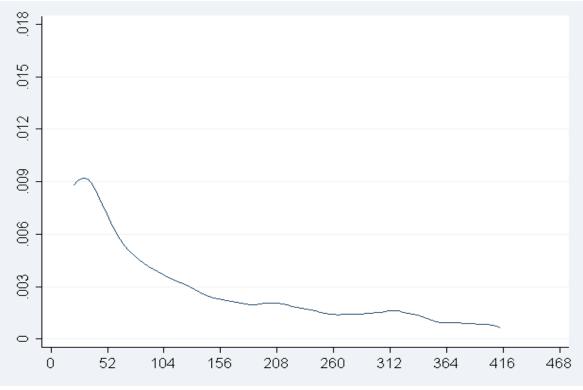
Source: Own calculations, based on IABS.





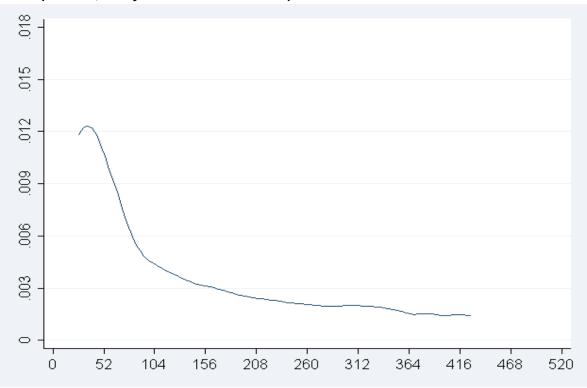
Source: Own calculations, based on WIFO INDI-DV.

### Figure 5 Baseline hazard function: transition rates from low wage employment into unemployment (West Germany, analysis time unit = weeks)



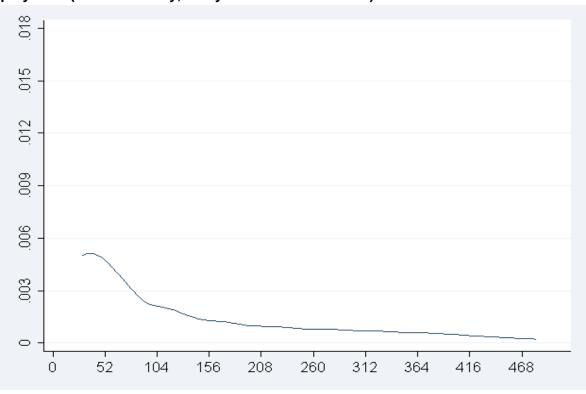
Source: Own calculations, based on IABS.

### Figure 6 Baseline hazard function: transition rates from low wage employment into unemployment (Austria, analysis time unit = weeks)



Source: Own calculations, based on WIFO INDI-DV.

### Figure 7 Baseline hazard function: transition rates from higher wage employment into unemployment (West Germany, analysis time unit = weeks)



Source: Own calculations, based on IABS.

### Figure 8 Baseline hazard function: transition rates from higher wage employment into unemployment (Austria, analysis time unit = weeks)



Source: Own calculations, based on WIFO INDI-DV.

### **Recently published**

	ay published		
No.	Author(s)	Title	Date
<u>6/2010</u>	Drechsler, J.	Multiple imputation of missing values in the wave 2007 of the IAB establishment panel	2/10
<u>7/2010</u>	Dauth, W.	Agglomeration and regional employment growth	2/10
<u>8/2010</u>	Lietzmann, T.	Zur Dauer der Bedürftigkeit von Müttern: Dauer des Leistungsbezugs im SGB II und Ausstiegs- chancen	3/10
<u>9/2010</u>	Jahn, E.J. Rosholm, M	Looking beyond the bridge: How temporary agency employment affects labor market out- comes	6/10
<u>10/2010</u>	Danzer, A.M. Yaman, F.	Ethnic concentration and language fluency of immigrants: quasi-experimental evidence from the guest-worker placement in Germany	6/10
<u>11/2010</u>	Yankova, K.	Der Selektionsprozess in Maßnahmen der aktiven Arbeitsmarktpolitik: Eine explorative Unter- suchung für die deutsche Arbeitsvermittlung	7/10
<u>12/2010</u>	Stephan, G.	Wages, employment and tenure of temporarily subsidized workers: Does the industry matter?	7/10
<u>13/2010</u>	Klinger, S. Rothe, T.	The impact of labour market reforms and eco- nomic performance on the matching of short- term and long-term unemployed	7/10
<u>14/2010</u>	Stegmaier, J.	Effects of workplace representation on firm- provided further training in Germany	8/10
<u>15/2010</u>	Dauth, W.	The mysteries of the trade: Employment effects of urban interindustry spillovers	8/10
<u>16/2010</u>	Stüber, H. Beissinger, T.	Does downward nominal wage rigidity dampen wage increases?	8/10
<u>17/2010</u>	Schneider, J. Beblo, M.	Health an work – Indicators and determinnats: A revised literature and data review for Germany	9/10
<u>18/2010</u>	Konle-Seidl, R.	Make further vocational training pay: Possibilities and limits of promoting transitions by Public Employment Services (PES)	10/10
<u>19/2010</u>	Heineck, G. Wölfel, O.	Parental risk attitudes and children's secondary school track choice	10/10
<u>20/2010</u>	Dürnberger, A. Drasch , K. Matthes, B.	Kontextgestützte Abfrage in Retrospektiverhe- bungen: Ein kognitiver Pretest zu Erinnerungs- prozessen bei Weiterbildungsereignissen	10/10
<u>21/2010</u>	Hohmeyer, K. Wolff, J.	Direct job creation in Germany revisited: Is it effective for welfare recipients and does it matter whether participants receive a wage?	10/10
<u>22/2010</u>	Schlitte, Friso	Local human capital, segregation by skill, and skill-specific employment growth	11/10

As per: 20.01.2011

For a full list, consult the IAB website <u>http://www.iab.de/de/publikationen/discussionpaper.aspx</u>

### Imprint

IAB-Discussion Paper 1/2011

### Editorial address

Institute for Employment Research of the Federal Employment Agency Regensburger Str. 104 D-90478 Nuremberg

Editorial staff Regina Stoll, Jutta Palm-Nowak

### **Technical completion** Jutta Sebald

### All rights reserved

Reproduction and distribution in any form, also in parts, requires the permission of IAB Nuremberg

### Website

http://www.iab.de

### Download of this Discussion Paper

http://doku.iab.de/discussionpapers/2011/dp0111.pdf

### For further inquiries contact the author:

Thomas Rhein Phone +49.911.179 3008 E-mail thomas.rhein@iab.de